

27 February 2017

Mark Hanna fyi-request-5285-fb3c82ea@requests.fyi.org.nz

Dear Mr Hanna

Official Information Act request

Thank you for your request of 27January 2017, asking for the following information under the Official Information Act 1982 (the Act):

"A former employee of ACC I have spoken with recalls seeing an ACC document regarding an evaluation of acupuncture for the rehabilitation of injury, which contained purchasing advice for acupuncture treatments. I would like a copy of this document, but I have been unable to find it on the ACC website.

The document would have been published prior to 2011, and may have since been superceded by a more recent document. I believe it is likely to be a Considered Judgement Form".

Our Response

We have not been able to identify any 'Considered Judgement Form' published prior to 2011 (or subsequently) that aligns with your request. Your request is declined in accordance with section 18(e) of the Act as the document alleged to contain the information does not exist.

However, we have identified a document, that closely relates to your request, titled "*The efficacy of acupuncture in the management of musculoskeletal pain*" which is a 'Pragmatic Evidence Based Review' document – a copy is attached for your information (the names of the reviewers have been withheld under section 9(2)(a) of the Act as there is a need to protect the privacy of natural persons).

These types of reviews can be developed into a 'Considered Judgement Form' to provide purchasing advice, but that has not happened with this Review.

If you have any questions or concerns about the information provided, ACC will be happy to work with you to resolve these. Please address any concerns by emailing GovernmentServices@acc.co.nz or in writing to Government Services, PO Box 242, Wellington 6140.

You have the right to make a complaint to the Office of the Ombudsman. You can call them on 0800 802 602, 9am to 5pm weekdays, or write to: The Office of the Ombudsman, PO Box 10 152, WELLINGTON 6143.

Yours sincerely

Government Services



Pragmatic Evidence Based Review

The efficacy of acupuncture in the management of musculoskeletal pain

Reviewer	
Date Report Completed	August 2011

Important Note:

- This report is not intended to replace clinical judgement, or be used as a clinical protocol.
- A robust evidence-based review of clinical guidelines, systematic reviews and high quality primary evidence relevant to the focus of this report was carried out. This does not however claim to be exhaustive.
- The document has been prepared by the staff of the research team, ACC. The content does not necessarily represent the official view of ACC or represent ACC policy.
- This report is based upon information supplied up to 31st July 2011

Purpose

The purpose of the report is to;

- Briefly describe traditional Chinese medicine (TCM) acupuncture and western medical acupuncture
- Report the efficacy of acupuncture for the treatment of injury-related spine, shoulder, knee & ankle conditions
- Report the comparative efficacy of acupuncture when considering alternative conservative treatment interventions for the spine, shoulder, knee & ankle
- Report any adverse reactions cited in the literature.

Scope

This report will be restricted to acupuncture involving various modes of needling (including electroacupuncture) for musculoskeletal pain from knee, spine, shoulder and ankle injuries. Treatment modalities of TCM like cupping, scraping, Chinese massage, and herbalism will not be addressed.

No distinction will be made between traditional Chinese medical acupuncture and western medical acupuncture

Summary Message

The evidence for the effectiveness of acupuncture is most convincing for the treatment of chronic neck and shoulder pain. In terms of other injuries, the evidence is either inconclusive or insufficient. The state of the evidence on the effectiveness of acupuncture is not dissimilar to other physical therapies such as physiotherapy, chiropractic and osteopathy.

Key findings

General

- There is insufficient evidence to make a recommendation for the use of acupuncture in the management of <u>acute</u> neck, back or shoulder pain
- There is emerging evidence that acupuncture may enhance/facilitate other conventional therapies (including physiotherapy & exercise-based therapies)
- There is a paucity of research for the optimal dosage of acupuncture treatment for treating shoulder, knee, neck and lower back pain
- Studies comparing effective conservative treatments (including simple analgesics, physical therapy, exercise, heat & cold therapy) for (sub) acute and chronic nonspecific low back pain (LBP) have been largely inconclusive

Lower back

- The evidence for the use of acupuncture in (sub)acute LBP is inconclusive
- There is limited evidence to support the use of acupuncture for pain relief in chronic LBP in the short term (up to 3 months)
- The evidence is inconclusive for the use of acupuncture for long term (beyond 3 months) pain relief in chronic LBP
- There is no evidence to recommend the use of acupuncture for lumbar disc herniation related radiculopathy (LDHR)

Neck

- There is good evidence that acupuncture is effective for short term pain relief in the treatment of chronic neck pain
- There is moderate evidence that real acupuncture is more effective than sham acupuncture for the treatment of chronic neck pain
- There is limited evidence that acupuncture has a long term effect on chronic neck pain

Shoulder

- There is good evidence from one pragmatic trial that acupuncture improves pain and mobility in chronic shoulder pain
- There is limited evidence for the efficacy of acupuncture for frozen shoulder
- There is contradictory evidence for the efficacy of acupuncture for subacromial impingement syndrome

Knee

• There is no evidence to recommend the use of acupuncture for injury-related knee pain

Ankle

• There is no evidence to recommend the use of acupuncture for ankle pain

Background

Acupuncture has roots in ancient Chinese philosophy. Traditional Chinese Medicine (TCM) acupuncture is based on a number of philosophical concepts, one of which is that any manifestation of pain/dysfunction is a sign of imbalance of energy flow within the body. It is in this context that the TCM acupuncturist uses a holistic treatment approach. TCM acupuncture involves inserting needles into traditional meridian points with the intention on influencing energy flow within that meridian¹. Acupuncture has been adopted into western medicine and treatments; many physicians currently practicing acupuncture reject such prescientific notions described above, using unnamed tender or trigger points to stimulate nerves or muscles¹. Further to this acupuncture is also now regularly practiced globally by a specialist sub-group of physiotherapists and some other health professionals. New Zealand physiotherapists have been practicing acupuncture since 1972².

As a technique acupuncture includes the invasive or non-invasive stimulation of specific anatomical locations by means of needles or other thermal, electrical, light, mechanical or manual methods³. Acupuncture is most commonly used to treat chronic pain^{4,5} and is currently used for a variety of conditions, including; spinal cord injury⁶, visceral dysfunction The other two studies compared 'traditional acupuncture' with suprascapular nerve block and acupuncture 'according to Jing Luo' respectively^{*6}, headaches⁴, addictions⁶ emesis developing after surgery or chemotherapy in adults The other two studies compared 'traditional acupuncture' with suprascapular nerve block and acupuncture 'according to Jing Luo' respectively[†], nausea associated with pregnancy⁶ and dental pain⁷; all of which fall outside the scope of this report. Acupuncture is also used to treat a number of musculoskeletal conditions, including shoulder⁶, wrist, and lower back pain^{4,6,7} The other two studies compared 'traditional acupuncture' with suprascapular nerve block and acupuncture 'according to Jing Luo' respectively[‡], knee pain^{4,6,7} neck pain, tennis/golfers elbow and ankle pain⁶.

Modern acupuncture includes manual stimulation of needles that are inserted into the skin. Various adjuncts are often used including: electrical acupuncture (electrical stimulator connected to acupuncture needle), injection acupuncture (herbal extracts injected into acupuncture points), heat lamps, and moxibustion with acupuncture (the moxa herb, Artemesia vulgaris, is burned at the end of a needle). Dry needling is a technique used to treat myofascial pain in any part of the body⁸, by definition trigger point dry needling (TDN) and Intramuscular manual therapy (IMT) are acupuncture techniques³. Dry needling involves the insertion of a needle at specific trigger points, the needle being a solid acupuncture needle.

1. Methodology

Comprehensive literature searching was carried out focused on the efficacy of acupuncture for spine, knee, shoulder and ankle pain. The databases accessed for the search were, Medline®, CINAHL, EMBASE, AMED, PsychINFO, PubMed and Medline-in-process and Google. These databases will capture most, if not all, of the more robust clinical studies that may have been reported in the TCM-specific databases. In addition, the databases used here are used routinely in evidence-based research for complementary and alternative medicines. Of note, the TCM-specific databases contain many case series studies and other study designs that would be excluded from this report.

^{*} see Green 200537. Green S, et al. Acupuncture for shoulder pain. *Cochrane Database Syst Rev* 2005(2):CD005319. for more details

[†] see Green 200537. Green S, et al. Acupuncture for shoulder pain. *Cochrane Database Syst Rev* 2005(2):CD005319. for more details

[‡] see Green 200537. Green S, et al. Acupuncture for shoulder pain. *Cochrane Database Syst Rev* 2005(2):CD005319. for more details

The search was run on the 31st July 2011 for the period 2000 to present. Manual searching of reference lists was also carried out. A pragmatic approach was taken initially searching for randomised controlled trials (RCTs), systematic reviews and meta-analyses, as the highest levels of evidence. RCT's are also the trial design of choice when investigating treatment efficacy.

The literature was critically appraised using SIGN⁹ (see below) grading system for systematic reviews and RCTs.

SIGN – LEVELS OF EVIDENCE

- 1++ High quality meta-analyses, systematic reviews of RCTs, or RCTs with a very low risk of bias
- 1+ Well-conducted meta-analyses, systematic reviews, or RCTs with a low risk of bias
- 1- Meta-analyses, systematic reviews, or RCTs with a high risk of bias
- 2++ High quality systematic reviews of case control or cohort or studies High quality case control or cohort studies with a very low risk of confounding or bias and a high probability that the relationship is causal
- 2+ Well-conducted case control or cohort studies with a low risk of confounding or bias and a moderate probability that the relationship is causal
- 2- Case control or cohort studies with a high risk of confounding or bias and a significant risk that the relationship is not causal
- 3 Non-analytic studies, e.g. case reports, case series
- 4 Expert opinion

3. Review of the Literature

Neck pain and lower back pain (LBP) are two conditions that can be problematic to treat. Studies examining effective conservative treatments for (sub)acute and chronic non-specific low back pain have been largely inconclusive. This is also true of neck and thoracic spine pain.

A lot of the literature focuses on chronic spinal pain; there are no high quality trials for the treatment of acute spinal pain.

There is limited evidence to suggest that acupuncture is not an appropriate treatment for any spinal condition with suspected neurological involvement^{10 11}.

3.1 Lower Back Pain

Chronic spinal pain presents a diagnostic and treatment challenge ,reaching a specific diagnosis is often difficult. Effective conservative treatments for (sub)acute and chronic non-specific LBP have been largely inconclusive¹². Differing patient populations and methodologies make direct comparison of studies problematic often resulting in inconclusive findings.

Studies comparing spinal manipulation, medication, and acupuncture for chronic spinal pain revealed that spinal manipulation produced the greatest benefit both in the short¹³ and long term ¹²; within these studies acupuncture produced 'consistent' improvement in outcomes although this did not reach statistical significance. Outcome measures addressed both pain and function (Oswestrey scale, Visual Analogue Scale (VAS), lumbar flexion in sitting and standing); overall recovery was 27% of the patients receiving spinal manipulation, 9.4% of those receiving acupuncture and only 5% of those receiving medication. It is noteworthy

here that spinal manipulation is not appropriate for all LBP patients and a range of conservative treatment options must always be considered. In this study it was not possible to blind the patient and the therapist to the treatment allocation due to the 'hands on' nature of manipulation and acupuncture, therefore the placebo effect cannot be discounted.

In a study¹⁴ comparing 3 different acupuncture approaches (individualised, standardised & sham) to standard care (inclusive of medications, primary care and physical therapy, nonstudy related), all groups treated with acupuncture demonstrated greater improvement in dysfunction than standard care¹⁴. The acupuncture groups included in this study all used different needle locations and depths, which suggests that this is unimportant in eliciting a therapeutic effect and may in-fact represent a placebo or non-specific effect. This was the only study reporting on function; the literature more frequently reports pain relieving effects.

Itoh et al¹⁵ reported that a study group receiving trigger point acupuncture recorded significantly less pain (VAS) than a sham control group. This finding remained true when the groups were crossed over following a 3 week washout period. As acknowledged by the authors, the 3 week washout may have been insufficient and therefore a carry over treatment effect could not be discounted. This study does however support the notion that both sham and real acupuncture exert positive therapeutic effects on chronic LBP and that real acupuncture is more effective than sham.

A systematic review of acupuncture for chronic LBP¹⁶ returned only 5 RCT's. A metaanalysis was not performed due to the wide disparities in design, groups, needling points, control groups and how & when pain relief outcomes were measured in these studies. The trials were examined individually, and did not provide definitive evidence to support or refute acupuncture as an effective treatment for chronic LBP. Closer examination of the articles included in the review reveals that the results of the RCT's show a trend towards study groups receiving some form of acupuncture intervention show improvement/positive treatment effects. However in agreement with the review author there are some methodological issues within the studies that prevent the drawing of definitive conclusions. A systematic review⁸ concluded that in chronic LBP acupuncture is more effective than no treatment or sham treatment at up to 3 month follow up. It was also reported that acupuncture as an adjunct to conventional therapies is more effective than conventional therapies alone. Dry needling is also considered in this review and reported as a useful adjunct to other therapies for chronic LBP.

A larger systematic review ¹ inclusive of both acute and chronic LBP focused on the primary outcome of short term pain relief reports that acupuncture is described as statistically significantly and clinically important and is more effective than sham acupuncture and concludes that acupuncture effectively relieves chronic LBP. It is noteworthy that of the 33 RCTs included in the review only 22 could be included in the meta-analysis due to the heterogeneity across the study samples and methodologies in the remaining 11 RCTs, 4 of which were related to chronic LBP. The quality of the studies included in the meta-analysis is variable, as such the findings from this review should only be considered as somewhat preliminary. Future publication of larger trials would have an impact on the evidence overall.

A more recent systematic review¹⁷ inclusive of 6 RCTs not published when previous reviews¹ ⁸ were carried out reported that there is moderate evidence that acupuncture is more effective than no treatment and strong evidence of no significant difference between acupuncture and sham acupuncture for short term pain relief for chronic LBP.

Considering 3 systematic reviews^{1 8 17} of reasonable quality the evidence shows a trend towards acupuncture being more effective than no treatment, however the evidence remains limited. There are inconsistent findings for acupuncture versus sham acupuncture. There is consistent evidence that acupuncture is a useful adjunct to other conservative treatments

(physiotherapy, exercise based therapy, education, osteopathy). It remains unclear whether acupuncture is more effective than other aforementioned conservative treatments and this requires further investigation.

Six¹²⁻¹⁴ ¹⁸⁻²² RCT's of reasonable quality consistently reported that acupuncture has 'minimal' or 'some' positive effect on chronic LBP. Due to the differences in study population and methodologies it is difficult to compare these studies, therefore the evidence to support acupuncture for chronic LBP is limited.

There were only 2 studies which included (sub)acute LBP; 1 RCT²² and 1 systematic review⁸. The RCT included a sham group and an acupuncture treatment group, the treatment group reported statistically significant improvement in pain at 3 months post treatment and reported taking less pain control medication. However this study is underpowered and alone offers little towards a definitive conclusion around the efficacy of acupuncture for (sub)acute LBP. The systematic review⁸ reports that there is insufficient evidence to support the efficacy of acupuncture or dry needling in acute LBP. Based on this evidence it is not possible to draw definitive conclusions about the effect of acupuncture for treating (sub)acute LBP.

When considering back pain associated with lumbar disc herniation radiculopathy (LDHR) there is no evidence for the use of acupuncture¹⁰. As such acupuncture is not recommended as a treatment for this pathology.

Lower back		
Author/Study	Level of evidence	Findings/Adverse effects
1a. Lynton et al (2003) Chronic Spinal Pain: A Randomized Clinical Trial Comparing Medication, Acupuncture and Spinal Manipulation	1+	Acupuncture minimally effective Manipulation gives greater pain relief in short term Adverse effects – none reported for acupuncture
1b. Muller et al (2005) Long- term follow-up of a randomized clinical trial assessing the efficacy of medication, acupuncture, and spinal manipulation for chronic mechanical spinal pain syndromes	1+	Acupuncture minimally effective Manipulation gives greater pain relief in long term Adverse effects - none reported
 2a. Cherkin et al (2008) Efficacy of acupuncture for chronic low back pain: protocol for a randomized controlled trial 2b. Cherkin et al (2009) A Randomised Trial Comparing Acupuncture and Usual Care 	1-	Acupuncture produced short & long term improvement in function but not symptoms Acupuncture more effective than 'usual care' Site & depth of penetration appear unimportant in eliciting therapeutic benefit.

Lower back		
for Chronic Low Back Pain		May represent placebo or non-specific effects Adverse effects – none reported
3. Itoh et al (2006) Effects of trigger point acupuncture on chronic low back pain in elderly patients a sham- controlled randomised trial	1+	Trigger point acupuncture effective for short term relief of low back pain in elderly patients Trigger point acupuncture more effective than sham Adverse effects – none reported
4. Itoh et al (2004) Trigger point acupuncture treatment of chronic low back pain in elderly patients a blinded randomized control trial	1+	Deep needling to trigger points more effective in the treatment of low back pain in elderly patients than standard acupuncture or superficial needling to trigger points Adverse effects – None reported
5. Kennedy et al (2008) Acupuncture for acute non- specific low back pain: a pilot randomised non-penetrating sham controlled trial	1-	Acupuncture more effective than sham treatment for pain relief Adverse effects – none reported
6. Brinkhaus et al 2006 Acupuncture in patients with chronic low back pain: a randomized controlled trial	1+	Acupuncture is more effective in improving pain than minimal [§] acupuncture and no acupuncture treatment in patients with chronic low back pain Duration of treatment effects is unclear Adverse effects – none reported
7. Hahne et al (2010) Conservative management of lumbar disc herniation with associated radiculopathy: A systematic review	1++	Search returned no studies including acupuncture

[§] minimal acupuncture is where the needle is inserted into the skin at a lesser depth than 'normal' acupuncture

Lower back		
8. Henderson (2002) Acupuncture: evidence for its use in chronic low back pain	1+/2++	Inconclusive Adverse effects – none reported
9. Furlan et al (2005) Acupuncture and Dry- Needling for Low Back Pain: An Updated Systematic Review Within the Framework of the Cochrane Collaboration	1++	Insufficient evidence to support efficacy of acupuncture or dry needling in acute LBP Adverse effects – 13/245 patients (5%) experienced minor complications
10. Manheimer et al (2005) Meta-Analysis: Acupuncture for Low Back Pain	1+	Evidence inconclusive for acute LBP Acupuncture significantly more effective than sham acupuncture for short term pain relief in chronic LBP No evidence to that acupuncture is more effective than other conservative treatments No adverse effects reported
11. Yuan et al (2008) Effectiveness of Acupuncture for Low Back Pain. A Systematic Review	1++	Moderate evidence that acupuncture is more effective than no treatment Strong evidence that there is no significant difference between acupuncture and sham acupuncture for short term pain relief Strong evidence that acupuncture is a useful adjunct to other convservative treatment in the management of non-specific LBP

3.2 Neck

Historically conservative interventions for neck pain include: muscle relaxants, steroid injections, manual therapy, physical therapy, behavioural therapy, traction, cervical collar, electromagnetic therapy and proprioceptive exercises²³. Evaluation of RCT's²⁴ shows there is currently little clear evidence to demonstrate one conservative modality to be most effective. More high quality studies are needed in this area.

Short term reduction of pain has been considered the primary outcome of treatment²³. Positive results are reported for short term pain reduction²³; however the effectiveness of acupuncture for treating disability and long term pain in the neck remains unproven.

A systematic review²⁵ conducting a single meta-analysis comparing acupuncture with sham acupuncture (2 studies), active treatment (4 studies), inactive treatment (8 studies) and wait list control (1 study) concluded that there is moderate evidence to support that acupuncture is more effective in providing both immediate and short term relief from neck pain than sham acupuncture and inactive treatments.

A further systematic review²³ including quantitative meta-analysis of 14 RCT's confirmed the short-term effectiveness and efficacy of acupuncture in the treatment of neck pain. The control groups included in this meta-analysis were sham acupuncture, physical therapy, massage, waiting list, anti-inflammatory medication and routine care. Eleven out of the fourteen studies highlighted that real acupuncture is significantly more effective in relieving pain than 'control' groups inclusive of sham, inactive treatment, massage and anti inflammatory medication. Conversely five of the fourteen studies found that there was no difference between acupuncture and control groups inclusive of sham acupuncture and physical therapy. In these studies both acupuncture and 'control' showed positive therapeutic effects. There is contradictory evidence when considering sham laser acupuncture; 2 high quality RCT's delivered conflicting outcomes.

Systematic reviews^{23 25} report inconclusive findings around the long term effects of acupuncture on neck pain. However closer examination of the evidence reveals a positive trend towards acupuncture having a long term effect^{11 26 27}. The strongest evidence of long term effects comes from He et al²⁶. Interestingly within this study the dosage of treatment was quite intense; 10 sessions over a period of 3-4 weeks, which may contribute to the long term effects seen in this study. There was no detail of the length of each treatment session.

As previously noted, there is a lack of evidence specifically investigating optimal dosage for acupuncture treatment. This may influence the magnitude and duration of treatment effect. Where the literature does report dosage, frequency of sessions ranges from 1 to 14 sessions over a treatment period of 3-12 weeks.

Neck		
Author/Study	Level of evidence	Findings/Adverse effects
1. Itoh et al (2007) Randomised trial of trigger point acupuncture compared with other acupuncture for treatment of chronic neck pain	1+	Trigger Point acupuncture more effective for pain relief & improved Qualify Of Life compared to non-trigger point or sham acupuncture Trigger point acupuncture may be more effective on chronic neck pain in aged patients than standard acupuncture therapy Adverse effects – none reported
2. White et al (2004) Acupuncture versus placebo for the treatment of chronic mechanical neck pain: a	1-	Acupuncture was more effective than mock treatment for pain relief at short term follow up

and a start of the second		
randomized, controlled trial		Mock treatment demonstrates some therapeutic effect
		The beneficial effects of acupuncture for pain may be due to both nonspecific and specific effects
		Adverse effects – none reported
3. Zhu et al (2002) A controlled trial on acupuncture for chronic neck pain	1+	Sham & Chinese medicine acupuncture are effective for pain relief & increasing activity level for up to 16 weeks post treatment
		Chinese Medicine acupuncture is more effective than Sham acupuncture
		Acupuncture not applicable to those with neurological or psychosocial signs present
		Adverse effects – none reported
4. He et al 2005 Effect of intensive acupuncture on pain-related social and psychological variables for women with chronic neck and shoulder pain - a randomized control trial with six month	1-	Acupuncture more effective than sham for improving activity at work and social & psychological variables for women with chronic pain in the neck and shoulders
and three year follow up		The effect may last for at least 3 years
		Adverse effects – none reported
5. He et al (2004) Effect of acupuncture treatment on chronic neck and shoulder pain in sedentary female workers: a 6-month and 3- year follow-up study	1+	Acupuncture treatment may have long term effect in reducing chronic pain in neck & shoulders & related headache
		Acupuncture is more effective than sham
		Sham acupuncture may have immediate pain relieving effect on chronic neck & shoulder pain
		Adverse effects – none reported

5. Fu et al (2009) Randomized controlled trials of acupuncture for neck pain: systematic review and meta- analysis	1++	Acupuncture provides short term pain relief in chronic neck pain Adverse effects – reported in 6 studies (8-33%) none resulted in serious complications
6. Trinh et al (2007) Acupuncture for neck disorders	1++	 Moderate evidence that acupuncture more effective for pain relief than some types of sham therapy post-treatment Limited evidence that acupuncture significantly better than massage for pain relief at short term follow-up Moderate evidence that acupuncture is more effective than inactive treatment for pain relief post treatment and at short term follow up Moderate evidence that patients receiving acupuncture report less pain than those on a wait list control at short term follow up Adverse effects – reported in 4 studies, including increased pain, bruising & dizziness. None resulted in serious complication

3.3 Ankle

The search returned no RCT's or systematic reviews for the use of acupuncture in the treatment of ankle pain. At best 3 case studies²⁸⁻³⁰ relating the ankle area were returned. One of which reported on Achilles tendinopathy²⁸, one on medial tibial stress syndrome²⁹, and one on bilateral heel pain due to plantar fasciitis³⁰.

3.4 Shoulder

Shoulder pain is a common complaint among adults in the general population²⁹ and may be due to rotator cuff disorders, adhesive capsulitis ('frozen shoulder') or osteoarthritis of the gleno-humeral joint³⁰. It may also be caused by referred pain from the neck or thorax³¹. Many interventions are used for the treatment of shoulder pain, including non-steroidal anti-inflammatory drugs (NSAIDs), steroid injections, laser, heat, ice, and surgical tendon repair³¹. According to Guerra de Hoyos (2004)³¹ et al, "though individual RCTs claim benefit, systematic reviews find little overall evidence of effectiveness".

With respect to shoulder pain, the best evidence comes from two RCTs^{30 31}. One, a wellconducted pragmatic, multi-centre RCT³⁰ showed that that acupuncture improved pain and mobility compared to sham acupuncture or conventional therapy for up to three months postintervention and the other³¹ that reported that acupuncture improved pain in a mixed population significantly more than 'sham' acupuncture. This is contrasted with the finding from a Cochrane review²⁹ of nine RCTs that there is "little evidence to support or refute the use of acupuncture for shoulder pain although there may be short-term benefit with respect to pain and function."

The other two^{**} RCTs^{24 32 33} located for this report do not substantially change these conclusions as both have been assessed as having a high risk of bias.

There is a similar pattern of evidence for the efficacy of acupuncture for treating frozen shoulder. A systematic review³⁴ from 2011 which included 4 RCTs that used acupuncture as an intervention found moderate evidence from one small study that acupuncture plus exercise improved function in the short-term, and limited evidence from another study that electro-acupuncture improves pain and function.

Finally, there was contradictory evidence from one systematic review³⁵ for the efficacy of acupuncture in treating subacromial impingement syndrome. Another RCT³⁶ did not find that steroid injection or acupuncture in addition to a home exercise programme were superior to each other in improving pain or function.

Shoulder		
Author/Study	Level of evidence	Findings/Adverse effects
Johansson 2011 Subacromial corticosteroid injection or acupuncture with home exercises when treating patients with subacromial impingement in primary care - a randomized clinical trial.	1-	Neither treatment (steroid injection vs. acupuncture with home exercise programme) was superior in improving pain or function
Molsberger 2010 German Randomized Acupuncture Trial for chronic shoulder pain (GRASP) - A pragmatic, controlled, patient- blinded, multi-centre trial in an outpatient care environment	1+	Good evidence that acupuncture reduced pain and improved mobility significantly compared to sham acupuncture or conventional therapy at end of treatment and at 3 months follow- up
Lathia 2009 Efficacy of acupuncture as a treatment for chronic shoulder pain.	1-	Limited evidence from a small study of male veterans that both traditional and standardised acupuncture improve pain and disability significantly more than sham acupuncture
Guerra de Hoyos 2004 Randomised trial of long term	1+	Moderate evidence that acupuncture compared to sham acupuncture significantly

^{**} one RCT was published as two papers

effect of acupuncture for shoulder pain.		improves shoulder pain
He 2004/5 Effect of acupuncture treatment on chronic neck and shoulder pain in sedentary female workers: a 6-month and 3-year follow-up study. Effect of intensive acupuncture on pain-related social and psychological variables for women with chronic neck and shoulder pain - an RCT with six month and three year follow up	1-	Unconvincing evidence from very small study that intensive acupuncture improves pain
Favajee 2011	1+	Moderate evidence from one
Frozen shoulder: the effectiveness of conservative and surgical interventions - systematic review.		small study that acupuncture and exercise improves function in the short term. Limited evidence from one study
Studies included: Sun 2001; Lin 1994; Yuan 1995 (acupuncture only)		that electroacupuncture improves pain and function in short term (4 weeks)
		The other two studies compared 'traditional acupuncture' with suprascapular nerve block and acupuncture 'according to Jing Luo' respectively ^{††}
Green 2005 Acupuncture for shoulder pain.	1++	Little evidence to support or refute the use of acupuncture for shoulder pain although there may
Studies included: Berry 1980; Ceccherelli 2001; Dyson-Hudson 2001; Kleinhenz 1999; Lin 1994; Moore 1976; Romoli 2000; Sun 2001; Yuan 1995		be short-term benefit with respect to pain and function
Nyberg 2011	1++	Contradictory evidence for the
Limited evidence supports the use of conservative treatment interventions for pain and function in patients with subacromial impingement syndrome: Randomized control trials		efficacy of acupuncture for treating subacromial impingement syndrome
Studies included: Kleinhenz 1999 , Vas 2008, Johansson		

^{††} see Green 200537. Green S, et al. Acupuncture for shoulder pain. *Cochrane Database Syst Rev* 2005(2):CD005319. for more details

2005 (acupuncture only)	

3.5 Knee

The research located for the efficacy of acupuncture for knee pain was all for people with knee pain due to osteoarthritis. As this has little relevance in the ACC setting, a detailed analysis was not done. To summarise: a systematic review³⁸ of 16 studies^{‡‡} concluded that sham controlled trials show statistically significant benefits, however these benefits are small, probably not clinically relevant, and are probably due to, at least partially, placebo effects. The evidence tables have been included in Appendix 3 for completeness.

3.6 Adverse effects

A recent paper⁴ reports of 'serious adverse effects' continually occurring as a result of acupuncture. However, this was based on a selection of case studies and cannot give estimate the true magnitude of the prevalence of adverse effects.

From the studies included in this report one systematic review of LBP reported 5% (13/245) of patients experienced minor complications⁷, a systematic review of neck pain reported that in 6 studies 8-33% of patients experienced adverse effects, none of which resulted in serious complications²¹, and a further systematic review of neck pain reported that in 4 studies, there were minor adverse effects including increased pain, bruising & dizziness; again none of which resulted in serious complication²³.

Further to this it was found that in 2 large series³⁹ mild adverse effects occurred at least in 10% of patients treated over 3 months. No serious events such as hospital admission, permanent disability or death occurred. There have been reports of pneumothorax or serious infection but these are very rare events³⁹.

This reflects a low prevalence of minor treatment adverse effects which do not appear to result in any long term complication.

4. References

- 1. Manheimer E, White, A., Berman, B., Forys, K., Ernst, E., . Meta-Analysis: Acupuncture for Low Back Pain. Annals of Internal Medicine 2005;142(8):651-63.
- 2. PAANZ. The Physiotherapy Acupuncture Association of New Zealand, 2011.
- American Association of Acupuncture & Oriental Medicine (AAAOM). American Association of Acupuncture & Oriental Medicine (AAAOM) Position Statement on Trigger Point Dry Needling (TDN) and Intramuscular Manual Therapy (IMT): AAAOM, 2011.

^{‡‡ 12} of which included only people with osteoarthritis of the knee and one a mix of people with osteoarthritis of the hip and/or knee

- Hopton A, MacPherson, H.,. Acupuncture for chronic pain: Is acupuncture more than an effective placebo? A systematic review of pooled data from meta-analyses. *Pain Practice* 2010;10(2):94-102.
- 5. Ernst E, Lee, M.S., Choi, T.Y., . Acupuncture: Does it alleviate pain and are there serious risks? A review of reviews. *Pain* 2011;152:755-64.
- 6. Harland S, Bleakley, C., McDonough, S. M.,. Acupuncture in soft tissue injury management: a systematic review... Rehabilitation and Therapy Research Society Third Annual Conference: Collaborative research... making it a reality, held on 26-27 April 2007 at University of Ulster. *Physical Therapy Reviews* 2008;13(2):121-22.
- 7. Kaptchuk TJ. Acupuncture: theory, efficacy, and practice. *Annals Of Internal Medicine* 2002;136(5):374-83.
- 8. Furlan AD, van-Tulder, M., Cherkin, D., . Acupuncture and Dry-Needling for Low Back Pain: An Updated Systematic Review Within the Framework of the Cochrane Collaboration. *Spine* 2005;2005(8):944-63.
- 9. Scottish Intercollegiate Guidelines Network. SIGN 50: Guideline Development.
- Hahne AJ, Ford, J. J., McMeeken, J. M., Conservative management of lumbar disc herniation with associated radiculopathy: A systematic review. *Spine* 2010;35(11):488-504.
- 11. Zhu XM, Polus, B.,. A controlled trial on acupuncture for chronic neck pain. *American Journal of Chinese Medicine* 2002;30(1):13-28.
- 12. Muller R, Giles, L. G. F.,. Long-term follow-up of a randomized clinical trial assessing the efficacy of medication, acupuncture, and spinal manipulation for chronic mechanical spinal pain syndromes. *Journal of Manipulative & Physiological Therapeutics* 2005;28(1):3-11.
- Lynton GF, Giles, D.C., Muller, R.,. Chronic Spinal Pain: A Randomized Clinical Trial Comparing Medication, Acupuncture and Spinal Manipulation. *Spine* 2003;28(14):1490-503.
- 14. Cherkin DC, Sherman, K.J., Avins, A.L., Erro, J.H., Ichikawa, L., Barlow, W.E., Delaney, K., Hawkes, R., Hamilton, L., Pressman, A., Khalsa, P.S., Deyo, R.A., A Randomised Trial Comparing Acupuncture and Usual Care for Chronic Low Back Pain. *Archives of Internal Medicine* 2009;169(9):838-66.
- 15. Itoh K, Katsumi, Y., Hirota, S., Kitakoji, H. Effects of trigger point acupuncture on chronic low back pain in elderly patients -- a sham-controlled randomised trial. *Acupuncture in Medicine* 2006;24(1):5-12.
- 16. Henderson H. Acupuncture: evidence for its use in chronic low back pain. *British Journal of Nursing (BJN)* 2002;11(21):1395-403.
- Yuan J, Purepong, N., Kerr, D.P., Park, J., Bradbury, I., McDonough, S., . Effectiveness of Acupuncture for Low Back Pain: A systematic review. *Spine* 2008;33(23):E887-900.
- **18**. Brinkhaus B. WCM, Jena S., Linde K., Acupuncture in patients with chronic low back pain: a randomized controlled trial. *Archives of Internal Medicine* 2006;166(4):450-57.
- 19. Cherkin DC, Sherman, K. J., Hogeboom, C. J., Erro, J. H., Barlow, W. E., Deyo, R. A., Avins, A. L., Efficacy of acupuncture for chronic low back pain: protocol for a randomized controlled trial. *Trials* 2008;9:10-10.
- Itoh K, Katsumi, Y., Kitakoji, H. Trigger point acupuncture treatment of chronic low back pain in elderly patients -- a blinded RCT. *Acupuncture in Medicine* 2004;22(4):170-77.
- Itoh K, Katsumi, Y., Hirota, S., Kitakoji, H. Randomised trial of trigger point acupuncture compared with other acupuncture for treatment of chronic neck pain. *Complementary Therapies in Medicine* 2007;15(3):172-79.
- 22. Kennedy S, Baxter, G. D., Kerr, D. P., Bradbury, I., Park, J., McDonough, S. M. Acupuncture for acute non-specific low back pain: a pilot randomised non-

penetrating sham controlled trial. *Complementary Therapies in Medicine* 2008;16(3):139-46.

- 23. Fu L, Li, J., Wu, W.,. Randomized controlled trials of acupuncture for neck pain: systematic review and meta-analysis. *Journal of Alternative & Complementary Medicine* 2009;15(2):133-45.
- 24. van Tulder MW, Goosens, M., Hoving, J., . Non-surgical treatment of chronic neck pain In: Nachemson A, Jonsson, E., , editor. *Neck and Back pain*. Philadelphia: Lippincott, Williams and Wilkins, 2000.
- 25. Trinh K, Graham, N., Gross, A., Goldsmith, C., Wang, E., Cameron, I., Kay, T., . Acupuncture for Neck Disorders. *Spine* 2007;32(2):236-43.
- 26. He D, Hostmark, At., Veiersted, Kb., Medbo, Ji.,. Effect of intensive acupuncture on pain-related social and psychological variables for women with chronic neck and shoulder pain an RCT with six month and three year follow up. *Acupuncture in Medicine* 2005;23(2):52-61.
- 27. White P, Lewith, G., Prescott, P., Conway, J.,. Acupuncture versus placebo for the treatment of chronic mechanical neck pain: a randomized, controlled trial. *Annals of Internal Medicine* 2004;141(12):911-19.
- 28. Grainger R. Physiotherapy and acupuncture treatment for Achilles tendinopathy in a high-level female rugby player. *Journal of the Acupuncture Association of Chartered Physiotherapists* 2009:67-76.
- 29. Knight RR. Integration of manual therapy, rehabilitation and acupuncture in the treatment of a 17-year-old male professional football player with chronic medial tibial stress syndrome. *Journal of the Acupuncture Association of Chartered Physiotherapists*:81-87.
- 30. Santha CC. Acupuncture treatment for bilateral heel pain caused by plantar fascitis. *Journal of the Acupuncture Association of Chartered Physiotherapists*:67-74.
- 31. Green S, Buchbinder, R., Hetrick, S. E., Acupuncture for shoulder pain. *Cochrane Database of Systematic Reviews* 2005(2).
- 32. Molsberger AF, Schneider T, Gotthardt H, Drabik A. German Randomized Acupuncture Trial for chronic shoulder pain (GRASP) - A pragmatic, controlled, patient-blinded, multi-centre trial in an outpatient care environment. *Pain* 2010;151(1):146-54.
- 33. Guerra de Hoyos JA, Andres Martin Mdel C, Bassas y Baena de Leon E, Vigara Lopez M, Molina Lopez T, Verdugo Morilla FA, et al. Randomised trial of long term effect of acupuncture for shoulder pain. *Pain* 2004;112(3):289-98.
- 34. He D, Veiersted, Kb., Hostmark, At., Medbo, Ji.,. Effect of acupuncture treatment on chronic neck and shoulder pain in sedentary female workers: a 6-month and 3-year follow-up study. *Pain* 2004;109(3):299-307.
- 35. Lathia AT, Jung, S. M., Chen, L. X., Efficacy of acupuncture as a treatment for chronic shoulder pain. *Journal of Alternative & Complementary Medicine* 2009;15(6):613-18.
- 36. Favejee MM, Huisstede BM, Koes BW, Huisstede BMA. Frozen shoulder: the effectiveness of conservative and surgical interventions--systematic review. **BJSM** *online* 2011;45(1):49-56.
- 37. Nyberg A, Jonsson P, Sundelin G. Limited scientific evidence supports the use of conservative treatment interventions for pain and function in patients with subacromial impingement syndrome: Randomized control trials. *Physical* 2010;15(6):436-52.
- 38. Johansson K, Bergstrom A, Schroder K, Foldevi M, Johansson K, Bergstrom A, et al. Subacromial corticosteroid injection or acupuncture with home exercises when treating patients with subacromial impingement in primary care--a randomized clinical trial. *Fam Pract* 2011;28(4):355-65.
- 39. Manheimer E, Cheng K, Linde K, Lao L, Yoo J, Wieland S, et al. Acupuncture for peripheral joint osteoarthritis. *Cochrane Database Syst Rev* 2010(1):CD001977.

40. Kelly RB, Kelly RB. Acupuncture for pain. *Am Fam Physician* 2009;80(5):481-4.

5. Appendix 1: Criteria for the strength of evidence

Adapted from Fu (2009)²³

1. <u>Strong evidence</u>: generally consistent findings in multiple high-quality RCTs.

2. <u>Moderate evidence</u>: generally consistent findings in one high-quality RCT and one or more low-quality RCTs, or generally consistent findings in multiple low-quality RCTs.

3. Limited or contradictory evidence: only one RCT (highor low-quality) or inconsistent findings in multiple RCTs.

4. <u>No evidence</u>: no RCTs.

6. Appendix 2: Evidence Tables for the spine (lower back and neck)

Author/Study	Study type/quality	Findings
	Lower back	
1. Brinkhaus et al 2006 Acupuncture in patients with chronic low back pain: a randomized controlled trial	N=298 randomized to treatment with 1. acupuncture	Between baseline and week 8, pain intensity decreased in all 3 groups. The biggest change was in the acupuncture group
Level of evidence 1+	2. minimal acupuncture (superficial needling at non-acupuncture points)	
	3. waiting list control	Acupuncture more significant decrease than minimal acupuncture and waiting list group
	1 & 2 administered by specialized acupuncture physicians in 30 outpatient centres; 12 sessions per patient over 8 weeks	At 26 and 52 week follow up, pain did not differ significantly between the acupuncture and the minimal acupuncture group
	Patients completed standardized	Acupuncture is more effective in improving

	questionnaires at baseline, 8, 26, and 52 weeks after randomization.Primary outcome variable was the change in low back pain (VAS) intensity from baseline to the end of week 8	pain than no acupuncture treatment in patients with chronic low back pain There was no significant differences between acupuncture and minimal acupuncture
2a. Lynton et al (2003) Chronic Spinal Pain: A Randomized Clinical Trial Comparing Medication, Acupuncture and Spinal Manipulation Level of evidence 1+	3 armed RCT (includes full spine) 1- medication 2-needle acupuncture 3-spinal manipulation (chiropractic) N=115 Outcome measures at 0,2,5,9 weeks treatment	Earliest asymptomatic status: Manipulation (27%) Acupuncture (9.4%) Medication (5%) Best overall results from outcomes were for manipulation Patients with chronic spinal pain results in greatest short term improvement. Data are not strong
2b. Muller et al (2005) Long-term follow-up of a randomized clinical trial assessing the efficacy of medication, acupuncture, and spinal manipulation for chronic mechanical spinal pain syndromes Level of evidence 1+	Extended follow-up (>1 year) of RCT N=62/69 N=40/62 patients who had received exclusively the randomly allocated treatment for the whole observation period since randomization	Comparisons of initial and extended follow-up questionnaires to assess absolute efficacy showed that only the application of spinal manipulation revealed broad-based long-term benefit In patients with chronic spinal pain syndromes, spinal manipulation, if not contraindicated, may be the only treatment modality of the assessed regimens that provides broad and significant long-term

		benefit
3a. Cherkin et al (2008) Efficacy of acupuncture for chronic low back pain: protocol for a randomized controlled trial	4 arm RCT, n=640	Protocol detail only
3b. Cherkin et al (2009) A Randomised Trial	4 arm RCT, n=638	At 8 weeks grps 1,2,3 improvement in function
Comparing Acupuncture and Usual Care for Chronic Low Back Pain	1-Individualised acupuncture	At 1 year follow up grps 1,2,3 improved
Level of evidence 1-	2-Standardised acupuncture	function but not symptoms
	3-Simulated acupuncture	
	4-Usual care	Site and depth of penetration appear unimportant in eliciting therapeutic benefit.
	Outcome measures at 0,8,26,52 weeks post treatment onset	Raises question about physiological effect, may represent placebo or non-specific effects
4. Hahne et al (2010) Conservative management of lumbar disc herniation with associated radiculopathy: A systematic review	Systematic review of randomized controlled trials for specific diagnosis of LDHR radiologically confirmed	Search returned no studies including acupuncture
Level of evidence 1++		
5. Henderson (2002) Acupuncture: evidence	Systematic review on Western countries (11	No conclusive evidence to support or refute
for its use in chronic low back pain	articles; 3 case studies, 5 randomized controlled trials & 2 cross-over trials)	the use of acupuncture in Low back pain
Level of evidence 1+/2++		
		Increasing number of patients suffering from back pain seeking complementary therapies to supplement traditional medical treatments
6. Itoh et al (2006) Effects of trigger point	RCT	At the end of the first treatment phase,
acupuncture on chronic low back pain in elderly patients a sham-controlled	N=26 randomised to two groups	
randomised trial	Each group received one phase of trigger	Group A receiving trigger point acupuncture

Level of evidence 1+	point acupuncture and one of sham acupuncture with a three week washout period between them, over 12 weeks	had significantly less pain than the sham control group
	Group A (n = 13) trigger point acupuncture in first phase & sham acupuncture in the second Group B (n = 13) received the same interventions in the reverse order	There were significant within-group reductions in pain in both groups during the trigger point acupuncture phase but not in the sham treatment phase
		Beneficial effects were not sustained
		These results suggest that trigger point acupuncture may have greater short term effects on low back pain in elderly patients than sham acupuncture
 7. Itoh et al (2004) Trigger point acupuncture treatment of chronic low back pain in elderly patients a blinded RCT Level of evidence 1+ 	Double blind crossover RCT N=35 were randomised to 1 of 3 groups over 12 weeks Each group received 2 phases of acupuncture	Deep resulted in less pain intensity and improved QoL compared to standard acupuncture or superficial needling to trigger points
	 1. Standard acupuncture group received treatment at traditional acupuncture points for low back pain 	Reduction in pain intensity between the treatment & interval in the group that received deep needling (not the case in standard acupuncture or superficial needling to trigger points
	2. Superficial treatment on trigger points	Deep needling to trigger points may be more

8. Kennedy et al (2008) Acupuncture for acute non-specific low back pain: a pilot randomised	 Deep treatment on trigger points A pilot patient and assessor blinded randomized controlled trial 	effective in the treatment of low back pain in elderly patients than standard acupuncture or superficial needling to trigger points For pain, the only statistically significant difference was at the 3 months follow up
non-penetrating sham controlled trial Level of evidence 1-	N=48, 12 weeks treatment.	
	 Placebo group with sham needle Verum acupuncture 	At the end of treatment; verum acupuncture group were taking significantly fewer tablets of pain control medication
	Outcome measures at baseline, end of treatment & 3 months follow up	This study has demonstrated 120 participants
		would be required in a fully powered trial. The placebo needle used in this study proved
		to be a credible form of control
9. Furlan et al (2005) Acupuncture and Dry- Needling for Low Back Pain: An Updated Systematic Review Within the Framework of the Cochrane Collaboration	Systematic review of RCTs (1996-2003) Acupuncture for (sub) acute & chronic non- specific LBP	Insufficient evidence to support efficacy of acupuncture or dry needling in acute LBP
Level of evidence 1++	Dry needling for myofascial trigger points, compared to;	For chronic LBP Acupuncture more effective than no treatment or sham treatment up to 3 months.
	- No treatment - Sham therapy	For chronic LBP acupuncture is more effective than no treatment for improving function in the short term
	 Other therapy Addition of acupuncture to other therapy 	As an adjunct to other conventional therapies acupuncture relieves pain and improves function better than conventional therapies alone

		Dry needling is a useful adjunct to other therapies for chronic LBP
	Neck	
 5. Fu et al (2009) Randomized controlled trials of acupuncture for neck pain: systematic review and meta-analysis Level of evidence 1++ 	Systematic review and meta-analysis were conducted on randomized controlled trials of acupuncture for neck pain (14 RCT's included)	The quantitative meta-analysis conducted in this review confirmed the short-term effectiveness and efficacy of acupuncture in the treatment of neck pain. Further studies that address the long-term efficacy of acupuncture for neck pain are warranted.
 6. Itoh et al (2007) Randomised trial of trigger point acupuncture compared with other acupuncture for treatment of chronic neck pain Level of evidence 1+ 	 4 arm RCT pain and quality of life (QOL) n=40, 13 weeks 1. Trigger point acupuncture 2. Acupoints 3. Non-trigger point 	TrP group reported less pain intensity and improved QOL compared to SA or non-TrP group. There was significant reduction in pain intensity between the treatment and the interval for the TrP group but not for the SA or non-TrP group
	4. Sham treatment	trigger point acupuncture therapy may be more effective on chronic neck pain in aged patients than the standard acupuncture therapy
7. Trinh et al (2007) Acupuncture for neck disorders Level of evidence 1++	Systematic review of RCT's (10 studies included) Categories: 1. Acupuncture versus Sham 2. Acupuncture versus active treatment	 Moderate evidence that acupuncture more effective for pain relief than some types of sham therapy post-treatment Limited evidence that acupuncture significantly better than massage for pain relief at short term follow-up

	3. Acupuncture versus inactive treatment4. Acupuncture versus wait list control	 3. Moderate evidence that acupuncture is more effective than inactive treatment for pain relief post treatment and at short term follow up 4. Moderate evidence that patients receiving acupuncture report less pain than those on a wait list control at short term follow up
8. White et al (2004) Acupuncture versus placebo for the treatment of chronic mechanical neck pain: a randomized, controlled trial	Randomized, single-blind, placebo-controlled, parallel-arm trial with 1-year follow-up n=135, 4 weeks, 8 treatments	Both groups improved statistically from baseline
Level of evidence 1-	 acupuncture Mock transcutaneous electrical stimulation of acupuncture points using a decommissioned electroacupuncture stimulation unit 	Acupuncture was more effective than mock treatment for pain relief at short term follow up However, this difference was not clinically significant Limitations All treatments were provided by 1 practitioner, control did not mimic the process of needling, non-intervention group was not present
		Acupuncture reduced neck pain and produced a statistically, but not clinically, significant effect compared with placebo. The beneficial effects of acupuncture for pain may be due to both nonspecific and specific
9. Zhu et al (2002) A controlled trial on	Chinese medicine (CM) acupuncture for	Significant reduction in subjective pain

acupuncture for chronic neck pain	chronic neck pain (CNP)	intensity (VAS), pain hours per day, analgesic pill consumption & increased activity level following 9 session real CM acupuncture	
Level of evidence 1+	Single blind, controlled, crossover, clinical trial n=29		
	2 groups received two phases of treatment with a washout period between the two phases Group A - CM acupuncture, washout, sham	The same for sham but to a lesser degree Sham acupuncture has a therapeutic effect	
	acupuncture Group B – Sham, washout, CM acupuncture	Acupuncture may be a suitable intervention for neck pain – not applicable to those with neurological or psychosocial signs present	
	9 sessions over 3 weeks	Acupuncture and sham treatment have a long term effect of neck pain lasting at least 16 weeks	
	Manual twisting of the needle was applied on all points plus strong electrical stimulation of distal points in CM acupuncture. Sham acupoints (lateral to the real) and sham (weak) electrical stimulation was used in the control group.	Neither Sham or real CM acupuncture had any significant effect on objective measures	
	Outcome measures at baseline, after each phase of treatment, after washout, & at 16 week follow-up		
He et al 2005 Effect of intensive acupuncture on pain-related social and psychological variables for women with chronic neck and shoulder pain - an RCT with six month and three year follow up Level of evidence 1-	This study examines whether intensive acupuncture treatment can improve several social and psychological variables for women with chronic pain in the neck and shoulders, and whether possible effects are long-lasting	The 'pain-related activity impairment at work' was significantly less in Acupuncture group than sham (control) by the end of treatment There were significant differences between the groups for; quality of sleep, anxiety, depression & satisfaction with life	

	N=24 female office workers	
He et al (2004) Effect of acupuncture treatment on chronic neck and shoulder pain in sedentary female workers: a 6-month and 3-year follow-up study Level of evidence 1+	Acupuncture was applied 10 times during 3-4 weeks 1. Acupuncture points	At 6 month & 3 year follow ups the acupuncture group showed further improvements in most variables and was again significantly different from the control group
	 2. Sham points (control group) In addition, acupressure was given to patients between treatments, at either real or sham points. Questionnaires for social and psychological variables were completed 	Intensive acupuncture treatment may improve; activity at work and social & psychological variables for women with chronic pain in the neck and shoulders The effect may last for at least 3 years
	before treatment, just after the course, 6 months & 3 years follow up Randomized single blind controlled trial N= 24 female office workers randomly assigned to	The intensity & frequency of pain decreased more for TG than CG during treatment period
	1. Test Group (TG) - anti-pain acupoints	At 3 year follow up, TG reported less pain than pre treatment
	2. Control Group (CG) - placebo-points	Headache decreased during treatment period for both groups, but more for TG than for CG
	Acupuncture was applied 10 times during 3-4 weeks	At 3 year follow up TG still had decrease in headaches

Outcome measures; pain threshold (PPT) in the neck and shoulders with algometry before first treatment, after the last treatment & at 6 month follow up. Questionnaires on muscle pain and headache were answered at the same time points & at 3 years follow up	In CG headache returned to pre-treatment level PPT of some muscles increased during the treatment period for TG & remained higher 6 months post treatment
	Acupuncture treatment may have long term effect in reducing chronic pain in neck & shoulders & related headache Acupuncture more effective than sham
	Sham acupuncture may have immediate pain relieving effect on chronic neck & shoulder pain

7. Appendix 3: Evidence tables for shoulder, knee and pain

SHOULDERS

Reference and study design	Studies	Intervention/comparison	Outcome measure	Results/effect size	Conclusions
Favejee MM, Huisstede BM, Koes BW, Huisstede BMA. Frozen shoulder: the effectiveness of conservative and surgical interventions systematic review. <i>BJSM online</i> 2011;45(1):49-56. Netherlands Included studies looking at acupuncture: Cheing 2008, Sun 2001, Lin 1994, Yuan 1995.	N = 5 Cochrane reviews & 18 RCTs [1 Cochrane review and 1 RCT for acupuncture] <u>Total number of</u> <u>patients in the studies:</u> not reported <u>Inclusion criteria:</u> patients with frozen shoulder, not caused by acute trauma or systemic disease; an intervention for treating frozen shoulder; pain, function or recovery outcomes were reported; in English, French, German or Dutch. <u>Exclusion criteria</u> : none reported	Interventions: oral medications, injection therapy, physiotherapy, acupuncture, arthrographic distension & suprascapular nerve block Length of treatment: variable Comparison (placebo): variable	Pain Function <u>Quality scores:</u> Cheing 2008, 33% [low] Sun 2001, 55% [high] Lin 1994, 36% [low] Yuan 1995, 36% [low]	 Cheing 2008 (n=70) electroacupuncture vs. interferential electrotherapy vs.placebo. Significant differences were found between both treatment groups and the control group, on pain and function (all p<0.001) at 4 weeks. Sun 2001 (n=35) acupuncture + exercises vs. exercises alone significant difference in favour of acupuncture + exercises on shoulder function at 20 weeks 9.40 WMD; 95% CI 0.52 to 18.28 	In the short term, moderate evidence from one small study was found for the effectiveness of acupuncture and exercises with respect to shoulder function [Sun 2001] Limited evidence for effectiveness of electroacupuncture compared to placebo on pain and function at 4 weeks [Cheing 2008]

Lin 1994 (n=100)
 suprascapular nerve blocks (SSNB) vs. acupuncture significant
differences in favour of SSNB on pain and ROM 30 min after treatment • WMD (pain) 1.33; 95% CI 1.22 to 1.44) • WMD (flexion) -7.00; -11.17 to -2.83)
Yuan 1995
 significant difference in favour of acupuncture according to Jing Luo over traditional acupuncture on recovery RR 1.50; 95% CI 1.08 to 2.09

Comments: Wide range of interventions; good search and methodology appraisal; qualitative analysis appropriate; heterogeneity not formally reported; some reporting not sufficient enough (due to inability to access online supplementary appendices)

Reference and study design	Participants	Intervention/comparison	Outcome measure	Results/effect size	Conclusions
Molsberger AF, Schneider T, Gotthardt H, Drabik A. German Randomized Acupuncture Trial for chronic shoulder pain (GRASP) - A pragmatic, controlled, patient-blinded, multi- centre trial in an outpatient care environment. <i>Pain</i> 2010;151(1):146- 54.	n=424 participants • 135 'sham' group • 154 acupuncture group • 135 'COT' group <u>Inclusions</u> : one-sided shoulder pain ≥6 weeks and up to two years; an average pain score of ≥50 mm on a VAS in the past week; age between 25 and 65 years; the ability to communicate in German	 Acupuncture: 15 treatments (1-3 per week, lasting 20 mins) 'Sham' acupuncture: as above 'COT': conventional orthopaedic therapy with 50mg diclofenac daily and 15 treatment sessions individually selected from physiotherapy, physical exercise, heat/cold therapy, ultrasound and TENS 	Pain (VAS) ['Responder' = reduction of pain by ≥50% on VAS from initial score] Shoulder mobility (Jobe test; degree of abduction; % full elevation of arm possible)	Primary end-point: 'Responders' at 3 months: 1. 64.9% 2. 23.7% 3. 37.0% 1 vs. 2 p<0.01 1 vs. 3 p<0.01 OR (1 vs. 2) = 5.96 [95%CI: 3.45-10.35]	In people with chronic shoulder pain, 'true' acupuncture reduced pain and improved mobility significantly more than 'sham' acupuncture or conventional therapy at 6 weeks and 3 months.
Germany	Exclusions: injections or cortisone of any kind; neurological disorders causing shoulder pain;	<u>Length of treatment:</u> 6 weeks		OR (1 vs. 3) = 3.15 [95%Cl: 1.90-5.23]	
Multicentre study	referred pain from the cervical spine; OA of the	Selection of acupuncture points:		Secondary end-point:	
	gleno-humeral joint or systemic bone and joint	 Acupuncture: consensus agreement from experts to use 		'Responders'	

disorder (e.g. rheumatoid arthritis); history of shoulder surgery; other current therapy involving analgesics; overt psychiatric illness; pregnancy; incapacity for work >3 months preceding the trial, and pending compensation procedure	particular points ± others (5-10 needles) 2. 'Sham': 8 needles at defined non- acupuncture points near both tibia	immediately after treatment ended: 1. 68.1% 2. 39.3% 3. 28.1% 1 vs. 2 p<0.001 1 vs. 3 p<0.001 OR (1 vs. 2) = 2.30 [95%CI: 1.40-3.78]
Randomisation & allocation concealment reported <u>Blinding</u> : • patients blinded to whether in acupuncture or sham group but not to COT group • statisticians blinded to allocation group • observers not blinded • those administering treatment not blinded		OR (1 vs. 3) = 3.77 [95%CI: 2.24-6.41] Post hoc analyses of shoulder mobility: Acupuncture group all significantly improved at 6 weeks & 3 months compared to sham or COT (see full text for details)

 Dropouts at 3 months: 61/135 (45%) 'sham' group 26/154 (17%) acupuncture group 29/135 (22%) 'COT' group overall drop-out rate ~ 27% 		
<u>Follow-up</u> : at end of treatment and at 3 months after		
<u>Characteristics:</u> Mean age: 51 (sham); 50 (acupuncture); 51 (COT) years % Male: 33; 43; 33%		
Duration: 12; 11; 10 months No significant		
differences between groups in any characteristic reported i.e. affected shoulder,		

	pain intensity					
	Secondary care					
	(outpatients)					
	Power calculation					
	ITT analysis					
	Mixed diagnoses: 40% bursitis subacromialis,					
	29.4% bursitis calcarea, 3.9% frozen shoulder & 2.5% biceps tendinitis					
Study type: multi-centre	e pragmatic RCT					
Quality: 1+						

Comments: Well conducted pragmatic, three-armed, patient-blinded, multi-centre RCT. Not observer blinded for acupuncture or sham & not blinded for COT therefore possibility of bias present. At 3 months ~27% participants dropped out but ITT analysis i.e. drop-outs considered 'non-responders'. 'Mixed' population.

Reference and study design	Participants	Intervention/comparison	Outcome measure	Results/effect size	Conclusions
Guerra de Hoyos JA, Andres Martin Mdel C, Bassas y Baena de Leon E, Vigara Lopez M, Molina Lopez T, Verdugo Morilla FA, et al.	n=130 • 65 in acupuncture arm • 65 in placebo ("sham") arm <u>Inclusions:</u> Clinical diagnosis of soft tissue	<u>Treatment:</u> "standardised" electro-acupuncture i.e. all patients had same 4 acupuncture points used <u>Length of treatment</u> : 8 weeks	Primary outcome: Pain (VAS) <u>Secondary outcomes:</u> Lattinen index (pain) ROM	<u>Mean difference VAS</u> (95%CI): 7 weeks: • 1.5 (0.8-2.3) p<0.0005	"All results consistently suggested that real acupuncture is more effective than placebo- acupuncture to treat pain and disability in patients with shoulder pain from different causes, mainly rotator
Randomised trial of long term effect of acupuncture for shoulder pain.	shoulder lesions; no swelling signs; no recent trauma (previous 3 months); no previous acupuncture treatments; age of 18 or older	<u>Comparison:</u> "sham" acupuncture with needles not penetrating skin and no electrical current	SPADI (pain & disability) COOP/WONCA (quality of life)	3 months: • 1.5 (0.6-2.5) p<0.0005 6 months:	cuff disease and capsulitis."
Pain 2004;112(3):289- 98. Spain	Exclusions: critical physical or mental condition, febrile condition, systemic dermatological conditions, neoplasms, allergy to diclofenac,	<u>Co-interventions:</u> diclofenac 50mg every 8 hours, if needed and famotidine 20mg every 12 hors if needed for dyspepsia	<u>Adverse effects</u>	 2.0 (1.2-2.9) p<0.0005 Similar results for all secondary outcomes (see table 3 below) 	
	referred pain from neck or thorax, rupture of tendons or bone fractures, pregnancy, litigation, no intention to participate or follow	ITT analysis		Adverse events: Intervention group: 2 fainted during treatment; 3 reported	

instructions.	dizziness; 5 bruising at puncture site
Blinding: patient and evaluators blinded to allocation	5 reported dyspepsia (1 intervention , 4 in control group)
<u>Dropouts</u> : 10 in both groups i.e. 15% at 6 months	3 reported anxiety reaction (1 intervention, 2 in control group)
<u>Follow-up</u> : weekly for the 7 weeks of treatment, then 3 and 6 months	
<u>Characteristics</u> (treatment/placebo): Mean age: 60/ 59yrs % Female: 49 /48%	
Duration of symptoms: 5.7/6.8 months	
Additional data: marital status, education, working, exercise, diagnosis, location pain	

	Setting: primary care				
Study type: RCT					
Quality: SIGN 1+					
Comments: Well conducted RCT. Randomisation method and allocation concealment good. Power calculation done.					

Outcome/time	Mean (SD)	Mean (SD)		Difference between groups		
	Placebo N=55	Acupuncture $N=55$	Mean ^e	CI 95%	Р	
Lattinen index						
Baseline	10.6 (3.4)	10.0 (3.5)	NA	NA	NA	
7 w	6.2 (4.4)	7.9 (3.9)	2.2	1.1-3.3	< 0.0005	
3 m	6.2 (4.9)	8.3 (4.0)	2.6	1.3-3.8	< 0.0005	
6 m	5.4 (5.2)	8.0 (3.9)	3.0	1.6-4.3	< 0.0005	
Range of motion (de)	grees)					
Baseline	96.1 (29,3)	102.5 (28.9)	NA	NA	NA	
7 w	26.2 (29.7)	51.0 (27.6)	27.2	16.9-37.5	< 0.0005	
3 m	23.2 (34.7)	54.6 (30.1)	33.9	22.8-45.0	< 0.0005	
6 m	21.2 (36.2)	56.9 (32.1)	38.1	26.5-49.7	< 0.0005	
SPADI, global index						
Baseline	76.5 (24.3)	67.6 (28.9)	NA	NA	NA	
7 w	48.5 (29.7)	60.9 (28.0)	17.0	8.6-25.4	< 0.0005	
3 m	46.7 (33.2)	59.6 (28.0)	18.3	9.7-26.9	< 0.0005	
6 m	41.8 (34.1)	59.0 (28.0)	22.1	13.2-13.2	< 0.0005	
SPADI, pain index						
Baseline	31.0 (10.1)	27.2 (11.3)	NA	NA	NA	
7 w	20.7 (13.5)	24.0 (11.5)	6.4	3.1-9.7	< 0.0005	
3 m	19.6 (14.2)	23.6 (12.2)	6.9	3.5-10.4	< 0.0005	
6 m	17.3 (14.1)	23.2 (11.9)	8.1	4.4-11.2	< 0.0005	
SPADI, disability ind	lex					
Baseline	44.7 (16.9)	40.4 (19.5)	NA	NA	NA	
7 w	28.3 (19.3)	36.8 (18.4)	11.7	6.2-17.2	< 0.0005	
3 m	27.1 (21.1)	36.0 (18.0)	11.9	6.4-17.3	< 0.0005	
6 m	24.4 (21.3)	35.8 (18.0)	13.4	7.8-19.0	< 0.0005	
Credibility						
Baseline	16.1 (7.1)	16.0 (2.6)	NA	NA	NA	
6 m	15.5 (3.3)	18.3 (2.2)	2.7	1.7-3.7	< 0.0005	
Quality of life						
Baseline	16.9 (3.7)	16.6 (3.9)	NA	NA	NA	
6 m	16.3 (3.9)	13.3 (4.1)	2.6	1.2-3.9	< 0.0005	

Secondary outcomes for placebo and acupuncture groups, at baseline, seven weeks (7 w), three months (3 m) and six months (6 m) after treatment: improvement of pain (Lattinen index^a, SPADI questionnaire^b), range of motion, quality of life^c and credibility^d

Values are means (SD).

Table 3

^a Lattinen index (0-22).

^b Shoulder pain and disability Index: Global index (0–130), Pain index (0–50) and Disability index (0–80).
 ^c Credibility: Borkovek-Nau Scale (0–20).

^d Quality of life: COOP/WONCA CHARTS (30-0): lower scores mean higher quality of life. Differences between groups are calculated by analysis of covariance.

e Adjusted differences: positive favours acupuncture. NA, not applicable.

Reference and study design	Participants	Intervention/comparison	Outcome measure	Results/effect size	Conclusions
Lathia AT, Jung SM, Chen LX.	n= 31 • 11 traditional acupuncture	1. <u>Traditional</u> <u>acupuncture:</u> individualized acupuncture	SPADI (Shoulder Pain & Disability Index)	Change from baseline SPADI score (see Table 2 below): reported that after 6	"Acupuncture may be an alternative and adjunctive treatment
Efficacy of acupuncture as a treatment for chronic shoulder pain.	 9 standardised acupuncture 11 sham acupuncture Inclusion: ≥18 years old; SPADI score ≥30; shoulder pain ≥8 weeks; 	treatment according to the approaches established by TCM; at each session, the patient was evaluated, and different treatment points were chosen		weeks treatment the traditional and standard groups showed at clinically significant* change in SPADI scores from baseline	to help improve pain and function in patients with chronic, non-rheumatologic shoulder pain."
J Altern Complement Med 2009;15(6):613-8.	acupuncture naïve; either no previous treatment or failed conventional	according to the patient's symptoms; the points used varied		Treatment Effect (see	Reviewer's conclusion: Statistically and clinically significant
USA	treatment ≥1 month prior to enrolment	between patients and between treatment sessions for each patient.		Table 3 below): Difference in mean SPADI score (95%CI) from sham	reduction in SPADI score after 6 weeks treatment for both the traditional acupuncture
	Exclusion: inflammatory or infectious arthritis; shoulder fracture; stroke; pregnancy; any corticoster to	2. <u>Standardised</u> <u>acupuncture:</u> treatment based on		acupuncture group:	group and standard acupuncture group compared to sham acupuncture. The
	injections in last 3 months Blinding: subjects blind to	fixed, standard point protocols.; 7 acupuncture points relevant to shoulder pain were used and		Pain 116.2 (-2.7, -29.7) p=0.021 217.2 (-4.9, -29.6)	effect size was similar for both the traditional acupuncture group and standard acupuncture groups.
	intervention; SPADI questionnaire investigator blind to allocation; acupuncturists not blinded	for each session.		p=0.009 <u>Disability</u>	
		3. <u>Sham acupuncture:</u>		111.6 (-2.5, -20.6)	

to allocation <u>Allocation concealment:</u> not reported	carried out with sham acupuncture needles and the same points as the standard point acupuncture group.	p=0.015 210.6 (1.1, -22.3) p=0.073 <u>Total SPADI</u>
Drop-outs:3 in sham group failed to complete intervention because of time constraints (2) or increased pain (1) i.e. 10% drop-out rate; only 8 participants filled out SPADI questionnaire at 6 months i.e. 74% 'drop-out' rateFollow-up: 6 weeks (end of treatment) and 6 monthsCharacteristics (traditional/standard/sham): Mean age: 62/65/59 yrs Men: 100/100/73%* Duration pain: 48/28/51 monthsDiabetes: 18/51/30%	Subjects in each group received the relevant acupuncture treatment twice per week for 6 weeks. For the acupuncture, 8–16 single-use, disposable, sterile 36- gauge needles were used and were left in place for 20 minutes. Each session lasted about 30 minutes. <u>Co-interventions:</u> any medications were to be continued and not changed for 3 months prior and during study	1. -13.8 (-3.0, -24.7) p=0.015 2. -13.9 (-3.3, -24.5) p=0.013 Results from the 6 month follow-up were only available foe 8 subjects, of which, only 2 reported improvement in pain and disability since last treatment (no figures reported) *Clinically significant worsening in shoulder pain and function is an increase of ≥10 points.
Unilateral pain:		

100/78/70%				
Setting: Secondary	care			
*[p=0.05]				
Study type: PCT				

Study type: RCT

Quality: SIGN 1-

Comments: Small study in mainly male veterans with no power calculation. Long-term follow-up severely limited. Cannot entirely rule out bias from nonblinding of acupuncturists to allocation group. The significance of a similar effect size for both the traditional and standard acupuncture groups is unclear.

Reference and study design	Studies	Intervention/comparison	Outcome measure	Results/effect size	Conclusions
Green S, Buchbinder R, Hetrick S.	N=9 (Intervention: 'Traditional' or 'classic' acupuncture	See Table below	See Table below for summary of results	"Due to a small number of clinical and methodologically
Acupuncture for shoulder pain.	Inclusion: All RCTs or quasi-randomised controlled trials; adults >16yrs; shoulder pain or disorder >3 weeks	Length of treatment: variable			diverse trials, little can be concluded from this review. There is little evidence to support or refute the use of acupuncture for
Cochrane Database Syst Rev 2005(2):CD005319.	Exclusion criteria: a history of significant	<u>Comparison:</u> Placebo (Berry 1980; Kleinhenz 1999; Moore 1976); ultrasound & steroid			shoulder pain although there may be short- term benefit with respect to pain and
Australia	trauma or systemic inflammatory conditions such as rheumatoid arthritis, polymyalgia rheumatica and	injection (Berry 1980); nerve block (Lin 1994); mobilisation (Romali 2000); exercise (Sun 2001): Trager (Dynam			function." Reviewer's conclusion:
Included studies: Berry 1980 (n=60); Ceccherelli 2001 (n=44); Dyson-Hudson	fracture, hemiplegic shoulders, postoperative and peri- operative shoulder pain	2001); Trager (Dyson- Hudson 2001)			One small study (n=35) showed that exercise and acupuncture together was more
2001(n=20); Kleinhenz 1999 (n=52); Lin 1994 (n=150); Moore 1976 (n=42); Romoli 2000 (n=24); Sun 2001 (n=35); Yuan 1995	and pain in the shoulder region as part of a complex myofacial neck/shoulder/arm pain	NB: Ceccherelli 2001 compared deep with shallow acupuncture, and Yuan 1995 compared acupuncture with sites determined by TCM compared to the			efficacious than exercise alone for the treatment of adhesive capsulitis both post- intervention and at 20 weeks.
(n=98)	Databases: MEDLINE, EMBASE, CINAHL, Science Citation Index	distribution of Jing-Luo			The results from the rest of the studies are conflicting or mixed, for

	Methodological assessment: descriptive (including appropriate randomisation, allocation concealment, blinding, number lost to follow up and intention to treat analysis), quantitative scoring for allocation concealment only No meta-analysis due to clinical heterogeneity Fixed effects model	<u>Co-interventions</u> : see summary table below		example, One study (n=52) found that acupuncture was more efficacious than placebo in improving the Constant-Murley score for rotator cuff disease at 4 weeks and 4 months. This is in contrast with another study (n=60) that found that acupuncture was less efficacious than placebo for rotator cuff disease when measuring treatment 'success'. However, because these two studies used different outcomes, they ability to directly compare them is limited, at least.
Study type: Systematic	review		1	

Quality: SIGN 1++

Comments: Well conducted SR with narrative synthesis. The paper by Moore (1976) was not used to construct forest plot. Nine studies of varying methodological quality, most with small numbers of participants. Heterogeneity of populations, interventions, comparators and outcomes.

Study (condition)	Intervention vs. comparator	Outcome	Summary statistic (95%Cl ⁸) [fixed effects model]	Trend
Berry 1980	Acupuncture vs. placebo	Pain	MD ⁹ = 12.0 (-10.23, 34.43)	favours placebo
(rotator cuff disease)		Range of abduction	MD = -17.30 (-44.11, 9.51)	favours placebo
		Success rate (short term)	RR = 0.56 (0.26, 1.17)	placebo
	Acupuncture vs. steroid	Pain	MD = 7.50 (-12.47, 27.47)	favours injection
	injection	Range of abduction	MD = 2.90 (-26.83, 32.63)	favours acupuncture
		Success rate (short term)	RR ¹⁰ = 0.83 (0.35, 2.00)	injection
	Acupuncture vs. ultrasound	Pain	MD = -7.10 (-32.90, 18.70)	favours acupuncture
		Range of abduction	MD = 7.90 (-21.59, 37.39)	favours acupuncture
		Success rate (short term)	RR = 0.83 (0.35, 2.00)	ultrasound
Kleinhenz 1999 (rotator	Acupuncture vs. placebo	Overall success ¹¹ (at 4 weeks)	MD = 17.30 (7.79, 26.81)	acupuncture
cuff disease)		Overall success (at 4 months)	MD = 3.53 (0.74, 6.32)	acupuncture
Lin 1994	Electro-acupuncture vs.	Pain (at 30 hrs)	MD = 1.33 (1.22, 1.44)	nerve block
(adhesive capsulitis)	nerve block	Time to maximum pain relief	MD = 64.96 (60.50, 69.42)	nerve block
		Range of flexion (after treatment)	MD = -7.00 (-11.77, -2.83)	nerve block
Romoli 2000	Acupuncture + mobilisation	Pain at rest	MD = -0.37 (-1.85, 1.11)	favours acupuncture
(general shoulder pain)	vs. mobilisation	Pain on movement	MD = 0.25 (-1.87, 2.37)	favours mobilisation

⁸ 95% confidence interval

[°] mean difference

¹⁰ risk ratio

¹¹ Constant-Murley Score (measure of shoulder function)

		Active flexion	MD = -13.13 (-39.79, 13.53)	favours mobilisation
		Active abduction	MD = -14.37 (-49.94, 21.20)	favours mobilisation
Sun 2001	Acupuncture vs. exercise	Constant ¹² (post-intervention):	MD = 9.20 (0.54, 17.86)	acupuncture
(adhesive capsulitis)		Constant (20 weeks):	MD = 9.40 (0.52, 18.28)	acupuncture
Dyson-Hudson 2001 (general shoulder pain)	Acupuncture vs. Trager	Wheelchair index ¹³ (post- intervention):	MD = 1.70 (-21.91, 25.31)	favours Trager
		intervention).	MD = 16.00 (-9.03, 41.03)	favours Trager
		Wheelchair index (5 weeks):		
Ceccherelli 2001	Deep vs. shallow	McGill Pain ¹⁴ (post-intervention):	MD = -10.31 (-15.44, -5.18)	deep
(general shoulder pain)	acupuncture	McGill Pain (3 months):	MD = -8.00 (-12.20, -3.80)	deep
Yuan 1995	Traditional vs. Jing Luo	Recovery:	RR = 1.50 (1.08, 2.09)	Jing Luo
(peri-arthritis)	acupuncture			

 ¹² Constant-Murley Score (measure of shoulder function)
 ¹³ Wheelchair Users Shoulder Pain Index (WUSPI)
 ¹⁴ McGill Pain Questionnaire

Reference and study design	Participants	Intervention/comparison	Outcome measure	Results/effect size	Conclusions
Johansson K, Adolfsson L, Foldevi M. Effects of acupuncture versus ultrasound in patients with impingement syndrome: randomized clinical trial. <i>Physical Therapy</i> 2005;85(6):490-501. Sweden	 n=85 44 in acupuncture group 41 in ultrasound group 41 in ultrasound group Inclusions: 30 - 60yrs of age; 'typical' history of shoulder impingement; positive Neer impingement test; ≥2 months duration; 3 of 4 of Hawkins-Kennedy impingement sign, Jobe supraspinatus test, Neer impingement sign or painfull arc between 60 and 120° active abduction Exclusions: X-ray findings of malignancy, G-H joint OA, bony spurs/osteophytes decreasing subacromial 	Intervention: 'standardised' acupuncture at 4 points (10 sessions)* + home exercise programme Length of treatment: 5 weeks Comparison: standardised ultrasound (10 sessions)* + home exercise programme Comparison: standardised ultrasound (10 sessions)* + home exercise programme Co-interventions: unclear, but "additional" pain medication reported *twice weekly for 5 weeks	Constant-Murley Score Adolfsson-Lysholm Shoulder score UCLA End-Result Score Combined Score of all above scales	Individual score changes not reported Combined score showed larger change (p=0.045) at all 4 time points for acupuncture No differences were found across the 4 time points when ITT analysis	"The results suggest that acupuncture is more efficacious than ultrasound in patients with impingement syndrome." <u>Reviewer's conclusion:</u> Acupuncture no more effective than ultrasound on ITT analysis.
	space; polyarthritis, rheumatoid arthritis, fibromyalgia; history of surgery, fracture or				

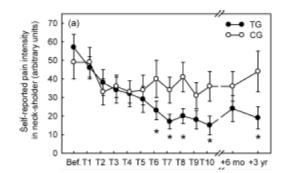
dislocation in shoulder;		
history/present instability any shoulder joint;		
suspicion of frozen		
shoulder; cervical spine		
problems; previous		
ultrasound or		
acupuncture for same problem; steroid injection;		
ruptured rotator cuff		
clinically; acute		
subacromial bursitis;		
communication difficulty		
Dropouts: none post-		
treatment; 3.5% (2 acupuncture group/1		
ultrasound group) at 3		
months; 5.9% (0/2) at 6		
months; 12.9% (2/4) at		
12 months		
<u>Follow-up:</u> immediately post-intervention; 3, 6 &		
12 months		
Blinding: observer		
blinded		
Characteristics		

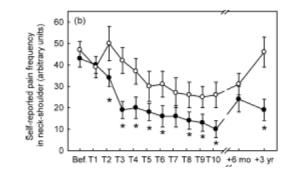
	(acupuncture/ultrasound):				
	Mean age: 49/49 yrs				
	% Male: 27/34%				
	No significant differeence in duration, occupation, sick leave taken, analgesic use, exercise frequency or smoking status				
	Setting: Primary care				
Study type: RCT					
Quality: SIGN 1-					
Comments: Smallish study with inappropriate analysis showing a (barely) significant result. Complicated selection criteria. Reported "concealed" randomisation but only observers blinded. Comparator of dubious therapeutic value. Power calculation done. ITT analysis.					

Reference and study design	Participants	Intervention/comparison	Outcome measure	Results/effect size	Conclusions
				(see fig 1 below)	
He D, Veiersted K, Hostmark A, Medbo J. Effect of acupuncture	 N=24 14 in acupuncture group 10 in control group 	Intervention: electroacupuncture, acupuncture, & ear acupressure of standardised points*	Pain (intensity, frequency) Pain threshold	Pain intensity (mean intervention vs. mean control group)	"The main finding in this study was that adequate acupuncture treatment reduced the intensity and frequency of muscle pain, the
treatment on chronic neck and shoulder pain				At end of treatment:	degree of headaches, and a number of trigger
in sedentary female workers: a 6-month and 3-year follow-up study.	Inclusions: Women office workers with chronic (≥3 months in	Length of treatment: 3 treatments per week with a total of 10 treatments	Headache	15 vs. 36 units; p=0.02	points became less tender."
	previous year) pain in the shoulder and neck	over 2-4 weeks; each treatment lasted 45 min	Blood variables	At 6 months:	
<i>Pain</i> 2004;109(3):299- 307.	region; 20-50yrs of age; pain was severe enough to interfere with	Comparison:		24 vs. 36; p=0.15	Reviewer's conclusion:
Norway	work/spare time activities;	electroacupuncture without any voltage applied, acupuncture 10-		At three years: 19 vs. 44; p<0.04	Some statistically significant differences in outcomes in favour
	Exclusions: diabetes,	40mm distal to actual points, & ear acupressure			of intervention at differing timepoints.
	neurological, rheumatological or	4-6mm below actual points		Frequency of pain: (intervention vs. control	However, due to this being a very small study and questions
	other diseases; pregnancy, breast- feeding			group)	about validity of outcome measures and
		Co-interventions: none		At end of treatment:	variation in results, the reviewer cannot exclude that the results
	<u>Dropouts</u> : none	*16 body acu-points, 6 ear acu-points		not reported	seen are due largely to bias.

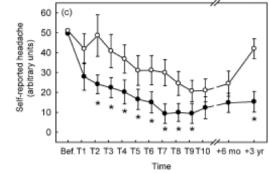
Blinding: Participants and examiner blinded to allocation; acupuncturist not blinded Follow-up: 6 months, 3 yrs	At 6 months: 24 vs. 31; p=0.18 At three years: 19 vs. 46; p=0.003 Pain threshold (PPT)
Characteristics (acupuncture/control):Mean age: 49/45 yrsSex: all womenPain duration: 12/12 yrsTotal days pain: 4.3/4.5 days per weekAll other variables similar	used algometry on particular trigger points (13); unclear but reported " several improvements but no impairments in the PPT for the [treatment group] during the study." The control group showed no improvements.
Setting: secondary care	Headache no significant difference at end of treatment or 6 months; significant difference at 3 years Blood variables

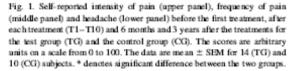
				blood platelet concentration increased by 15% just after treatment in intervention group; no change in control group; no change in any other measured blood variable	
Study type: RCT					
Quality: 1-					
Comments: Small study in women office workers from Norway. Acupuncture carried out by one of the authors. Unsure of validity of questionnaires although VAS well accepted. Complex acupuncture intervention. Utility of trigger point pain threshold uncertain. Three subjects (21%) in the intervention group and 5 (50%) in the control group had other treatments during the 3 year follow-up period.					





Ber. 11 12 13 14 15 16 17 18 19110 +6 mo +3 yr





Reference and study design	Participants	Intervention/comparison	Outcome measure	Results/effect size	Conclusions
He D, Hostmark A, Veiersted K, Medbo J. Effect of intensive acupuncture on pain-	 N=24 14 in acupuncture group 10 in control group 	Intervention: electroacupuncture, acupuncture, & ear acupressure of standardised points*	Pain-related activity impairment at home and work Quality of sleep	Pain-related activity impairment <u>Work:</u> significant difference after 6th & 10th treatment [p values not reported],	"Intensive acupuncture treatment may improve activity at work and several relevant social and psychological variables for women with chronic pain in the
related social and psychological variables for women with chronic neck and shoulder pain - an RCT with six month and three year follow up.	<u>Inclusions:</u> Women office workers with chronic (≥3 months in previous year) pain in the shoulder and neck region; 20-50yrs of age;	Length of treatment: 3 treatments per week with a total of 10 treatments over 2-4 weeks; each treatment lasted 45 min	Degree of irritability & anxiety	And at 3 years [p=0.04] <u>Home:</u> significant differeence at 3 years [p=0.03]	neck and shoulders. The effect may last for at least three years."
Acupuncture in Medicine 2005;23(2):52-61.	enough to interfere with work/spare time activities;	<u>Comparison:</u> electroacupuncture without any voltage applied, acupuncture 10-	Degree of satisfaction with life Frequency of	Quality of sleep Significant difference	<u>Reviewer's conclusion:</u> Some statistically significant differences in outcomes in favour
Norway	Exclusions: diabetes, neurological, rheumatological or other diseases;	40mm distal to actual points, & ear acupressure 4-6mm below actual points	depression	after 9th treatment and 6 months and 3 years [p<0.01; p<0.03; p<0.03]	of intervention at differing timepoints. However, due to this being a very small study and questions
	pregnancy, breast- feeding	Co-interventions: none		Degree of irritability & anxiety	about validity of outcome measures and variation in results, the
	<u>Dropouts</u> : none	*16 body acu-points, 6 ear acu-points		significant difference between groups after 6th treatment and at 6 months and 3 years follow-up [p<0.02;	reviewer cannot exclude that the results seen are due largely to bias.

Blinding: Participants and examiner blinded to allocation; acupuncturist not blinded	p=0.02; p=0.02] Degree of satisfaction with life
<u>Follow-up</u> : 6 months, 3 yrs	significant difference between groups after the 8 th treatment [p value not reported] and at 6 months [p<0.01] and 3 years [p value
Characteristics	not reported] follow-up
(acupuncture/control):	
Mean age: 49/45 yrs	
	Frequency of
Sex: all women	depression
Pain duration: 12/12 yrs Total days pain: 4.3/4.5 days per week	significant difference between groups after the 5 th -9 th treatments and at 6 months and 3 years follow-up [all
All other variables	p=0.04]
similar	
Setting: secondary care	
Study type: RCT	
Quality: 1-	

Comments: as He 2004 above

Reference and study design	Participants	Intervention/comparison	Outcome measure	Results/effect size	Conclusions
Johansson K, Bergstrom A, Schroder K, Foldevi M. Subacromial corticosteroid injection or acupuncture with home exercises when treating patients with subacromial impingement in primary carea randomized clinical trial. <i>Fam Pract</i> 2011;28(4):355-65. Sweden	n=117 • 65 in corticosteroid group • 58 in acupuncture group Inclusions: 30-65 yrs old; presented at one of 5 primary health care centres with shoulder pain and a 'typical' history of shoulder impingement; positive Neer impingement test; ≥2 months duration; 3 of 4 of Hawkins- Kennedy impingement sign, Jobe supraspinatus test, Neer impingement sign or painfull arc between 60 and 120° active abduction	Intervention: injection methylprednisolone + local anaesthetic (if requested they could get another injection) <u>Comparator</u> : manual acupuncture (standardised acu-points) + home exercise programme <u>Length of treatment:</u> acupuncture treatment was 2x weekly for 5 weeks (30 min session); <u>Co-interventions:</u> none reported	Pain & shoulder function (Adolfsson- Lysholm shoulder assessment score) Health-related quality of life (EQ-5D) Patients' global assessment of change	No significant differences between two groups with respect to pain and function as measured by the Adolfsson-Lysholm shoulder assessment score No significant differences between two groups with respect to other secondary outcomes (QoL; global assessment)	"Neither treatment was superior in decreasing pain and improving shoulder function" <u>Reviewers' conclusion:</u> Neither treatment was superior, however, cannot exclude selection bias and/or performance bias i.e. baseline characteristics dissimilar, no blinding to allocation
	<u>Exclusions</u> : X-ray findings of malignancy, G-H joint OA, bony spurs/osteophytes	Acupuncture administered by 3 physiotherapists; corticosteroid injection by 3 GPS			

decreasing subacromial		
space; polyarthritis,		
rheumatoid arthritis,		
fibromyalgia; history of		
surgery, fracture or		
dislocation in shoulder;		
history/present		
instability any shoulder		
joint; suspicion of		
frozen shoulder;		
cervical spine		
problems; previous		
ultrasound or		
acupuncture for same		
problem; steroid		
injection; ruptured		
rotator cuff clinically;		
acute subacromial		
bursitis; communication		
difficulty		
Description 400		
Dropouts: 123		
participants randomised		
but 6 developed frozen		
shoulder and were		
excluded, therefore 117		
participants; 26 (22%)		
of theses 117 were lost		
to follow-up		
Follow-up: 12 months		

	Blinding: treatment practitioners (3 GPs and 3 physiotherapists)		
	ITT analysis: those who changed treatment groups but still continued assessments as per protocol		
	Relevant characteristics (steroid vs. acupuncture): Mean age: 50 vs. 51 yrs % women: 27 vs. 26% Duration 2-3 months: 24 vs. 48%		
Study type: RCT	Setting: Primary care		

Study type: RCT

Quality: 1-

Comments: Multi-centre pragmatic RCT; patients and treatment providers not blinded to allocation; 22% lost to follow-up; ITT analysis included those who had changed treatment groups but not other 'drop-outs'; sample size estimation done; 8 participants changed treatment groups (6 from steroid group; 2 from

acupuncture group)

Reference and study design	Studies	Intervention/comparison	Outcome measure	Results/effect size	Conclusions
Nyberg A, Jonsson P, Sundelin G.	N = 20 studies	Interventions: acupuncture, electrotherapy modalities,	Pain	Kleinhenz 1999 (n=52)	"The result of this systematic review indicates contradictory
Limited scientific evidence supports the use of conservative treatment interventions	<u>Total number of</u> <u>patients in the studies:</u> not reported	exercises, mixed modalities, changing posture, functional brace	Function	 acupuncture vs. placebo acupuncture Constant-Murley score significantly improved in 	scientific evidence to support the use of acupuncture for pain and function in SAIS patients."
for pain and function in patients with subacromial	Inclusion criteria: RCTs of patients diagnosed	<u>Length of treatment:</u> variable	<u>Quality scores:</u> Kleinhenz 1999, 9/10	treatment group post-intervention	
impingement syndrome: Randomized control	with subacromial impingement syndrome (SAIS) and/or	Comparison (placebo):	[high] Vas 2008, 8/10 [high]	[p<0.014]; pain intensity significantly higher	
trials.	established signs and symptoms consistent with SAIS;	variable	Johansson 2005, 8/10 [high]	in placebo group at 3 months follow-up [p<0.05]	
Physical Therapy Reviews	conservative treatment* (alone or in combination) vs.	Co-interventions: variable			
2010;15(6):436-52.	any/placebo/no intervention;			Vas 2008 (n=425) single point 	
Sweden				acupuncture + physiotherapy vs. mock-TENS +	
Studies included that were investigating acupuncture: Kleinhenz et al. (1999) , Vas et al. (2008), Johansson et	*interventions other than surgery, pharmacological treatment and steroid injections			 Physiotherapy Constant-Murley score significantly improved [p<0.001] in treatment group 	

al. (2005),	Exclusion criteria: shoulder diagnoses other than SAIS; multiple diagnoses	post-intervention and at 3 month follow-up
	Databases used: Cochrane library, PubMed, CINAHL; English only	Johansson 2005 (n=85) • acupuncture + home exercise programme vs. ultrasound + home exercise programme • no significant
	<u>methodological</u> <u>assessment of studies:</u> as per PEDro scale No meta-analysis	differences between groups on ITT analysis; per protocol analysis acupuncture group better [p=0.045]
	Qualitative ('best- evidence') analysis	
Study type: System	natic review with qualitative analysis	
Quality: SIGN 1++		
Comments: Wide ra	ange of interventions; good search and methodology app	raisal; qualitative analysis appropriate; heterogeneity not formally reported

KNEES

Reference and study design	Studies	Intervention/comparison	Outcome measure	Results/effect size	Notes
Manheimer, E., K. Cheng, et al. (2010). "Acupuncture for peripheral joint osteoarthritis." <u>Cochrane Database of</u> <u>Systematic Reviews(1):</u> CD001977. US, UK, Netherlands, China, Korea, Germany Included studies: 16 RCTs (Christensen 1992; Molsberger 1994; Takeda 1994; Berman 1999; Fink 2001; Haslam 2001; Sangdee 2002; Berman 2004; Stener-Victorin 2004; Tukmachi 2004; Vas 2004; Witt 2005; Scharf 2006; Witt 2006; Foster 2007;	N =16 studies (n = 3498 subjects) Inclusion: RCTs in any language of at least 6 weeks observation; people with osteoarthritis (OA) of 1 or more peripheral joints i.e. knee, hip, or hand; traditional acupuncture compared to a sham, other active treatment or waiting list control group Exclusions: only OA of spine; dry needling/trigger point therapy; laser or electro-acupuncture with no needle insertion; comparison of one form of acupuncture with another	Treatment/procedure: traditional (needle) acupuncture Length of treatment: Short-term = 8 weeks Long-term = 26 weeks Description of comparison (placebo): sham, other active treatment or waiting list control group Co-interventions: diclofenac or placebo tablet in one study	Pain Function Symptom severity	Acupuncture vs. Sham acupuncture (all joints):PainShort-term:Standardized mean difference (SMD)= -0.2895% confidence interval (95%CI): -0.45 to -0.119 trials; 1773 subjects $l^2 = 64\%$ Long-term (6 months) SMD = -0.1095%CI: -0.21 to 0.01 4 trials; 1399 subjects	Sham-controlled trials show statistically significant benefits; however, these benefits are small, do not meet our pre- defined thresholds for clinical relevance, and are probably due at least partially to placebo effects from incomplete blinding. Waiting list-controlled trials of acupuncture for peripheral joint osteoarthritis suggest statistically significant and clinically relevant benefits, much of which may be due to expectation or placebo effects.

Williamson 2007)			$I^2 = 0\%$	
	Databases: Cochrane			
	Central Register of		Function	
	Controlled trials, MEDLINE, and		Function	
	EMBASE		Short-term:	
			SMD = -0.28	
	Methodological		95%CI: -0.46 to -0.09	
	assessment: used the		9 trials; 1829 subjects	
	following criteria (adequate sequence		$I^2 = 69\%$	
	generation, allocation concealment, blinding,			
	incomplete outcome data addressed, free of		Long-term:	
	selective reporting)		SMD = -0.11	
	plus prognostic factors similar at baseline, co-		95%CI: -0.22 to 0.00	
	interventions avoided or similar, compliance		4 trials; 1398 subjects	
	acceptable in all		$l^2 = 6\%$	
	groups, timing of outcome assessment		Symptom severity	
	similar, and intention to		Short-term:	
	treat analysis.			
			SMD = -0.29	
	Random effects model		95%CI: -0.50 to -0.09	
			9 trials; 1767 subjects	
			$l^2 = 74\%$	

	Long-term:
	SMD = -0.11
	95%CI: -0.22 to 0.00
	4 trials; 1398 subjects
	$I^2 = 2\%$
	Acupuncture vs. Sham acupuncture (Knee OA only)
	Pain
	Short-term:
	SMD = -0.29
	95%CI: -0.48 to -0.10
	8 trials; 1773 subjects
	Long-term:
	SMD = -0.10
	95%CI: -0.21 to 0.01
	4 trials; 1399 subjects
	Function
	Short-term:

	SMD = -0.29
	95%CI: -0.49 to -0.08
	8 trials; 1767 subjects
	Long-term:
	SMD = -0.11
	95%CI: -0.21 to 0.00
	4 trials; 1398 subjects
	Symptom severity
	Short-term:
	SMD = -0.29
	95%CI: -0.50 to -0.09
	8 trials; 1767 subjects
	Long-term:
	SMD = not estimable
	4 trials; 1398 subjects
Study type: systematic review with meta-analysis	
-	
Quality: SIGN 1++	

Comments: Well conducted SR; focussed question; good search but only 3 databases; clear inclusion/exclusion criteria; methodological appraisal good; random effects appropriate; tested for heterogeneity

Table of results from Manheimer 2010: statistically significant result

Table: Acupuncture vs. sham acupuncture for knee OA

Outcome	Number of studies	Number of participants	SMD [95%CI]				
Short term (time point ≤3 months & closest to 8 weeks post-randomisation)							
Pain	8	1773	-0.29 [-0.48, -0.10]				
Function	8	1767	-0.29 [-0.49, -0.08]				
Total score	8	1767	-0.29 [-0.50, -0.09]				
Long term (26 weeks after baseline)							
Pain	4	1399	-0.10 [-0.21, 0.01]				
Function	4	1398	-0.11 [-0.22, 0.00]				
Total score	4	1398	Not estimable				

Table: Acupuncture vs. waiting list or other active controls for knee OA

Outcome	Number of studies	Number of participants	SMD [95%CI]
Short term (time point ≤3 months & closest to 8 weeks post-ra	andomisation)		
Pain	8		subtotals only
Acupuncture vs. waiting list	4	615	-0.96 [-1.21, -0.70]
Acupuncture vs. supervised OA education	1	294	-0.53 [-0.76, -0.29]
Acupuncture + physiotherapy vs. physiotherapy	1	218	-0.19 [-0.46, 0.07]
Acupuncture vs. exercise + advice leaflet	1	121	-0.30 [-0.66, 0.05]
Acupuncture vs. supervised exercise	1	120	-0.20 [-0.56, 0.16]
 Acupuncture vs. consultation (physiotherapy as a co- intervention) 	1	623	-0.67 [-0.83, -0.50]
Function	7		subtotals only
Acupuncture vs. waiting list	3	587	-0.93 [-1.16, -0.69]
Acupuncture vs. supervised OA education	1	294	-0.48 [-0.72, -0.25]
Acupuncture + physiotherapy vs. physiotherapy	1	218	-0.17 [-0.44, 0.09]
Acupuncture vs. exercise + advice leaflet	1	121	-0.28 [-0.64, 0.07]
Acupuncture vs. supervised exercise	1	120	-0.13 [-0.49, 0.23]

 Acupuncture vs. consultation (physiotherapy as a co- intervention) 	1	622	-0.60 [-0.76, -0.44]
Total score	7		subtotals only
Acupuncture vs. waiting list	3	581	-0.96 [-1.17, -0.74]
Acupuncture vs. supervised OA education	1	294	-0.52 [-0.76, -0.29]
Acupuncture +physiotherapy vs. physiotherapy	1	218	-0.18 [-0.45, 0.08]
Acupuncture vs. exercise + advice leaflet	1	121	-0.37 [-0.73, -0.01]
Acupuncture vs. supervised exercise	1	120	-0.20 [-0.56, 0.16]
 Acupuncture vs. consultation (physiotherapy as a co- intervention) 	1	622	-0.61 [-0.78, -0.45]
Long term (26 weeks after baseline)	·		
	3	1087	-0.37 [-0.68, -0.06]
Long term (26 weeks after baseline)	3	1087 250	-0.37 [-0.68, -0.06] -0.56 [-0.81, -0.30]
Long term (26 weeks after baseline) Pain	_		
 Long term (26 weeks after baseline) Pain Acupuncture vs. supervised OA education Acupuncture + physiotherapy vs. physiotherapy Acupuncture vs. consultation (exercise based 	1	250	-0.56 [-0.81, -0.30]
 Long term (26 weeks after baseline) Pain Acupuncture vs. supervised OA education Acupuncture + physiotherapy vs. physiotherapy Acupuncture vs. consultation (exercise based physiotherapy as a co-intervention) 	1	250 213	-0.56 [-0.81, -0.30] -0.01 [-0.28, 0.26]
 -ong term (26 weeks after baseline) Pain Acupuncture vs. supervised OA education Acupuncture + physiotherapy vs. physiotherapy Acupuncture vs. consultation (exercise based physiotherapy as a co-intervention) 	1 1 1 1	250 213 623	-0.56 [-0.81, -0.30] -0.01 [-0.28, 0.26] -0.51 [-0.67, -0.35]
 Long term (26 weeks after baseline) Pain Acupuncture vs. supervised OA education Acupuncture + physiotherapy vs. physiotherapy Acupuncture vs. consultation (exercise based physiotherapy as a co-intervention) Function 	1 1 1 3	250 213 623 1083	-0.56 [-0.81, -0.30] -0.01 [-0.28, 0.26] -0.51 [-0.67, -0.35] -0.36 [-0.55, -0.18]

Total score	3	1083	-0.38 [-0.62, -0.15]
Acupuncture vs. supervised OA education	1	250	-0.46 [-0.71, -0.20]
Acupuncture + physiotherapy vs. physiotherapy	1	209	-0.12 [-0.39, 0.15]
Acupuncture vs. consultation (exercise based physiotherapy as a co-intervention)	1	624	-0.52 [-0.68, -0.36]

Reference and study design	Participants	Intervention/comparison	Outcome measure	Results/effect size	Conclusions
Miller E, Maimon Y, Rosenblatt Y, Mendler A, Hasner A, Barad A, et al. Delayed Effect of Acupuncture Treatment in OA of the Knee: A Blinded, Randomized, Controlled Trial. <i>Evid</i> <i>Based Complement</i> <i>Alternat Med</i> 2009.	 55 participants treatment arm = 28 control arm = 27 Inclusions: ≥45 yrs; diagnosis of OA knee ≥6 months; moderate-severe pain most days in last month for which analgesics were used for at least 1 month Exclusions: intra-articular steroid injection into knee(s) within 4 weeks; severe unstable chronic illness e.g. CHF, CRF, cancer 	Intervention: acupuncture needles placed in points selected by team of TCM practitioners (see full paper for details); needles in place for 20mins and manually manipulated every 5mins Comparison: sham acupuncture (no insertion into skin) at same points as in treatment group at same frequency Length of treatment: twice weekly for 8 weeks	Knee Society Score (KSS) [acupuncture vs. sham] • total score • pain score • function score Patient satisfaction [acupuncture vs. sham]	 <u>8 weeks:</u> 61.6 vs. 56.8; p=0.15 23.7 vs. 24.4; p=0.7 65 vs. 59.7; p=0.23 <u>12 weeks:</u> 63.54 vs. 53.6; p=0.036 24.0 vs. 21.1; p=0.31 67.4 vs. 54.7; p=0.01 4.87 vs. 3.75; p=0.005 	"Adjunctive acupuncture seems to provide some added improvement to standard care in elderly patients with OA of the knee." <u>Reviewer's conclusion:</u> Acupuncture added to "standard care" may improve total knee score and knee function at 12 weeks after commencement of therapy but not at 8 weeks. However, cannot rule out bias or the effect of co- intervention, as this is poorly reported.

Dropouts: 25%	Co-interventions: "standard therapy (e.g. NSAIDs)	Adverse effects		
10 during treatment (18%)	NOAIDS)		None reported	
[4 in acupuncture group & 6 in control]				
4 lost during follow-up (7.7%)				
[3 in acupuncture group & 1 in control]				
Follow-up: 12 weeks				
Blinding: reported as being "applied successfully"				
<u>Relevant</u> <u>characteristics:</u> Mean age: 70.3yrs				
[acupuncture], 72.2yrs [control]				
Sex: 75% women [acupuncture], 63% [control] Stage of				
disease: not reported Co-morbidity: not				

	reported						
	Secondary care						
Study type: RCT							
Quality: SIGN 1-							
	Comments: Small study; possible confounders not reported; co-intervention not reported clearly; no controls of therapist behaviour e.g. time spent, communication; high drop-out rate; drop-outs may be different from completers i.e. KSS function score lower						

PAIN

Reference and study design	Studies	Intervention/comparison	Outcome measure	Results/effect size	Conclusions
Hopton A, MacPherson H. Acupuncture for chronic pain: is acupuncture more than an effective placebo? A systematic review of pooled data from meta- analyses. Pain pract 2010;10(2):94-102.	N= 8 systematic reviews See table below for more details Inclusion: systematic reviews of acupuncture and chronic pain (knee, back, head) in English with meta-analyses and statistically pooled data	Intervention: Acupuncture Comparison: "Sham" acupuncture (variable methods ¹⁵) Length of treatment: for this review, defined as: Short-term = <3 months Long-term = ≥3 months	Pain	Knee pain onlyKwon 2006• Short-term• N=2 studies (264 subjects)• SMD = 0.24, 95% Cl: 0.01 to 0.47Bjordal 2007 All short-term	"The meta-analyses of all recent systematic reviews of acupuncture for the most commonly occurring chronic pain conditions show that there is consistent evidence that acupuncture is more effective than sham acupuncture for chronic osteoarthritis of the knee and headache in both the short term and longer term."
Studies included: Furlan 2005; Manheimer 2005; Kwon 2006; Bjordal 2007; Manheimer 2007; White 2007; Davis 2008; Sun 2008	Exclusion: reviews of shoulder, neck, elbow or leg pain, myofascial trigger point pain, chronic pain from RA, circulatory disorders, cancer or other terminal illness; injection of substances alone e.g. bee venom	No co-interventions reported		 Manual acupuncture N=4 studies (746 subjects) WMD = 1.3, 95% CI: -2.7 to 4.7 Electroacupuncture N=3 studies (242 subjects) WMD = 21.9, 95% CI: 17.3 to 25.3 	"However, the results for back pain are mixed." <u>Reviewer's conclusion:</u> Overall, the evidence from 4 good quality systematic reviews show that acupuncture reduces pain compared

¹⁵ including superficial insertion of needles at inappropriate sites and the use of blunt devices to apply pressure without penetration of skin

Databases: Medline, Allied & Complementary Medicine database, Cochrane library, Web of Science, authors' database and reference list (2005- 2008).	Manheimer 2007 Short-term • N=6 (1636 subjects) • SMD = 0.35, 95% Cl: 0.15 to 0.55 Long-term	to 'sham' acupuncture both in the short- and long-term [NB: except for the manual acupuncture 'arm' of the Bjordal study]. However, the effect
Methodological assessment: based on 14 questions derived from the Oxman and Guyatt index and the AMSTAR tool	 N=3 (1304 subjects) SMD = 0.13, 95% CI: 0.01 to 0.24 White 2007 Short-term 	size is small with lower confidence limits near zero.
No pooling of results from individual systematic reviews	 N=5 (1334 subjects) WMD = 1.54, 95% CI 0.49 to 2.60 Long-term N=3 (1178 	
Study type: Systematic review of systematic revi	subjects) • WMD = 0.54, 95% CI 0.05 to 1.04	
Study type: Systematic review of systematic revi	ews	

Comments: Selected reviews that contained pooled data for meta-analyses from **high-quality trials** that compare sham and true acupuncture for specific, common pain conditions. Well conducted search and methodological assessment. Qualitative analysis of results appropriate. Each SR formally assessed the internal validity of each study, applied strict inclusion & exclusion criteria, and tested for heterogeneity. Three of the 4 knee studies conducted a sensitivity analysis and considered publication bias.

Reference	Total Number Studies Reviewed	Number Trials Pooled with Sham Acupuncture (Number Pooled Participants)	Time Point Measured (Outcome)	Favors Acupuncture or Not	Standardized Mean Difference (SMD), Welghted Mean Difference (WMD), or Relative Risk (RR), 95% Confidence Interval (CI)
Back pain					
Furian et al.15	35	4 (314)	Short term (pain)	Yes	WMD = 10.21, 95% CI 5.44 to 14.99
		2 (154)	Long term (pain)	No	WMD = 5.74, 95% CI -3.25 to 14.72
Manheimer et al.16	33	4 (343)	Short term (pain)	Yes	SMD = 0.54, 95% CI 0.35 to 0.73
		4 (247)	Long term (pain)	Yes	SMD = 0.61, 95% CI 0.21 to 1.01
Knee pain					
Kwon et al. ¹⁷	18	2 (264)	Short term (pain)	Yes	SMD = 0.24, 95% CI 0.01 to 0.47
Bjordal et al. ¹⁶	36	4 (746)	Short term (pain)	No (manual acupuncture)	WMD = 1.3, 95% CI -2.7 to 4.7
-		3 (242)	Short term (pain)	Yes (electro acupuncture)	WMD = 21.9, 95% CI 17.3 to 25.3
Manheimer et al. 19	11	6 (1,636)	Short term (pain)	Yes	SMD = 0.35, 95% CI 0.15 to 0.55
		3 (1,304)	Long term (pain)	Yes	SMD = 0.13, 95% CI 0.01 to 0.24
White et al. ²⁰	13	5 (1,334)	Short term (pain)	Yes	WMD = 1.54, 95% CI 0.49 to 2.60
		3 (1,178)	Long term (pain)	Yes	WMD = 0.54, 95% CI 0.05 to 1.04
Head ache		- (),,			
Davis et al.21	8	5 (838)	During treatment (headache days per month)	No	WMD = 2.93, 95% CI -1.64 to 7.49
	-	4 (723)	Long term (headache days per month)	Yes	WMD = 1.83, 95% CI 0.64 to 3.01
Sun et al. ²²	31	14 (1,790)	Short term (headache response rate)	Yes	RR: 1.19, 95% CI = 1.08 to 1.30
	21	2 (428)	Long term (headache response rate)	Yes	RR: 1.22, 95% CI = 1.04 to 1.43

Table 2. Summary of Results:—Acupuncture vs. Sham Controls for Chronic Pain

Reference and study design	Studies	Intervention/comparison	Outcome measure	Results/effect size	Conclusions
Madsen MV, Gotzsche PC, Hrobjartsson A. Acupuncture treatment for pain: systematic review of randomised clinical trials with acupuncture, placebo acupuncture, and no	N=13 studies (3025 subjects) <u>Inclusion criteria:</u> all trials labelled "acupuncture"; any	Intervention: acupuncture Length of treatment: 1 day to 12 weeks	Pain	Pooled results <u>Acupuncture vs.</u> <u>placebo acupuncture</u> (see fig 1 below):	"We found a small analgesic effect of acupuncture that seems to lack clinical relevance and cannot be clearly distinguished from bias. Whether needling at
acupuncture groups. Bmj 2009;338:a3115.	placebo interventions used by authors e.g. non-penetrating needles, insertion into	<u>Comparison:</u> both a placebo acupuncture and a no acupuncture control		SMD = -0.17 (95%Cl: -0.26 to -0.08)	acupuncture points, or at any site, reduces pain independently of
Denmark	non-acupuncture points; pain measured by VAS or another scale; two control	group		13 trials*; 3025 subjects	the psychological impact of the treatment ritual is unclear."
Included studies: Melchart 2005; Linde 2005; Lin 2002; Sprott 1993; Fanti 2003; Wang 1997; Witt 2005; Scharf 2006; Foster	<u>Exclusion criteria:</u> TENS, manual	<u>Co-interventions</u> : all patients were supplied with standard care which was analgesics in 13 trials and physiotherapy in 5		I ² = 36% Funnel plot: symmetrical with clear peak (data not reported)	<u>Reviewer's</u> <u>conclusions:</u> Both meta-analyses show a statistically significant benefit with regards to
2007; Molsberger 2002; Brinkhaus 2006; Leibing 2002; Kotani 2001	acupressure; different co-interventions in each group			*one trial excluded as an outlier [Kotani 2001] i.e. % weight = 0	pain and moderate degree of heterogeneity. Whether this effect is clinically significant is debatable, however, if it reflects a
Relevant to report: Witt 2005 (OA knee); Scarf	<u>Databases:</u> Cochrane library, Medline, EMBASE, Biological			Placebo acupuncture	true effect then it is small.

	Alextresite a LD LT			
2006 (OA knee); Foster	Abstracts, and PsycLit		vs. no acupuncture	
2007 (OA knee)			(see fig 2 below)	
	Assessment of bias:			
	adequate allocation		SMD = -0.42	
	concealment; patients		(050/ Ch. 0.00 to 0.00)	
	were blinded; drop-outs		(95%CI: -0.60 to -0.23)	
	<15% [if all 3 present		12 triale: 2025 aubicate	
	then low risk of bias];		12 trials; 3025 subjects	
	funnel plot to assess		$l^2 = 66\%$	
	small sample size bias		1 = 00 /8	
			Funnel plot: broad peak	
			as large trials reported	
	Meta-analysis		both large and small	
			effects of placebo;	
			small trials tended to	
			report small effects	
	Fixed or variable			
	effects: "used a random			
	effects model if			
	heterogeneity		Individual results (All	
	neterogeneity		OA knee)	
	existed (P<0.10) and a			
	fixed effect model		Acupuncture vs.	
	otherwise."		placebo acupuncture	
	otherwise.			
			M/# 2005	
			<u>Witt 2005</u>	
			0.52(0.80 to 0.22)	
			-0.52 (-0.80 to -0.23)	
			Scharf 2006	
			-0.13 (-0.28 to 0.02)	

			<u>Foster 2007</u> -1.66 (-2.34 to -0.98)	
			Placebo acupuncture vs. no acupuncture	
			<u>Witt 2005</u> -0.68 (-1.02 to -0.34)	
			<u>Scharf 2006</u> -0.42 (-0.58 to -0.27)	
			<u>Foster 2007</u> -0.21 (-0.47 to 0.06)	
Study type: Systematic	review with meta-analys	is	-0.21 (-0.47 10 0.00)	
Quality: SIGN 1-				

Comments: Due to moderate levels of statistical heterogeneity i.e. $I^2 = 25-75\%$, probably not appropriate to conduct a meta-analysis. In addition, considerable heterogeneity is present in the populations, treatments and outcome measures. The results need to be interpreted in this light.

	Acu	ipu nct u	re	Placebo	acupu	n ctu re			
Trial	Mean	SD	No	Mean	SD	No	Standardised mean difference (95% Cl)	Weight (%)	Standardised mean difference (95% CI)
Brinkhaus ^{w11}	34.5	28.5	140	43.7	29.8	70		9.3	-0.32 (-0.61 to -0.03)
Fanti ^{w5}	2.0	1.3	10	2.8	1.6	10		1.0	-0.53 (-1.42 to 0.37)
Foster ^{w9}	6.38	4.1	113	5.98	4.3	115	_ _	11.5	0.09 (-0.16 to 0.35)
Kotani ^{w13}	2.5	2.3	23	5.6	1.2	23		0	-1.66 (-2.34 to -0.98)
Leibing ^{w12}	-2.7	2.2	35	-2.1	2.2	40		3.7	-0.27 (-0.73 to 0.19)
Lin ^{w3}	30.6	23.5	50	34.5	23.5	25		3.4	-0.16 (-0.65 to 0.32)
Linde ^{w2}	3.7	2.0	138	3.6	2.1	78	_	10.0	0.05 (-0.23 to 0.33)
Melch art ^{w1}	2.9	1.6	119	3.1	1.7	58		7.9	-0.12 (-0.44 to 0.19)
Molsberger ^{w10}	26.0	21.0	58	36.0	19.0	58	_ _	5.7	-0.50 (-0.87 to -0.13)
Scharf ^{w8}	3.0	2.3	315	3.3	2.4	358		33.7	-0.13 (-0.28 to 0.02)
Sprott ^{w4}	6.9	5.6	10	7.9	5.7	10		1.0	-0.17 (-1.05 to 0.71)
Wang ^{w6}	44.5	24.5	50	48.0	22.0	25		3.4	-0.15 (-0.63 to 0.33)
Witt ^{w7}	24.4	16.9	145	33.2	17.1	73		9.5	-0.52 (-0.80 to -0.23)
Total (95% CI)			1206			943	•	100.0	-0.17 (-0.26to -0.08)
Test for heterog	en eity:	$\chi^2 = 17.2$	23, df=1	1,P=0.10), I ² =36	%	-2 -1 0 1 2		
Test for overall									
							Favours Favours placeb acupuncture acupunctur		

Fig 1| Meta-analysis of acupuncture versus placebo acupuncture

	Placebo	acupu	ncture	No ad	upunci	ture			
Trial Mean SD No	No	Mean	SD	No	Standardised mean difference (95% Cl)	Weight (%)	Standardised mean difference (95% CI)		
Brinkhaus ^{w11}	43.7	29.8	70	58.6	25.1	74		9.9	-0.54 (-0.87 to -0.21)
Fanti ^{w5}	2.8	1.6	10	2.7	1.4	10		3.5	0.06 (-0.81 to 0.94)
Foster ^{w9}	5.98	4.3	115	6.86	4.2	105		11.2	-0.21 (-0.47 to 0.06)
Kotani ^{w13}	5.6	1.2	23	6.3	1.7	24		0	-0.47 (-1.05 to 0.11)
Leibing ^{w12}	-2.1	2.2	40	-1.0	1.7	39	_	7.9	-0.55 (-1.00 to -0.10)
Lin ^{w3}	34.5	23.5	25	33.9	18.3	25		6.4	0.03 (-0.53 to 0.58)
Lin de ^{w2}	3.6	2.1	78	5.6	2.1	66	_ 	9.7	-0.95 (-1.29 to -0.60)
Melch art ^{w1}	3.1	1.7	58	4.6	1.5	63		9.1	-0.93 (-1.31 to -0.56)
Molsberger ^{w10}	36.0	19.0	58	39.0	21.0	58		9.4	-0.15 (-0.51 to 0.22)
Scharf ^{w8}	3.3	2.4	358	4.3	2.3	309		13.2	-0.42 (-0.58 to -0.27)
Sprott ^{w4}	7.9	5.7	10	7.4	4.5	10		3.5	0.09 (-0.78 to 0.97)
W an g ^{w6}	48.0	22.0	25	44.0	32.0	26		6.4	0.14 (-0.41 to 0.69)
Witt ^{w7}	33.2	17.1	73	44.9	17.2	67	_ 	9.8	-0.68 (-1.02 to -0.34)
Total (95% CI)			943			876	•	100.0	-0.42 (-0.60 to -0.23)
Test for heterog I ² =66%	geneity:	τ ² =0.06	5, χ ² =32	.51, df=1	1,P<0.0	001,	-2 -1 0 1 2		
Test for overall	effect: z	=4.39,	P<0.001				Favours placebo Favours no acupuncture acupuncture	-	

Fig 2| Meta-analysis of placebo acupuncture versus no acupuncture