

Reference: 20230545

13 February 2024

T Murray fyi-request-24983-92b93a0b@requests.fyi.org.nz

Dear T Murray,

Thank you for your Official Information Act request, received on 1 December 2023. You requested the following:

Re your new Ministers:

Hon Nicola Willis - Minister of Finance, Minister for Public Service Hon David Seymour - Associate Minister of Finance, Minister for Regulation Hon Shane Jones - Associate Minister of Finance, Minister for Regional Development Hon Chris Bishop - Associate Minister of Finance, Minister for Infrastructure

I would like to request the following information regarding your new Ministers: The date, time and location of your initial meeting with the new Ministers for your department; A list of attendees at this meeting The cost of any flights and accommodation for staff who reside outside of wellington to attend this meeting Any documentation provided at the meeting All notes (including handwritten notes) taken at the meeting by department staff; A copy of any emails sent by department attendees or all staff communications regarding the meeting with the new Ministers.

On 17 January 2024, Treasury extended the time limit on the time required to complete the request by 15 working days.

Information being released

Please find enclosed the following documents:

Item	Date	Document Description	Decision
1.	18 December 2023	Details of Initial Meetings with New Ministers	Release in full
2.	24 November 2023	Slide Pack: Briefing to the Incoming Finance Minister – Economic and Fiscal Context	Release in full
3.	30 November 2023	Slide Pack: Introductory Meeting for Infrastructure	Release in part
4.	30 November 2023	Slide Pack: Meeting with the Minister for Regulation	Release in full

I have decided to release the relevant parts of the documents listed above, subject to information being withheld under the following sections of the Official Information Act, as applicable:

- section 9(2)(f)(iv) to maintain the current constitutional conventions protecting the confidentiality of advice tendered by Ministers and officials,
- section 9(2)(i) to enable the Crown to carry out commercial activities without prejudice or disadvantage, and,
- section 9(2)(j) to enable the Crown to negotiate without prejudice or disadvantage.

Information publicly available

The following information is also covered by your request and is publicly available on the Treasury website:

Iten	Date	Document Description	Website Address
5.	24 November 2023	Briefings to Incoming Ministers	Briefings to incoming ministers The Treasury New Zealand

Accordingly, I have refused your request for the documents listed in the above table under section 18(d) of the Official Information Act, as the information requested is or will soon be publicly available.

Some relevant information may been removed from documents listed in the above table and should continue to be withheld under the Official Information Act, on the grounds described in the documents.

Please note that this letter (with your personal details removed) and enclosed documents may be published on the Treasury website.

This reply addresses the information you requested. You have the right to ask the Ombudsman to investigate and review my decision.

Yours sincerely

Reubhan Swann

Manager, Office of the Secretary

OIA 20230545 Table of Contents

1.	Details of Initial Meetings with New Ministers	1
2.	Slide pack Briefing to the Incoming Finanace Minister	2
3.	Slide pack for the Minister for Infrastructure - November 2023	36
4.	Slide pack for the Minister for Regulation - November 2023	60

IN-CONFIDENCE

Minister	Date / Time	Location	Treasury Attendees	Cost of flights and accommodation	Documentation provided	Notes	Emails sent by department attendees regarding the meeting
Hon. Nicola Willis	24 November 2023 at 3pm	Treasury Office	Dr. Caralee McLiesh, Secretary of the Treasury and Andrew Rutledge, Director Office of the Secretary	N/A	Finance BIM, Fiscal context slides	No notes	No emails
Hon. David Seymour	30 November 2023 at 13:15pm	Executive Wing, Beehive	Dr. Caralee McLiesh, Secretary of the Treasury and James Beard, Deputy Secretary Macroeconomics and Growth	N/A	Regulation BIM, Regulation BIM Slides, Finance BIM, Fiscal context slides	No notes	No emails
Hon. Shane Jones	12 December 2023 at 12:30pm	Minster Jones' Office	Dr. Caralee McLiesh, Secretary of the Treasury, Struan Little, Deputy Secretary Budget and Public Services and Leilani Frew, Deputy Secretary Financial and Commercial	N/A	Finance BIM. Fiscal context slides	No notes	No emails
Hon. Chris Bishop	30 November 2023 at 1:15pm	Executive Wing, Beehive	Dr. Caraless McLeish, Secretary of the Treasury, Leilani Frew, Deputy Secretary Financial and Commercial, Chris Chapman, Financing, Infrastructure and Urban Development	N/A	Infrastructure BIM, Infrastructure BIM Slides, Finance BIM, Fiscal Context Slides	No notes	No emails

20230545 TOIA Binder ltem 2
Page 2 of 68





Briefing to the Incoming Finance Minister

Economic and Fiscal Context

24 NOVEMBER

Purpose and contents of this briefing

The purpose of this briefing is to support your early engagements with the Treasury. It sets out the Treasury's view on New Zealand's economic and fiscal context, including some of the key policy issues you will likely grapple with. It is intended to provide context for subsequent, more detailed conversations between you and the Treasury. We are ready to provide advice on these, and other topics.

While New Zealand's economy and public finances have performed well in recent decades, New Zealand has incurred significant costs in responding to a series of recent shocks. Unwinding current macroeconomic imbalances and restoring fiscal sustainability, while addressing New Zealand's structural challenges and making the most of available opportunities, will require complex choices and prioritisation.

The Treasury is ready to brief you in more detail on these issues, and on your Government's priorities, including your first 100 days.

Page	Section
3 - 6	Section 1: Summary
7 - 15	Section 2: Economic and fiscal assessment
16 - 21	Section 3: Key policy issue #1 - delivering fiscal sustainability
22 - 27	Section 4: Key policy issue #2 - building growth and resilience
28 - 33	Section 5: Key policy issue #3 - improving government performance

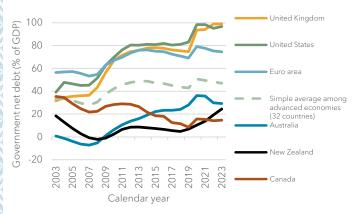
20230545 TOIA Binder

SECTION 1

Summary

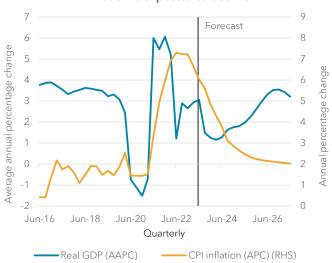


Figure 1: New Zealand's net public debt remains low, but has been increasing



Source: IMF, World Economic Outlook October 2023. Data for 2023 (and 2022 for some countries) are IMF estimates.

Figure 2: GDP growth is forecast to be low and inflation is expected to decline



The economic and fiscal situation will be challenging over 2024

Macroeconomic and fiscal restraint is needed

Sustainable fiscal policy is important for supporting economic performance and providing the public services that New Zealanders expect. As a small open economy vulnerable to external shocks and natural disasters New Zealand needs to retain a large buffer for emergencies.

New Zealand's net public debt remains low by international standards but has been rising over recent years (Figure 1). While the level of debt is currently not significantly impacting New Zealand's economic performance, resilience, or wider living standards, fiscal policy has been contributing to recent excess demand pressures in the economy.

Moreover, current spending exceeds current revenues. The Treasury estimates much of this gap is structural, reflecting a mix of short and long-term drivers. Long-term pressures such as demographics and climate change are being felt now, and finance costs have increased. A substantial fiscal consolidation is required to bring revenue and expenses back into balance and support fiscal sustainability, while also supporting monetary policy to bring inflation back into the target range.

The New Zealand economy has entered a period of slow growth in response to tighter monetary policy necessary to tackle inflation, and other economic headwinds such as slower global growth (Figure 2). The outlook is for the Official Cash Rate to remain around current levels for some time, for low growth to persist through the coming year, unemployment to rise somewhat, and inflation and the current account deficit to decline.

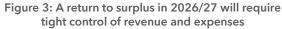
Responsible fiscal management is central to New Zealand's prosperity

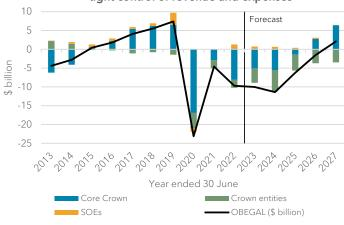
Given heightened levels of uncertainty globally, a strong Government commitment to preserving medium to long term fiscal sustainability, while maintaining sufficient space for prudent investment and closing infrastructure gaps, is critical for New Zealand's economic prosperity.

The integrity of the Government's commitment to fiscal sustainability depends on the strength of the institutions that support it. The Public Finance Act 1989 (PFA), and its principles of responsible fiscal management have underpinned New Zealand's strong fiscal performance over recent decades.

The Treasury has identified further opportunities to improve the public finance, investment and regulatory management systems in ways that would strengthen decision making across the public sector, deliver better value for money and increase public sector productivity.

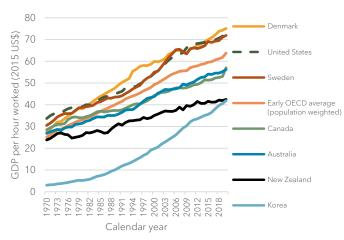
These systems will also need to be sufficiently flexible to adapt to changes in New Zealand society such as population aging, technological change, and evolving household structures, as well as changing geopolitics, economic shocks and climate change.





Source: The Treasury, Pre-election Economic and Fiscal Update 2023

Figure 4: New Zealand's productivity has lagged other developed countries



Source: New Zealand Productivity Commission based on OECD data. Early OECD countries are defined as those who joined the OECD prior to 1975.

A clear economic and fiscal strategy will create a strong base for growth

A return to surplus is a key fiscal commitment...

On balance, the Treasury recommends prioritising a return to surplus in 2026/27 at the latest. Such an objective would send a clear signal of the Government's commitment to responsible economic and fiscal management. It would support monetary policy to lower inflation, and higher government saving will also contribute to narrowing the current account deficit. Moreover, making early consolidation progress would help address structural expense pressures and increase flexibility should a further shock hit the economy.

Achieving such a target while delivering the 100-day plan and wider policy programme will require a sustained programme of work sequenced over the Parliamentary term. The Treasury recommends that the programme focus on:

- · Creating fiscal space sufficient to fund Government commitments and the return to surplus.
- Orienting government to prioritise tight fiscal discipline and continuously improve value for money.

Securing a return to surplus in 2026/27 will require significant effort to constrain new spending, reduce current expenditure, and increase revenue. Collective ownership through Cabinet leadership and a culture of fiscal discipline, supported by robust institutional settings, will need to be a key focus. Ministers will need to consider how best to balance taking decisive action early to set a tone, with the need to sequence change across the term and manage impacts on services and infrastructure performance.

...alongside measures to lift growth, resilience and living standards

An economic strategy, complementing the fiscal strategy, will set a clear direction for the public and private sector to work together.

The Treasury has identified the following priorities for lifting New Zealand's productivity, resilience and living standards:

- Strengthening the business environment.
- Building human capability.
- Strengthening global connectivity and enhancing our economic security.
- Adapting to climate change whilst enabling a low emissions transition.

Creating an environment that is conducive to innovation and high-quality investment, including in infrastructure, will be key to positioning New Zealand to respond to emerging trends and opportunities in ways that lift long-term economic performance and deliver better outcomes for all New Zealanders.

New Zealand also must address the challenges & opportunities of a changing world

New Zealand faces some longstanding challenges for living standards...

...while we

navigate the

effects of global

mega-trends...



Low productivity

Labour productivity, capital intensity and income are all low in New Zealand, relative to comparable countries.



International connections

New Zealand's international connectivity in terms of investment, trade, and absorption of ideas is relatively low.



Student achievement

Student achievement is declining and will exacerbate intergenerational disadvantage and inhibit productivity growth.



Housing affordability

Housing affordability is among the worst in OECD, creating pressure on households and distorting investment flows.



Climate change

We are already bearing the costs of changing weather patterns. We must ensure we are prepared for and resilient to future climate change, while continuing to transition to a low-emissions economy.



Demographic change

Global population trends are diverging. In New Zealand, the population is aging and changing in ethnic composition. This is set against increasing expectations of the quality of service in areas like health (including mental health)



Technological change

The shift towards services and technological change, including the emergence of Artificial Intelligence, presents new paths to prosperity, but also risks to social cohesion and security. Innovations will change how we work, and the skills society needs.



Geopolitical change

A new era of great power rivalry is underway that suggests a less benign environment for New Zealand. This includes significant risks to the rules-based international order that underpins our participation in the global economy.

...but there are significant opportunities for us to seize.



Improving market and infrastructure settings and maintaining up-to-date and well-performing regulatory systems can give firms more confidence to invest, innovate and grow.



Growth and diversification of trade can present new economic opportunities, build supply chain resilience, and support the transition to a lower-emissions economy.




A skilled and adaptable workforce that enables technological diffusion and innovation can boost productivity and improve sustainability. Increasing the skills of the labour force can also lift living standards.



Improving policy settings can help build an economy that is better prepared for shocks and the physical impacts of climate change and allow us to take up opportunities. 20230545 TOIA Binder Item 2
Page 8 of 68

SECTION 2

Economic and fiscal assessment



The New Zealand economy has delivered higher incomes over the last thirty years

As outlined in the Treasury's Wellbeing report, life in New Zealand has improved in many ways over the past twenty years

Improvements in New Zealand's infrastructure, institutions and economy have delivered many benefits. Compared to past generations, New Zealanders are healthier, have higher incomes and are better educated. We enjoy very clean air, strong relationships, high life satisfaction and have a relatively high level of social cohesion and trust in one another.

However, New Zealand performs worse than other developed nations in areas such as rental housing affordability and mental health. There are also large differences in wellbeing within New Zealand, with New Zealand performing worse on wellbeing for children and young people. The lower wellbeing of young people is particularly important for Māori and Pacific Peoples, two groups with lower average wellbeing and younger age profiles. We have also seen declining achievement among school students as measured by international surveys, and there are concerns about some aspects of our natural capital, such as the quality of rivers and drinking water.

New Zealand's income growth has outperformed the OECD median since the late 1990s

New Zealand's per capita income growth has been supported by labour productivity growth, an increasing share of the population in employment and a high terms of trade.

The latter two drivers have seen income growth exceed the OECD median, despite labour productivity growth slowing over this period (Figure 5).

However, the level of economic output and income per capita continues to lag our OECD peers (Figure 6). New Zealand's labour productivity is below the top half of the OECD average. And while incomes have increased overall, incomes are lower for certain groups (including Māori and Pacific people, people of Middle Eastern, Latin American or African ethnicity, sole parents, and people living alone).

Looking ahead, some of the past contributions to income growth may not be replicated, or at least not to the same extent. Labour utilisation is already high relative to most OECD countries (although further gains could come from reducing underutilisation in the labour market, particularly for females). The increasingly fragmented global environment may limit the potential for ongoing gains in the terms of trade.

Increasing productivity will be critical to drive future gains in living standards. While income is not the sole determinant of living standards, the ability to fund public services and institutions, invest in infrastructure and preserve the natural environment all depend on the economy performing well.

Figure 5: New Zealand's income growth has outperformed the OECD median since the late 1990s

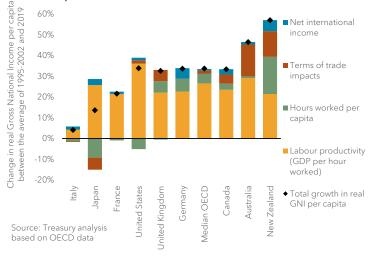


Figure 6: Economic output and income per capita lags our OECD peers



Source: The Treasury. Gross National Income, shown in the charts above, measures the total income of all residents within a territory. It captures income from domestic production (GDP), plus changes in income from movements in export and import prices (terms of trade gains) and net international income (such as net interest payments to non-residents).

New Zealand's fiscal performance has improved since the 1980s but fiscal headwinds are already here

Figure 7: Following fiscal stress in the 1980s and 1990s governments restored fiscal buffers

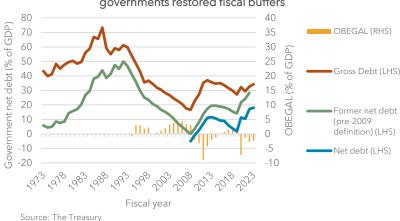
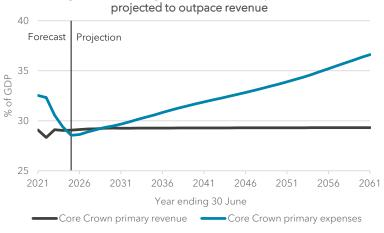


Figure 8: Following historical trends, expenses are projected to outpace revenue



Source: The Treasury

After a period of fiscal stress in the 1980s and early 1990s, governments reduced debt and built fiscal buffers

Through the 1970s and 1980s, the New Zealand government accumulated large quantities of debt, that eventually put pressure on fiscal sustainability. Since then, successive Governments undertook significant fiscal consolidation (Figure 7). Lower levels of government debt and a stronger Crown balance sheet have reduced the need to react sharply to shocks and lowered the risk premium in interest rates.

The building of fiscal buffers was supported by legislative changes to orient fiscal policy around medium-term sustainability and require transparent reporting of the Government's finances.

As a result, the Government has been in a better position to provide support to the economy through a range of economic shocks and natural disasters, while still maintaining a sound fiscal position.

In order to form a judgement on the prudent level of debt, the Treasury seeks to determine the maximum level at which debt can be stabilised, while still accommodating an allowance for shocks and investment. These assessments evolve through time in response to changing factors, such as interest rates or growth. Our current recommendation is for a ceiling of net debt of 30% of GDP. This ceiling retains headroom for shocks.

Long-term challenges and more frequent shocks are likely to put increasing pressure on public finances

Demographic, climate and geopolitical changes present challenges to New Zealand's public finances. Already, gross New Zealand Superannuation costs have increased from 4.6% of GDP in 2011/12 to 5.0% of GDP in 2022/23 and are forecast to rise to 5.4% in 2026/27. Weather-related events such as Cyclone Gabrielle are increasing in frequency. In addition, New Zealand is exposed to a very high level of risk from its natural environment. Lloyd's, the insurance marketplace, assesses New Zealand as having the second-highest risk of annual losses in the world, behind Bangladesh and ahead of Japan.

The 2021 Long Term Fiscal Statement illustrated that at historic rates and policy settings, New Zealand's core Crown expenditure will significantly outpace revenue over coming decades (Figure 8). The most significant spending pressures come from a combination of healthcare and NZ Superannuation.

Taken together, these imply a need for strong prioritisation and a focus on value for money in order to maintain medium-term fiscal sustainability.

A strong government balance sheet has buffered New Zealand through recent shocks

New Zealand has recovered strongly from the COVID-19 pandemic...

The onset of the COVID-19 pandemic generated a historic contraction in GDP, but the economy quickly recovered and then exceeded pre-pandemic activity levels. The unemployment rate fell to a historical low of 3.2% in the December 2021 quarter. New Zealand's GDP growth has outpaced that of many other advanced economies since the beginning of the pandemic (Figure 9).

The economic recovery was underpinned by the public health response to the pandemic, together with large-scale monetary and fiscal policy measures, which supported high rates of employment.

...but the Government incurred significant costs...

As a result of the size of fiscal policy measures, New Zealand's public debt increased at a faster rate than in most other countries (Figure 10). Between 2019 and 2023, the IMF estimates that New Zealand's government net debt increased by 18% of GDP, compared with a 4% increase for the average advanced economy. The fiscal impacts of the North Island Weather Events (NIWE) has added to debt in 2023 and will continue to do so over coming years.

Finance costs increased from a recent low of \$1.9 billion in 2020/21 to \$6.6 billion in 2022/23 reflecting both higher debt and interest rates.

Nevertheless, New Zealand's debt remains low relative to other advanced economies. The average government debt among advanced economies in 2023 was 47% of GDP, compared with 24% for New Zealand.

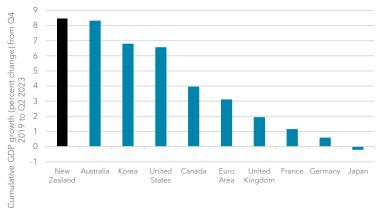
While there is uncertainty about explicit and implicit risks, particularly in the context of more frequent weather events and a more volatile global environment, the Crown balance sheet continues to have significant resilience and flexibility to respond to future events. However, retaining this buffer requires the OBEGAL deficit to be reduced.

... and economic imbalances have emerged

The combination of relatively strong growth alongside domestic and international supply constraints, has resulted in demand in the New Zealand economy exceeding its productive capacity.

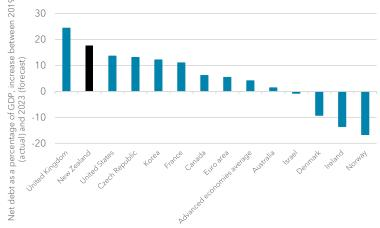
The resulting excess demand has contributed to high inflation and a large current account deficit (exacerbated by the international spill-overs from Russia's invasion of Ukraine). Some temporary factors have also contributed to the current account deficit, including the impact of COVID-related border closures on tourism and international education exports.

Figure 9: New Zealand's GDP growth exceeded many other advanced economies since the beginning of the pandemic



Source: IMF GDP data - real, seasonally adjusted.

Figure 10: New Zealand's net debt as a percentage of GDP has increased more than most other advanced economies since 2019



Source: The Treasury using IMF data. Advanced economies average is a simple average across 32 advanced economies.

Expenses have outgrown revenue in recent years

Core Crown expenditure was recently at a multi-decade high...

Core Crown expenses averaged about 30% of GDP between 1993/94 and 2018/19 but have grown sharply in the wake of the pandemic, peaking at around 35% in 2021/22 before falling back to about 32% last year (Figure 11). Between 2018/19 and 2022/23, the increase in nominal Core Crown expenses (47% growth) exceeded the increase in nominal GDP (27% growth).

While some of this expenditure was temporary (e.g., the responses to the COVID-19 pandemic and the severe NIWE in 2023), core Crown expenses as a percentage of GDP are forecast to remain above the previous long-term average throughout the forecast period (31% of GDP in 2026/27). Compared with pre-COVID levels, social security and welfare (including New Zealand Superannuation), health and finance costs are all forecast to be higher.

...outstripping the rise in revenue

Core Crown tax revenue has been rising as a percentage of GDP since 2012/13, peaking recently in 2021/22. This was due both to policy changes and income growth. Wage growth has resulted in a greater proportion of income being taxed at higher personal tax rates. The strong economic recovery from COVID-19, including high inflation, also supported higher nominal tax revenue, particularly from corporate and other persons. Looking forward, tax revenue is forecast to increase to 30% of GDP by 2026/27 on unchanged policy.

The net result of these movements in expenses and revenue and after stripping out large "one-off" expenditures and adjusting for the economic cycle, is that the government is currently running a structural OBEGAL deficit of around 2% of GDP.

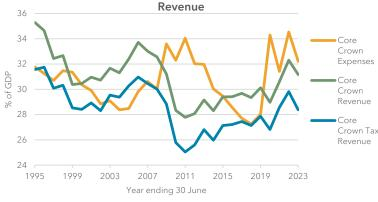
PREFU forecast assumes extended period of tight fiscal management

Real Government consumption, which excludes benefit payments (including New Zealand Superannuation), is forecast to fall from 21% of GDP in 2022/23 to 19% by 2026/27 (Figure 12). This decline is similar in size to the decrease seen in the early-mid 1990s but over a shorter timeframe.

While some of this decline will reflect the wind down of remaining COVID-19 and cyclonerelated programmes, it is also a function of the lower Budget allowances assumed over the forecast period. Lower allowances will require prioritisation by the Government, such as scaling or stopping existing programmes, and driving efficiencies.

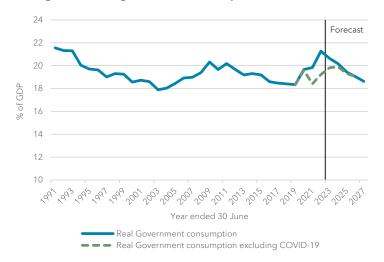
This will be occurring at the same time as demographic change will increase fiscal pressures, with population aging increasing superannuation costs and demand for health services.

Figure 11: Core Crown Expenses are larger than core Crown



Source: The Treasury; Pre-election Economic and Fiscal Update 2023 and Fiscal Time Series

Figure 12: Real government consumption is forecast to fall



Source: The Treasury; Pre-election Economic and Fiscal Update 2023

Non-departmental spending has been the main driver of rising expenses

Rising expenditure reflects strong growth in non-departmental expenses, including to address cost pressures

Core Crown expenses have risen as a percentage of GDP by around 4.4 percentage points between 2016/17 and 2022/23 (Figure 13). Growth was driven by increased spending in Social Security and Welfare, Health and other components of core Crown expenditure – such as transport and communications, housing and community development, and environmental protection.

Total Crown (core Crown plus Crown Entities and State-Owned Enterprises) expenses grew by around 83% in nominal terms or by around 5 percentage points to 41% as a share of GDP, between 2016/17 and 2022/23. This reflects a large increase in non-departmental spending, such as \$5.3 billion for the Families Package in the 100-Day Plan / Budget 2018, and \$11.1 billion for health system cost pressures and overhaul in Budget 2022.

A significant portion of increased operating expenses was to address cost pressures. Cost pressure spending as a percentage of Budget allowances ranged between 50% and almost 90% between Budgets 2018 and 2023 (noting this excludes a number of other new spending initiatives funded through the CRRF and CERF).

Wage and salary costs make up just under a quarter of total Crown expenses.

Figure 14 shows that the greatest increase in total Crown expenses, both as a percentage increase compared to 2016/17 expenditure and total, is in non-departmental spending. Non-departmental spending covers a range of core public services, such as health and education services and infrastructure investment.

A more detailed analysis of personnel costs and FTE numbers indicate that, though there has been growth in costs and total FTEs, as a proportion of total Crown expenses these costs remain steady. Core Crown and Crown Entity personnel costs increased by 56% between 2016/17 and 2022/23, from \$23.5 billion in 2016/17 to an estimated \$36.8 billion in 2022/23. Employment in the core public service (excluding non-departmental agencies) grew from approximately 47,000 FTEs in 2016/17 to just over 63,000 in 2022/23.

As a percentage of total Crown expenses, this spend remains relatively steady, making up 23.8% of total Crown expenses in 2016/17 and estimated to make up 22.7% in 2022/23. Compared to total Crown expense growth in figure 14, increases in wage and salary costs are a contributing but not a disproportionate cause of the increase in total Crown expenses over the past few years.

Figure 13: Welfare, health and a range of other areas have driven the increase in expenses

	2022/23 actual (% of GDP)	Change since 2016/17 (ppt of GDP)
Core Crown expenses	32.2%	4.4
Of which:		
Social security and welfare	10.5%	1.3
New Zealand Superannuation	4.9%	0.2
Other	5.6%	1.1
Health	7.2%	1.3
Education	4.6%	-0.2
Core government services	1.7%	0.3
Finance costs	1.7%	0.4
Law and order	1.6%	0.1
Other core Crown	5.0%	1.3

Note: numbers may not add to total due to rounding

Source: The Treasury

Source: The Treasury

Figure 14: Total Crown expenses, annual, by type 2016/17 to 2022/23 180 +\$73.9bn (83%) 160 140 120 +\$50.4bn (+104%) ° 100 80 +\$10.2bn (+61%) +\$13.3bn (+55%) Departmental Non-Departmental Benefits or Related 2017-2023 2017-2023 2017-2023 2017-2023

12

The economy faces global and domestic headwinds

The global environment create risks and uncertainties...

Global growth has slowed as high inflation has weighed on activity and central banks have tightened monetary policy. Growth, although varied across countries, is expected to be lower in 2023 and 2024 than it was last year as the global economy rebounded from the pandemic (Figure 15a). The US has been one of the better performers with positive revisions to growth forecasts this year, while China has experienced downgrades.

Compared with six months ago, global interest rates have moved higher, and current market-implied expectations of policy interest rates show a "higher for longer" picture. This reflects expectations that inflation, while easing, is mostly expected to be above target until 2025.

Economic fragmentation and heightened geopolitical tensions (such as the Russian invasion of Ukraine) add to uncertainties about the future and reinforce weak medium-term growth prospects. Since 2018, globally, the number of trade and Foreign Direct Investment (FDI) restrictions has increased three-fold, and FDI flows are increasingly concentrated among geopolitically aligned countries particularly in strategic sectors.

...which could amplify domestic drivers of slow growth

These external headwinds are weighing on New Zealand's export prices and the terms of trade. At the same time, the domestic economy has been weighed down by the effects of high inflation (which erodes real spending power), higher interest rates and reduced household wealth from lower house prices. A sharp turnaround in migration and a rebound in inbound tourism are providing some offset.

Slower growth for a period of time will help reduce inflation and ensure macroeconomic stability. But it will also likely see unemployment rise further over the year ahead and weigh on Crown revenues. The current account deficit is also expected to narrow as trade flows rebalance alongside slower domestic activity and services exports return toward pre-pandemic levels.

The pace of this rebalancing will be a key to short-term economic performance. Further monetary policy tightening could be required if inflation is more persistent than expected.

Figure 15: Global recovery from the pandemic is slow and uneven

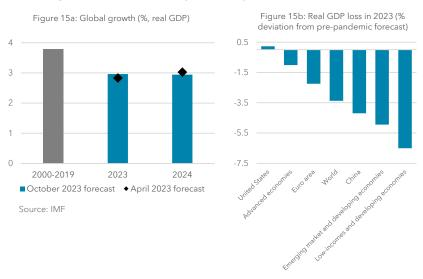
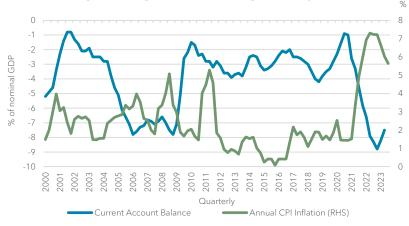


Figure 16: Significant rebalancing is still required



Source: Stats NZ

Deeper international connections could boost our productivity performance

New Zealand's productivity performance is lacklustre

Since the 1970s, New Zealand has had a low level of labour productivity and low rate of labour productivity growth relative to other OECD countries (Figure 17).

Furthermore, New Zealand's rate of productivity growth has gradually slowed over time, as it has globally. New Zealand achieved average labour productivity growth of 1.4% per year between 1993 to 2013, but only 0.3% annual productivity growth in the 10 years from 2013 to 2023.

The causes of New Zealand's lagging labour productivity include economic geography (New Zealand's small size and remoteness), low capital intensity, and our slow adoption of productivity-enhancing innovation from the global frontier.

Raising New Zealand's productivity performance will require a wide range of actions, including enhancing human capability, strengthening international connections, improving infrastructure settings and maintaining up-to-date and well-performing regulatory systems to give firms more confidence to invest and innovate.

International connections are weak

As a uniquely small and remote advanced economy, openness and global connectedness allows New Zealand to overcome our geographical distance from international markets, specialise in areas of comparative advantage and better achieve economies of scale. International connections also facilitate access to capital, competitively priced goods and services, skilled labour, networks and technology.

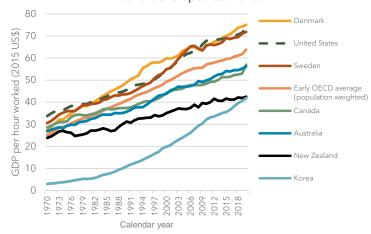
Exporting firms are typically more productive, and successful exporters tend to support an ecosystem of smaller businesses supplying complementary products or inputs. Imports deliver value to New Zealand consumers and producers and increase competition in our otherwise small market.

New Zealand's policy settings are generally open, but this has not translated to strong international connectivity. In 2021, New Zealand's trade as a percentage of GDP was 48%, lower than many other small open economies, and below the OECD average of 56% (Figure 18). The stock of foreign direct investment (both inward and outward) is also low, and there has been limited integration into global supply chains.

Reflecting New Zealand's persistent current account deficit, New Zealand is highly dependent on foreign flows of capital so ensuring the policy settings are right in this area is critical. FDI tends to more stable and less prone to sharp market driven movements.

Growth and diversification of trade across goods and services and markets can also present new economic opportunities, while also contributing to enhancing our economic security.

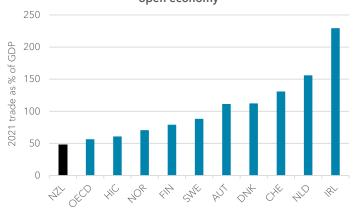
Figure 17: New Zealand's productivity has lagged other developed countries



Source: New Zealand Productivity Commission based on OECD data.

Early OECD countries are defined as those who joined the OECD prior to 1975.

Figure 18: New Zealand's trade is low for a small open economy



Source: World Bank. HIC are High-income economies whose 2022 GNI per capita was more than USD \$13,845

It is critical to increase student achievement and boost the supply of affordable housing

Student achievement has declined

While the New Zealand compulsory school system is still strong by international standards, growing numbers of children are reaching age 15 without basic levels of literacy and numeracy. Further, the performance of New Zealand students in international assessments of maths, science and reading has declined over the past two decades (Figure 19).

Improving student achievement is important to raising skills, improving labour market outcomes and lifting living standards. This is especially important as New Zealand's jobs are continuing to shift into the service sector, where high-paying jobs require high skill levels. Improving the performance of the education system is also a key element in building a skilled and adaptable workforce that can drive technological diffusion and innovation.

Improvements in education can also provide long-term wellbeing benefits for young people, including through persistent effects on physical and mental health.

While a range of explanations for educational attainment decline have been put forward, including drivers both within and outside the education system, teachers and schools are central.

Housing affordability is poor

Over the past decade consents of new dwellings have increased, but housing affordability remains very poor in New Zealand. Compared with OECD countries, New Zealand has had the highest increase in real house prices since 2000 and rental affordability remains a challenge, with 1 in 4 households that are renting spending more than 40% of their disposable income on housing costs.

High prices can amplify the impact of housing cycles on the macroeconomy, increasing levels of household indebtedness and impacting macroeconomic stability.

Low interest rates combined with restrictions on urban expansion and intensification are key drivers of house price growth. The favourable tax treatment of capital gains from housing can also contribute. Low rental affordability contributes to high demand for government housing supports, with over \$5 billion spent on support and other initiatives per year. Unaffordable and unhealthy homes also have wider social impacts, including on health and education outcomes.

Barriers to urban growth reduce productivity by limiting the agglomeration benefits of people and firms being close and by preventing workers from moving to more productive areas.

Figure 19: New Zealand's performance in international student assessments has been declining 104 Reading scores (Index=2006) (OECD) Maths (OECD) Science (OECD) Reading Average PISA Science Maths 2003 2006 2009 2012 2015 2018 Source: OECD PISA Database

The Māori economy is growing rapidly

The Māori economy - made up of individuals, small and medium enterprises, iwi businesses, trusts and post-settlement entities among others - has seen growth faster than the rest of the economy and represented 6.8% of national GDP in 2018.


Exporting plays a significant role in the Māori economy. This has seen it benefit in recent years from high global commodity prices, but also make it vulnerable to trade disruptions, as seen by the impact of the COVID-19 pandemic on Māori tourism businesses. Concentration in land-based primary industries also make the Māori economy vulnerable to the effects of climate change.

Māori are gaining qualifications at a faster rate than the total population, and there is a growing proportion of Māori in higher-skilled employment, but educational achievement metrics still fall short of those for the general population. Māori also have lower-than-average rates of home ownership which, along with differences in lenders' treatment of Māori jointly-owned land, have made it more difficult for Māori businesses to access capital for business development.

Building on recent gains has the potential to increase sustainable and productive economic growth, including better intergenerational outcomes for Māori.

SECTION 3

Key policy issue #1: delivering fiscal sustainability



Credible fiscal commitments are key to responsible fiscal policy

New Zealand's fiscal framework is underpinned by the PFA which provides the core legislative framework within which the Government can borrow or spend public money. The PFA also sets out the principles of responsible fiscal management which promote sound fiscal policy and fiscal transparency.

The Treasury recommends a return to surplus in 2026/27

New Zealand has a strong track record over successive governments of responding effectively to deteriorations in the fiscal position and maintaining sound public finances. This record and New Zealand's strong fiscal frameworks support market and rating agency confidence in New Zealand's long-term fiscal sustainability, thereby supporting growth. The erosion of these frameworks, (e.g., through repeated delays in returning to operating surplus) could undermine this confidence and impose costs on the economy.

In the absence of any unexpected events or significant negative economic shocks, there is an "on balance" case for the Government committing to a return to surplus in 2026/27 at the latest. This would see government debt remain at prudent levels into the future and maintain the strength of the Crown balance sheet. Tighter fiscal policy would also lean against demand imbalances such as New Zealand's elevated current account deficit and high inflation, supporting macroeconomic stability.

Fiscal rules are an effective way to signal commitment to sound fiscal policy

Fiscal rules are set by the Government of the day. In line with the principles of responsible fiscal management, the Government should adopt fiscal rules that:

- Commit to maintain sustained operating surpluses over time to support counter-cyclical fiscal
 policy and build buffers to respond to shocks; and
- Maintain levels of prudent debt over time.

Adopting and adhering to fiscal rules of this nature means that the Government can use fiscal policy flexibly to achieve its objectives while supporting medium-term fiscal sustainability and supporting intergenerational fairness. Fiscal rules should also enable the Government to use the Crown balance sheet to contribute to broader economic performance and stability through enabling productivity enhancing investments and smoothing the economic impacts of shocks.

We consider that the broad design and calibration of the existing fiscal rules from 2022 remain appropriate, but that there is scope to review or refine these rules depending on your fiscal strategy (e.g., we can provide advice on the underlying indicators used to anchor the rules, and options to strengthen the rules to better support fiscal sustainability).

The fiscal strategy

New Zealand's fiscal frameworks require governments to set a fiscal strategy that adheres to principles of responsible fiscal management.

The following rules were introduced in 2022:



The operating balance before gains and losses (OBEGAL) should average between 0-2% across the long-run



Net debt should remain below a 30% of GDP ceiling

These rules were aimed at ensuring that over time operating expenses do not add to net debt as a share of GDP, providing fiscal space for high-quality capital investment and ensuring a sufficient fiscal buffer for any future shocks.

The three dimensions of fiscal policy

Sustainability

Are sound public finances, stable and predictable taxation rates and expenditure programs effectively supporting higher living standards?

Structure

How does the composition of expenditure and taxation impact living standards?

Stability

Is the fiscal strategy helping to make economic cycles less pronounced, where appropriate?

Revenue growth is unlikely to keep pace with expense pressures

Tax revenue growth has helped meet growing fiscal pressures (Figure 21). This growth has been driven by policy changes, fiscal drag¹, and cyclical factors (especially in recent years). Fiscal drag has increased tax revenue by around 1.1% of GDP since 2011, however, it has also eroded the progressivity of the personal income tax system. New Zealand's tax-to GDP ratio was approximately 30.1% in 2018, slightly below the OECD average (33.9%).

Personal tax is a major part of New Zealand's revenue system (Figure 20) and New Zealand relies more heavily on personal tax compared to most OECD countries².

However, there are constraints on our personal tax system which are creating increasing pressures and constraining our options for reform. These constraints arise due to the difference between our personal and company tax rates, and the lack of taxes on capital and capital gains. These limit options to raise revenue, alter the mix of taxes, or make changes that would meet distributional and economic objectives.



Non-alignment

The difference in rates between personal and company tax limits the ability to efficiently raise revenue on individuals or reduce the company tax rate, as income can be sheltered in companies or Portfolio Investment Entities.



Capital gains taxation

The lack of a comprehensive capital gains tax restricts the ability to manage gaps between company rates and personal rates and increases costs of income taxation. It has also contributed to higher house prices.

Based on principles such as sustainability, efficiency and fairness, our first best advice is to address these two structural issues. Major tax changes take time to implement so there is a need to plan for these early.

There are, however, other policy options which could be progressed that raise revenue. However, there are few 'low-hanging fruit' left and many of the options implementable in the short term involve trading off distributional and economic performance objectives.

- 1. When a greater proportion of income is being taxed at higher personal tax rates, year on year.
- 2. A major reason we rely more on personal tax is because many other OECD countries have significant social security taxes. As New Zealand does not have social security, we rely more on income tax and GST.

Figure 20: New Zealand relies relatively heavily on personal tax to raise revenue

% of core Crown revenue for year ended 30 June 2023

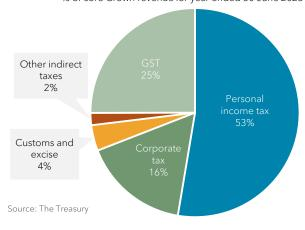
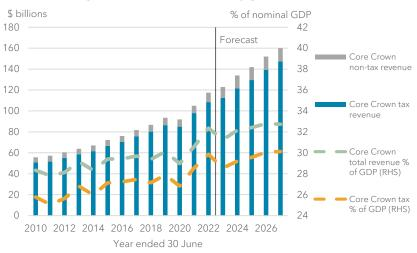


Figure 21: Revenue has steadily grown over time



Source: The Treasury; Pre-election Economic and Fiscal Update 2023

Returning to surplus will require strong prioritisation

Current budget allowances are expected to be sufficient to fund critical cost pressures only, with limited room for new spending in the absence of reprioritisation and savings

The current level of operating allowances should be broadly sufficient to meet critical cost pressures that are not already funded (Figure 22). Prioritisation will be required to fund new initiatives above this, manage pressures within agencies and generate savings to fund new priorities across Government.

Recently, final budget allocations have exceeded the previously signalled allowances and discretionary spending outside of allowances has increased.

Budget allowances play an important role in signalling how much the government plans to spend and staying on track to achieve its fiscal goals. Until recently around 70% of growth in expenditure was through allowances, but since 2019/20 that has been closer to 50% (Figure 23).

This reflects a mix of factors, including the increased cost of indexed benefits which are demand driven, increased finance costs, and funds managed outside the Budget allowances (e.g., the COVID Response and Recovery Fund).

There are also longer-term pressures on the fiscal position

Cumulatively, the fiscal position is likely to face more headwinds in the decade ahead than experienced over the past few. This includes a less benign global backdrop, and the changing nature of shocks.

Moreover, some of the challenges that could impact on public finances highlighted in successive Long Term Fiscal Statements and the Climate Economic and Fiscal Assessment are here now. The impacts are potentially large.

Demographic change and climate change are increasing demand on government expenditures and this will grow over time. Geopolitical tensions and economic fragmentation could increase spending pressures in areas like defence and security. Higher debt and interest rates would see finance costs trend up.

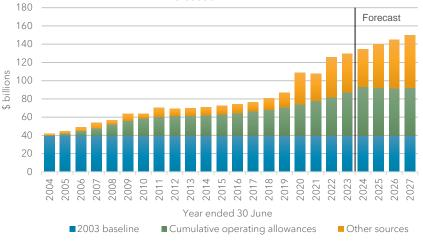
Given these pressures, a programme of work to identify enduring savings options and future policy settings would help support longer-term fiscal sustainability. Increased monitoring is desirable to better understand explicit and implicit risks to the Crown balance sheet.

Figure 22: Current pre-commitments limit room for new initiatives

Year ending 30 June \$millions, average per annum		Budget 2024	Budget 2025	Budget 2026
Budget operating allowance - Pre-election Update		3,500	3,250	3,000
Les	ss pre-commitments:			
-	Multi-year decisions for clusters	(419)	-	-
-	Health sector cost pressures	(1,430)	(1,370)	(1,370)
-	Transport	(310)	-	-
-	Education sector collective bargaining	(102)	-	-
-	Digital Services Tax	80	-	-
-	Other	(42)	-	-
Re	maining Budget operating allowances	1,277	1,880	1,630

Source: The Treasury; Pre-election Economic and Fiscal Update 2023

Figure 23: New expenditure outside of allowances has increased



Source: The Treasury

At a high-level, there are several options to support a return to surplus while delivering your priorities

Ensuring a surplus in 2026/27 while delivering the 100-day plan and wider policy priorities will require departing from existing policy settings

Potential options to achieve this include:

- Decreasing expenditure including through centrally directed savings exercises (e.g., identifying specific policies and programmes to stop or scale back, or imposing top-down baseline reductions).
- Constraining new spending through carefully sequencing Government commitments across multiple Budgets and applying the Fiscal Management Approach (e.g., reducing allowances to encourage trade-offs, requiring agencies to reprioritise within existing baselines and minimising commitments made to fund initiatives between Budgets).
- Increasing revenue through structural reform of the tax system, policy changes
 to increase revenue, or letting fiscal drag continue to increase revenue raised
 through personal income tax.
- More active management of the balance sheet through greater consideration
 of capital allocation (including allowing capital to flow to higher priority uses),
 identifying opportunities to improve performance of assets and liabilities, and
 better measurement and treatment of risk.

It is likely that using all these levers will be necessary. The trade-offs across them are complex. Decreasing expenditure and constraining new spending risk decline in service quality and/or negative impacts on living standards. Increasing revenue likewise has trade-offs for living standards, including potentially negative impacts on economic performance. All choices involve judgments around fairness and equity. Ultimately, there is a need for robust assessment and disciplined decision-making to drive efficiency, productivity and value-for-money.

Taking a long-term view of potential changes will be important

This can be done by:

 Considering the long-term benefits of particular expenditure items to avoid reductions that may lead to service or regulatory failure or would quickly be reversed.

- Maintaining investment targeted at boosting growth and productivity that will help address longer-term fiscal challenges.
- Using distributional analysis to understand the impacts of any changes on particular groups.

The effectiveness of choices to support a return to surplus is reliant on taking action to mitigate fiscal risks. Some of the most significant fiscal risks that can be managed by Ministers include managing demand for public services, the size of the Government's capital investment programme, public sector pay pressures, and funding pressures generated by policy reviews. Options to manage these risks largely involve challenging policy choices to prevent costs in the short and long term.



A programme of work on fiscal sustainability would allow you to balance short- and medium-term imperatives

You will need to balance acting early to signal strong fiscal discipline, with the need to sequence change across the term

The Treasury recommends a programme of work that:

- Creates fiscal space sufficient to fund your policy priorities and the return to surplus.
- Orients government to prioritise fiscal discipline and continuously improve value for money.

In the short term the Government's focus should be on actions that:

- Free up space to fund 100-day priorities and get the return to surplus on track in a way that is easy to implement, while mitigating the risk that decisions create cost pressures later in the forecast period.
- Send a strong signal that the fiscal programme is a priority for your Government and communicate your expectations that Ministers, and the public sector operate in accordance with your fiscal objectives across the parliamentary term.
- Establish the right governance for the programme, to ensure the decisions you
 take flow through to implementation and agencies remain focused on results.

In the medium term the Government's focus can shift to actions that:

- Embed a culture of continuously improving value for money through scrutiny of baseline expenditure and holding decision-makers accountable for performance.
- Mitigate fiscal risks that may otherwise defer the return to surplus.
- Progress any priorities that were not possible in the short-term, or where the need for further work is identified as part of short-term work.

These short- and medium-term imperatives can be balanced by progressing the programme in phases. The Treasury can provide more advice on a potential programme at your first convenience.

Phases of a fiscal programme

Phase 1

HYEFU 2023 Budget 2024 Actions to consider for this phase include:

- Implementing a package of key priorities that cannot wait for Budget 2024 through a mini-Budget.
- Setting a strategy for Budget 2024 that operates within allowances consistent with your fiscal strategy.
- Creating fiscal space with targeted policy savings and a reduction in agency baselines implemented through an initial baseline exercise.
- Establishing an appropriate Cabinet committee mechanism and supporting disciplines to steer the fiscal programme.
- Publicly committing to the fiscal programme and its objectives through publications such as the Budget Policy Statement and Fiscal Strategy Report.

Phase 2

Over 2024/25 Budget 2025 Actions to consider for this phase include:

- Requiring all agencies to produce savings and performance plans, setting expectations for how they will deliver priorities and manage within baselines.
- Initiating rolling savings and performance reviews across the public sector, to drive value for money.
- Initiating Treasury-led reviews into areas of fiscal risk.
- Further improvements to institutional settings, with a particular focus on the quality of advice that informs Cabinet decision-making.

Phase 3

Ongoing

Ensuring that change from earlier phases is sufficiently embedded that the public finance system will continue to drive value for money and create fiscal headroom.

20230545 TOIA Binder

SECTION 4

Key policy issue #2: building growth and resilience



A strong and resilient economy will enable New Zealanders to thrive

A growing and resilient economy is critical to addressing domestic challenges and responding to the changing global environment. The private sector ultimately drives growth and resilience through decisions to employ, save, invest and innovate, and taking advantage of opportunities as they arise.

Ensuring fiscal sustainability and improving government performance will support macroeconomic stability, generate the resources to invest in what matters, and lift public sector productivity, directly contributing to achieving a growing and resilient economy.

An economic plan that aligns with the government's objectives for responding to emerging opportunities and challenges such as climate change and global economic fragmentation, has buy in across relevant Ministers, portfolios and the private sector, as well as clear accountabilities and strong governance arrangements for delivery, will be important for driving improvements in New Zealand's economic performance.

Building on existing strengths will be key to future living standards

New Zealand has a number of characteristics that underpins activity in our economy and society. These include:

- strong rule of law and low corruption
- effective government processes relative to many other countries
- high levels of social cohesion
- low public debt by international standards
- flexible labour and product markets that reallocate efficiently
- relatively low barriers to trade and ease of doing business

These have helped us navigate recent shocks and maintain our prosperity.

Maintaining and building on these characteristics will be important for future economic growth and resilience.

We have identified four medium-term priorities to build growth and resilience

Using the analytical prompts of the Living Standards Framework (Productivity, Resilience, Distribution, and Sustainability), we have identified four key areas the

Government could focus on over the medium-term to further improve the conditions for the private sector to drive growth and improve the resilience of the New Zealand economy.

Overview of levers for building growth and resilience

Strengthening the business environment Strengthen the business environment through regulatory settings that enables clear market signals, innovation and investment; housing and infrastructure settings that support growing and more productive cities; and reviewing government settings on industry and Research, Science and Innovation.

Enhancing human capability Enhance human capability by reversing declining achievement trends in the education system and ensure migration policy helps import the right mix of skills, and factors in infrastructure and housing needs.

Strengthening global connectivity

Strengthen global connectivity and enhance our economic security by continuing to address non-tariff issues, taking a more deliberate approach to attracting foreign investment, and considering new forms of international cooperation to increase our resilience.

Adapting to climate change and enabling transition

Ensure the cost-effectiveness of actions to address climate change through clear incentives and signals from the government so households, businesses, iwi and local authorities are well-placed to manage risk and have the incentive and ability to do so. Take a portfolio approach to climate change, with market mechanisms (such as emissions pricing) at the core.

Strengthening the business environment

The business environment is central to growing productivity...

For New Zealand to grow, clear market signals, well-regulated business activity, and access to open, competitive markets are key prerequisites.

Businesses with higher productivity can pay higher wages and salaries (the key determinants of household incomes, consumption and wealth).

Flexible settings enable businesses to innovate and adapt to change, building their resilience and the resilience of the labour market and incomes. But growth can come at the cost of environmental impacts if these costs are not paid by the firms generating these impacts (e.g. natural resource degradation and emissions).

... and it is important to get the basics right

At the economy-wide level this means maintaining macroeconomic stability and operating a predictable policy environment that allows firms to take long-term decisions. Returning inflation to target and delivering stability in government spending and revenue are two key components of this.

For firms, the basics include policy settings in areas such as tax and competition that support welfare-enhancing economic decisions, alongside ensuring price signals are in place. Strong international connections can help to overcome the constraints of being a small and remote country.

Investment and innovation are essential for productivity growth and improving living standards

New Zealand's capital stock per hour worked has been persistently low compared with OECD comparators (Figure 24), contributing to our low productivity growth. Access to capital is essential to enable business investment, and there is evidence that this has been a constraint, particularly for Māori businesses.

Government can also support business investment and innovation. Despite increasing public spending on innovation and industry support, New Zealand's public and private spending on R&D varies considerably by industry and remains middling compared with other OECD countries.

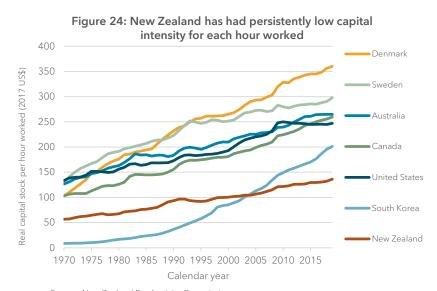
Regulatory systems should also incorporate market mechanisms that support investment and economic transition, including in areas such as competition, renewable energy, and the adoption of emerging technologies. There is also

scope to ensure that any public spending is targeted towards priority areas and complements private sector activity.

Unaffordable housing and a significant infrastructure gap are contributing to our low productivity

New Zealand's provision of housing and infrastructure has not kept pace with the needs of our growing population. This has resulted in unaffordable housing and a significant infrastructure gap - where the infrastructure available to us does not meet our economic and social needs.

Creating a responsive urban development and infrastructure system will require significant change. This will include successful implementation of changes to the resource management system to ensure that the system delivers environmental outcomes, whilst enabling development across essential areas such as energy generation and transmission, transport networks and urban expansion and intensification.



Source: New Zealand Productivity Commission

Enhancing human capability

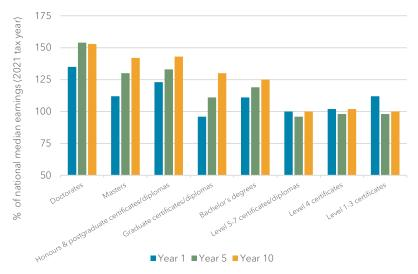
Human capability is central to economic performance

High levels of human capability (including knowledge and skills) are linked to better economic outcomes and better non-material outcomes such as health, cultural identity, social cohesion and trust, safety, and engagement in society.

Human capability will become increasingly important as technological change provides opportunities for New Zealanders to move into higher-skilled jobs in the service sector. New Zealand's economic performance will depend on the extent to which it can grow, attract and match skills in the economy.

As higher skilled people add to the future tax revenue base, investing in human capability tends to have net positive fiscal impacts. In 2021, New Zealanders who had completed a Bachelor's degree earned 19% more than the national median earnings five years after graduation in 2021 (Figure 25).

Figure 25: New Zealanders with a Bachelor's degree earned 19% more than the median five years after graduating



Source: Ministry of Education

School performance – particularly in literacy, mathematics, and science – is critical to human capability

While New Zealand's compulsory schooling system is strong by international standards, student achievement has been declining.

To support necessary improvements to educational outcomes, additional focus should be placed on proven programmes to improve literacy, maths, and science outcomes, alongside supports to improve attendance. Ensuring these improvements are realised will require close monitoring of key strategies, in particular curriculum reforms.

The effectiveness of our teaching profession is a key lever for improving school performance. Work to maximise the profession's impact should focus in the first instance on ensuring that the structures to support a strong teaching workforce, including our systems for Initial Teacher Education and Professional Learning and Development, are operating as effectively as possible.

Well-planned migration will help provide the skills needed to grow the economy

Migration will continue to play a role in filling short-term skills gaps in New Zealand's labour market, and providing the capability needed to support longer-term investment and growth.

It is vital that migration settings prioritise the right mix of skills, while stability in these settings will assist with New Zealand being an attractive destination for skilled migrants.

Migration will contribute to New Zealand if migration policy is firmly aligned with the Government's medium term economic performance objectives, including in areas such as infrastructure and housing. A Government Policy Statement could be developed to set out the Government's strategic intentions on relevant issues.

Maintaining a well-functioning labour market will be important for high-quality job creation

A well-functioning labour market incentivises strong worker participation and matching of skills with businesses' needs. It also balances worker protections with flexibility for employers. Recent minimum wages increases have been absorbed through a period of high employment and wage growth. New Zealand has among the highest ratio of minimum-to-median wages in the OECD. Further increases around or above wage growth are more likely to increase unemployment, especially for youth and other disadvantaged workers.

Strengthening global connectivity

Strong international connections are important to overcome the constraints of New Zealand's small size and remoteness

Low export intensity, low foreign direct investment and persistent current account deficit are longstanding features of the New Zealand economy. Over recent decades these have played out in a benign global environment of strongly growing trade and investment flows. This is no longer the case and heightened global tensions and geopolitical change are making the relationship between trade and investment policies and foreign and defence policies more complex.

Continuing to grow and diversify exports and investment, while navigating these complexities, will build resilience and create new economic opportunities.

Completing the coverage of New Zealand's free trade agreements will be challenging

Over the last two decades, New Zealand has improved market access for our exporters and our ability to import goods and services by securing a series of free trade agreements (FTAs). Once the EU FTA comes into force, FTAs will cover 73% of New Zealand's exports of goods and services. At this point, achieving additional FTAs that provide increased market access will be very difficult due to entrenched protectionism and differences in potential net gains, or be of only marginal benefit because the markets are smaller and/or less developed. The United States and India are the two major gaps amongst New Zealand's FTAs.

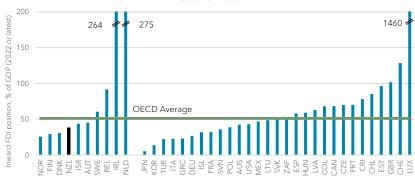
There are significant barriers to realising greater value from exports even where we have free trade agreements. New Zealand exports face more Non-Tariff Measures (NTMs) than the global average, which inhibit growth and profitability. Options to better address NTMs include strengthening coordination between government agencies, further international regulatory co-operation, and stronger implementation of the relevant provisions of existing trade agreements. In addition, the institutional footprint and priorities of NZ Inc agencies should also be aligned with supporting exporters to build commercially beneficial relationships in new and high value markets.

New Zealand needs to attract high quality foreign investment

New Zealand's inward foreign direct investment (FDI) stock is low compared to other small open economies (Figure 26), and FDI has not contributed much to the creation of new, innovative exports. It will be important to continue improving New Zealand's investment brand and fostering a welcoming environment for high quality foreign investors.

There are opportunities to further liberalise the Overseas Investment Act. Streamlining consent pathways and lifting the screening thresholds will improve our attractiveness to high quality foreign investment. The monetary threshold for screening business assets has not been raised since it was introduced in 2005, except for some subsequent FTA partners. On the other hand, investment screening for certain sectors is becoming an increasingly important tool for economic security purposes.

Figure 26: Our inward FDI stock is lower than other small open economies



Source: OECD. KOR data is for 2021. Small advanced economies are defined as the OECD countries with populations of 1-20 million people and with per capita incomes above USD \$30,000.

Geopolitical change presents particular risk for New Zealand

As a small, open trading economy that has benefited substantially from the international rules-based order, New Zealand is particularly exposed to the impact of geopolitical shocks and any global fragmentation of the international trading system.

An ongoing focus in building strong relationships with counterparts, multilateral institutions, and groupings like the Five Finance Ministers should be on how these arrangements enhance New Zealand's resilience against economic shocks, including by strengthening the multilateral system.

It is critical for New Zealand to strike the right balance between openness and security, so that New Zealand can reap the benefits of strong international connections while protecting its core national interests.

Adapting to climate change and enabling the low emissions transition

New Zealand is already experiencing the effects of climate change

Climate change poses one of the greatest risks to New Zealand's future living standards.

Higher temperatures, more frequent droughts and extreme storms, and rising sea levels are already being experienced in New Zealand. These trends are expected to grow over time and are already having a significant impact on the economy, society and government's financial position (Figure 27). Treasury scenario modelling reported in the Climate Economic and Fiscal Assessment 2023 shows that net core Crown debt could be higher by 4% of GDP in 2061 due to increased storms and droughts.

These potential costs heighten the importance of understanding how best to adapt to and mitigate climate change in a manner consistent with a sustainable fiscal trajectory and future economic growth and resilience.

While climate change presents risks, there will also be opportunities for New Zealand including the potential benefits associated with a warmer climate and co-benefits of decarbonisation (for example, improved health outcomes).

International emissions reduction efforts are crucial to avoid the worst potential scenarios and preserve our living standards

New Zealand's economy is relatively small, and New Zealand contributes only 0.17% of global emissions. Success in constraining average global temperature rises will rely heavily on large emitters making meaningful reductions. However, New Zealand can influence global efforts by achieving its own long-term net-zero targets and through international cooperation to prove the workability of key global policies and actions that will meaningfully incentivise large emitters to reduce emissions.

How New Zealand achieves any emissions targets has significant implications for living standards

Enduring economic growth, productivity and resilience will require efficient reallocation of resources and adoption of productivity-enhancing technologies and practices.

The Treasury supports a portfolio approach to climate policy with market mechanisms (such as emissions pricing) at its core, and public spending constrained to where the case is clear for additional intervention. The emissions

price required will depend on several factors, including the degree to which governments wish to leverage relatively low-cost forestry offsets to achieve targets. It will be important that the direction of travel is clearly communicated to support market confidence to invest.

Where public funds are used, we recommend targeting them towards investments with long-term returns (financial or non-financial) that support and maintain productivity growth and enhance living standards.

Adapting to global temperature increases is a necessity

Clear incentives and signals from the Government are required on New Zealand's direction of travel to ensure actors like businesses, iwi and local authorities are well-placed to manage risks, have the incentive and ability to do so and that investments can be made with confidence.

Effective adaptation action will involve getting better information on climate-related risks; a planning system that supports risk mitigation; a clear articulation of how costs will be shared across central and local governments, communities, businesses and asset owners; and statutory frameworks that enable a range of options for how communities adapt. Establishing clear roles and responsibilities for an enduring approach to severe extreme weather events can also ensure the economy is more resilient and prepared for shocks.

Enabling the Crown to respond to pressures from climate change, while ensuring that risks to the balance sheet and long-term fiscal sustainability are managed effectively, will require integrated fiscal and climate change strategies.

have been rising over time

4000

3000

2000

1000

Figure 27: New Zealand's insured weather-related losses

Source: Insurance Council of New Zealand. Values in 2023 dollars. Excludes non-weather events such as earthquakes.

27

20230545 TOIA Binder ltem 2
Page 29 of 68

SECTION 5

Key policy issue #3: improving government performance



Improving government performance will be key to achieving better fiscal and economic outcomes

Strong institutions are crucial to ensure the public sector supports economic growth, fiscal sustainability, and living standards

Much of the lift in New Zealanders' living standards over the past 30 years has been underpinned by stable, open and transparent institutions that have been put in place by successive governments.

The Treasury plays a role in many institutional systems, with oversight responsibility for two:

Public Finance System The Public Finance System (PFS) is the laws, regulations and practices that govern how the Government collects and spends money - underpinned by the PFA.

The PFS is a complex system, incorporating and interacting with other systems such as:

- the Investment Management System (IMS) which helps government plan, deliver and realise the value of capital investments.
- the Fiscal Management Approach (FMA) which is a set of budgetary rules and practices the Government uses to give effect to its fiscal strategy.

Regulatory Management System The Regulatory Management System (RMS) comprises the policies, tools, and processes employed by central government to help it develop, deliver, and maintain high quality regulatory systems.

These systems intersect with others that the Treasury works on jointly with other central agencies and the wider public sector. The most significant of these is the **public sector management system**, which focuses on allocating resources and responsibility for pursuing government priorities, establishing monitoring and reporting to ensure delivery, and managing performance.

Aspects of this system are articulated in the PFS, meaning the Treasury has oversight of them. This is most notable for the **performance reporting system** through which government is accountable to Parliament and the public.

Though generally strong, these systems face challenges

New Zealand's institutions are sound by international standards. We rank highly amongst advanced economies in indices of trust in public services, perceptions of corruption, rule of law, and ease of doing business.

However, as incomes have risen and technology has advanced, New Zealanders' expectations for key public services (such as healthcare and infrastructure) have grown. Pressure has increased on these systems to enable government to meet those expectations.

Meeting these challenges will require change

While each of these systems has unique characteristics, there are themes and potential shifts in approach that overlap.

These include moving from:

- a focus on defining performance purely in terms of expenditure and outputs to one that incorporates quality of delivery and results.
- a focus on managing incremental change to one focused on dealing with the stock (e.g. of spending or regulation).
- a tendency to prioritise the short-term to factoring in long-term considerations.
- agency 'silos' to joined up approaches when this can deliver better results.

The Public Finance System is under strain, requiring changes to ensure resources are targeted to priority areas...

An effective Public Finance System is critical to delivering on government priorities.

The PFS fulfils critical roles in:

- **Fiscal management**: requiring a fiscal strategy to be set that adheres to the principles of responsible fiscal management, then operationalising it through the budget cycle.
- Public sector management: aligning the public sector to deliver on government priorities, with a focus on effective governance, ensuring value for money, and clear accountability.
- Public accountability: requiring the public service to articulate what it will
 do with public resources and provide an account of what has been
 achieved.

Each of these roles is under strain to one degree or another, reflecting increased public expectations of government in the context of a constrained fiscal outlook.

Fiscal management rules are sound, but could be more effective

The Fiscal Management Approach's (FMA) key components include the annual Budget; fixed nominal baselines to hold agency funding steady so that the government has control of the fiscal position; and allowances, to signal the available fiscal headroom.

The FMA operates in a different context to when it was designed, with increased expectations, current fiscal pressures and high inflation, all putting pressure on the approach. Combined with the FMA's flexibility, this has contributed to new spending being increasingly outside allowances. Between Budget spending has grown significantly, which in turn contributes to heavily pre-committed allowances.

Improvements to support greater fiscal restraint and value for money include:

- Enabling allowances to link spending intentions to government priorities, through thematic envelopes and incorporating funds within allowances;
- Controlling spending between Budgets by restricting pre-commitments and reducing incentives to bypass Budget.

Such changes to the FMA, alongside introducing savings and performance plans (refer slide 21), will set expectations for how agencies deliver priorities and

manage within existing funding, and maximise Ministers' choices for directing limited funds to where they are best deployed.

Public sector management arrangements impede crossagency efforts to address complex issues

The public sector management system places responsibilities on departmental Chief Executives. This vertical accountability enables efficiency through specialisation, but it can also impede progress on cross-sectoral and complex issues. Other issues include:

- Devolution of detailed resource allocation choices to departments making it difficult for Ministers to undertake centralised management;
- Limited incentives to reallocate resources between departments and achieve cross-agency efficiencies and therefore value for money; and
- Annual budgetary and reporting cycles don't meet Ministers' need for realtime information or recognise the longer-term nature of public sector delivery.

Attempts to address these issues include Public Service Commission led work on specified agencies (new types of entities to co-ordinate multiple department's work), and system leads (Chief Executives designated to provide system leadership) and initiatives, and Treasury-led work on agency clusters for multi-year budgeting. It is not clear yet how effective these models are, but the Treasury will contribute to further advice in the coming year.

Targets are one way to drive performance

Setting a limited number of targets to galvanise action is another public management tool. Targets can be used to signal priority goals to the public and create a sense of shared purpose between agencies – especially when a collaborative approach is needed to achieve the objective.

They are effective at creating a sense of urgency and spurring action amongst agencies but need to be designed carefully to avoid unintended results through gaming and goal displacement.

The Treasury is working with the Department of Prime Minister and Cabinet, and the Public Services Commission to provide advice on how to effectively use targets to drive performance.

...and focused on driving performance by improving value for money and reporting publicly on what has been achieved

Value for money analysis is a critical tool to prioritise spending in a fiscally constrained environment

Government finances will be under sustained pressure across the course of this term, with difficult choices required to balance trade-offs between living standards, quality of public services, fiscal goals, and economic performance. VFM analysis is a key tool for weighing up these factors to maximise impact within a given budgetary constraint.

The Treasury's understanding of VFM is broad, capturing human, social, environmental and other living standard impacts:

Value for Money

Government expenditure achieves value for money if its benefits outweigh its costs (relative to other options), it is deliverable, and it aligns with the Government's priorities.

This approach is applied when analysing and advising on both new spending proposals and on savings both through the annual Budget and to proposals considered by Cabinet throughout the year.

Better embedding VFM analysis throughout the public sector requires changes to rules, tools and guidance. The Treasury is working on improvements to Cost Benefit Analysis practice and tools such as placing appropriate value on the longer-term impacts in VFM analysis. This includes reviewing the public sector discount rate (i.e., the rate at which government values impacts that occur in the future relative to those that occur in the present).

Performance reporting supports public accountability and management of public sector resources

The Public Finance System is not adequately delivering the performance information expected. Effective performance reporting is necessary for both *Public Accountability* (by informing the public how government delivery is progressing and enabling Parliament and the public to scrutinise the use of public funds) and *Public Sector Management* (by providing information required for Ministers to inform their decisions, monitor delivery, and maintain fiscal discipline).

Improving public accountability performance reporting will require a focus on continuous improvement and consideration of changes to system settings

The current public accountability reporting structure is based around agencies and appropriations and provides a large amount of information. However, this information is often not relevant or meaningful for the user. It can be difficult to trace funding decisions over time and assess whether these represent value for money. The level of detail provided can make it hard to understand how the range of government interventions is combining to make a difference.

The Standing Orders Review 2023 highlighted the desire of Parliament to improve scrutiny over the use of public funds. A recommendation was made that an inquiry into performance reporting be established.

The Treasury is making on short-term improvements to performance reporting for public accountability within current legislative settings. This includes setting clearer requirements and expectations and building agency capability.

Existing public accountability performance reporting arrangements do not support the Government to report on what has been delivered and achieved with its major spending decisions. Once the Government has identified its spending priorities, the Treasury will provide support to establish monitoring and reporting systems.

Options for longer-term reform will require consultation with Parliament and the public. The proposed parliamentary inquiry into performance reporting provides an opportunity for such a process. The Treasury recommends that you support the establishment of this inquiry and ensure that sufficient time is provided to develop the Terms of Reference for the inquiry.

Actions to improve performance reporting to support public sector management include:

- introducing savings and performance plans (refer slide 21), and
- improving visibility of the investment pipeline through the Treasury Quarterly Investment Reporting (QIR) process on the Government investment portfolio (refer slide 32).
- Providing more in-depth performance reporting for selected, high priority areas of government spending.

Lifting investment and infrastructure performance and planning

The Investment Management System (IMS) supports Cabinet to govern the investment portfolio effectively

The IMS helps plan, deliver and fully realise the value of our investments. Cabinet's expectations for investment management and asset performance are set out in Cabinet Office circular (23) 9. These support your fiscal objectives by outlining the investment disciplines necessary to ensure investments deliver value for money.

The IMS is designed to provide Ministers and Cabinet with information and decision points through the investment lifecycle:



There are challenges with how to manage investment

While the foundations of the IMS are sound, current settings and practices are no longer fit for purpose and do not meet Ministers' needs.

- System settings do not support Cabinet to govern effectively: Cabinet is often
 asked to make decisions on investments in isolation, too late in the planning
 process, and without an understanding of agency asset management plans.
- Limited visibility of the investment pipeline: there are large data gaps (especially in investment intentions), with disparities in agencies' data capability.
- Inefficient planning and assurance processes: business cases take too long, cost too much and don't provide Ministers with the right information or assurance.

These issues have contributed to ongoing challenges affecting the pipeline's delivery. This is set against **market capacity constraints**, and the challenging fiscal context of limiting operating funding to deliver, service and maintain investments.

Recent changes to the system will enable better informed, more responsive decision-making that supports value for money

- Improving assurance and planning through revisions to the Cabinet Office circular to clarify Cabinet's expectations for agencies in their asset management and planning, with a greater focus on Chief Executive accountability and transparency.
- Improving visibility through the Treasury Quarterly Investment Reporting (QIR) process on the Government investment portfolio.
- Strengthening governance through introducing a Cabinet decision point earlier in the planning process to enable greater oversight and direction.

Our focus is on making further improvements to planning...

Further improvements to IMS settings to ensure these are fit for purpose and delivering what Ministers and Cabinet need to make timely, well-informed investment decisions.

- Reporting on agency adherence to Cabinet's expectations for investment management.
- Supporting you to put in place strong Cabinet governance of the investment portfolio.
- Updating the core planning and assurance frameworks (Better Business Case and Gateway)

...and addressing the pipeline of investments

There has been a significant allocation of capital and related operating funding in recent years. While increased investment is needed the investment pipeline is oversubscribed - it is far larger than the agency or market capacity to deliver.

As much of this funding was allocated in pressured timeframes, we do not have full confidence that the highest value for money investments have been prioritised.

We will support you to undertake a reprioritisation and reduction of the investment pipeline to better match with market and agency capacity and capability, and to focus on the highest priority, highest value for money investments, and drive improved visibility of the investment pipeline.

There is room to improve the performance of our regulatory systems

Regulatory quality appears good by international standards, but there are areas of underperformance

New Zealand ranked in the 99th percentile for regulatory quality in the 2022 World Bank Worldwide Governance Indicator, and better than the OECD country average in the latest OECD Product Market Regulation survey.

However, over the years we have experienced some costly regulatory failures, as well as many instances of persistent regulatory underperformance.

There are some persistent barriers to good regulatory performance, including over-use of legislative responses; patchy quality of departmental regulatory impact assessment (RIA) processes; poor design and implementation of regulatory reform; lack of review, evaluation, and monitoring of regulatory performance; and widespread capability and capacity issues. In addition, work on maintaining, updating or improving existing regulatory systems is generally afforded a lower priority than introducing new reforms.

Where regulation fails to achieve its objectives, or the costs exceed benefits, there can be significant impacts on individuals, communities, and businesses.

Ongoing governance, monitoring and care of our regulatory systems is required to maintain and lift their performance over time and ensure value for money.

New Zealand faces particular challenges

New Zealand seeks to develop, monitor and maintain a full suite of regulatory systems, like other developed countries. But it must do so off a smaller tax and economic base, making value for money particularly important in the design and operation of each regulatory system.

Making this more difficult is the limited attention devoted to regulatory oversight – including the operation of our **Regulatory Management System (RMS)** – particularly when compared with fiscal management.

The RMS plays a key role in regulatory quality

New Zealand's 180-200 **regulatory systems** each comprise a linked set of rules, organisations, and activities that share a common policy objective (e.g. food safety). The RMS is made up of the policies, tools, and processes employed by central government to help it develop, deliver, and maintain high quality regulatory systems. The RMS helps ensure that agencies govern, maintain and

care for the regulatory systems they are responsible for.

Key RMS roles include:

- impact analysis to support robust proposals for regulatory system change
- monitoring and periodic review of existing regulatory system performance
- support for good regulator practice.

The Public Finance System also influences the performance of regulatory systems.

New Zealand's institutional arrangements for regulatory oversight are comparatively under-developed:

- While the RMS sets out expectations and guidance for agencies, there is very limited central monitoring and assurance.
- There is limited data available on overall system performance, or overall impacts on regulated parties.
- There are relatively few RMS levers focused on implementation of regulatory proposals and the ongoing performance of regulatory systems.

Options to strengthen regulatory oversight to lift regulatory system performance include:

- setting higher standards and requirements for new regulatory proposals, for instance through strengthened RIA requirements
- identifying and addressing issues in existing regulatory systems, for instance, through more systematic reviews
- building a better shared central picture of performance, costs and impacts, for instance through work to better identify impacts and costs on regulated parties
- introducing or augmenting tools and structures to support an increased focus on regulatory quality, for instance, an enhanced regulatory oversight body.


A key consideration in each of these areas is how to balance the benefits of greater centralisation with the need to maintain departmental capability and accountability for good regulatory management.

End



20230545 TOIA Binder

Item
Page 36 of 6





Introductory Meeting Minister for Infrastructure

NOVEMBER 2023

Key contacts at the Treasury



Leilani Frew

Deputy Secretary, Financial and Commercial

Responsible for the Commercial
Performance and Governance
and the Financing Infrastructure
and Urban Development
directorates and New Zealand
Debt Management.



Chris Chapman

Director, Financing,
Infrastructure and Urban
Development

Responsible for Export Credit, and for teams advising on housing, building and construction, infrastructure, transport, communications and issues impacting on public debt or the Crown balance sheet.



Chris White

Director, Commercial
Performance and Governance

Responsible for delivering commercial, investment, performance and governance advice for the Crown's commercial shareholdings and financial institutions.




Jayne Winfield

Chief Government Accountant

Responsible for producing the
Financial Statements of
Government, and lifting,
Government Finance
Professional performance, and
the Investment Management
System.

Purpose and Summary



Purpose and Contents of this Briefing

The purpose of this briefing is to support your early engagements with the Treasury. It sets out the Treasury's view on New Zealand's infrastructure context, your portfolio responsibilities and levers, relevant Government priorities and issues you may wish to engage on, and upcoming engagement and decisions.

This briefing is intended to provide context for subsequent, more detailed conversation between you and the Treasury and related advice (directly or directly) and incoming Minister briefings that you will receive.

We are ready to provide advice on these, and other topics.- including your first 100 days - at your convenience.

Page	Section
3 - 6	Section 1: Purpose and Summary
7 -11	Section 2: New Zealand Infrastructure Context and Crown Portfolio
12 - 15	Section 3: Your Responsibilities and Levers
16 - 20	Section 4: Your Priorities and Commitments
21 - 24	Section 5: Upcoming Engagement and Decisions

Executive Summary

- Infrastructure is an important sector in New Zealand's economy: supporting economic growth and living standards of our communities; enabling the efficient movement of goods and people, creating jobs and boosting local economies; powering our industries and businesses; enabling access to essential services for citizens and communities; and facilitating housing development.
- In 2021, Te Waihanga New Zealand Infrastructure Commission (the Commission) published New Zealand's infrastructure strategy with their assessment that the country has a public infrastructure gap of approximately \$104 billion. The Commission proposed 68 recommendations to improve the performance of New Zealand's infrastructure, across 5 cross cutting themes:
 - (1) An enabling planning and consenting framework;
 - (2) Better decision making;
 - (3) Improving funding and financing;
 - (4) Building workforce capacity and capability;
 - (5) Accelerating technology use
- The Crown has a significant role in addressing the challenges outlined in the strategy and to improve the infrastructure investment outcomes for New Zealanders through its funding, investment and reform programs as well as through changes to legislation, regulation and other institutional system settings.
- The Infrastructure Action Plan 2023 outlines current activities being undertaken to address some of the issues outlined in the Infrastructure Strategy.
- The Crown has a significant investment programme with over \$72 billion of investment currently in delivery and a further \$135 billion in planning. However, public sector (Crown and local government) capability and capacity as well as public sector governance expertise is stretched, and market capacity remains a key issue. Together, these are contributing to further cost escalation, value for money pressures and contractor claims issues.
- Given the economic and fiscal impacts of the Crown's infrastructure activities and risks, the Treasury has a significant interest in the performance of the Crown's investments in the sector and of the system. Treasury supports the Government's infrastructure activities through the provision of policy advice; budget analysis; funding and financing options; investment monitoring and assurance; and specialist advisory capability across the infrastructure lifecycle.

Executive Summary

- Alongside your responsibilities for the Infrastructure portfolio, you also have ownership responsibilities for the New Zealand Infrastructure Commission Te Waihanga and Rau Paenga. Treasury supports you in these responsibilities through the provision of advice in the areas of ownership, investment performance (at a system and investment level), board appointments, funding and financing, infrastructure strategy and policy, and other infrastructure related commercial matters and issues.
- We are ready to advise you on what we anticipate may be your key 100 Day Plan commitments, including on the
 establishment of a National Infrastructure Agency.
- Whilst several improvements to the Crown's infrastructure system have been implemented alongside the allocation
 of significant levels of capital funding in recent years, there are areas that still need to be strengthened to enable a
 well performing integrated infrastructure system that supports effective decision making and delivery.
 Specifically:
 - (1) Greater alignment and prioritisation of investment and funding decisions with strategic planning; infrastructure pipelines; whole of life affordability; existing asset utilisation and maintenance; quality business cases; government and market capacity; and value for money.
 - (2) Enhanced investor assurance monitoring, reporting and if necessary, centralised policy or commercial positions, across the investment lifecycle of infrastructure projects and programs.
 - (3) Sustainable funding and financing approaches and mechanisms, including for local government.
 - (4) Strengthened governance and accountability.
- We would welcome the opportunity to brief you on the work completed to date on strengthening the Crown's
 infrastructure system and discuss other recommendations to improve performance and delivery.
- We are ready to advise you on your upcoming decisions in respect of your ownership responsibilities as well as other issues that you may wish to be briefed on in the short term.

20230545 TOIA Binder

Page 42 o

NZ Infrastructure Context and Crown Portfolio

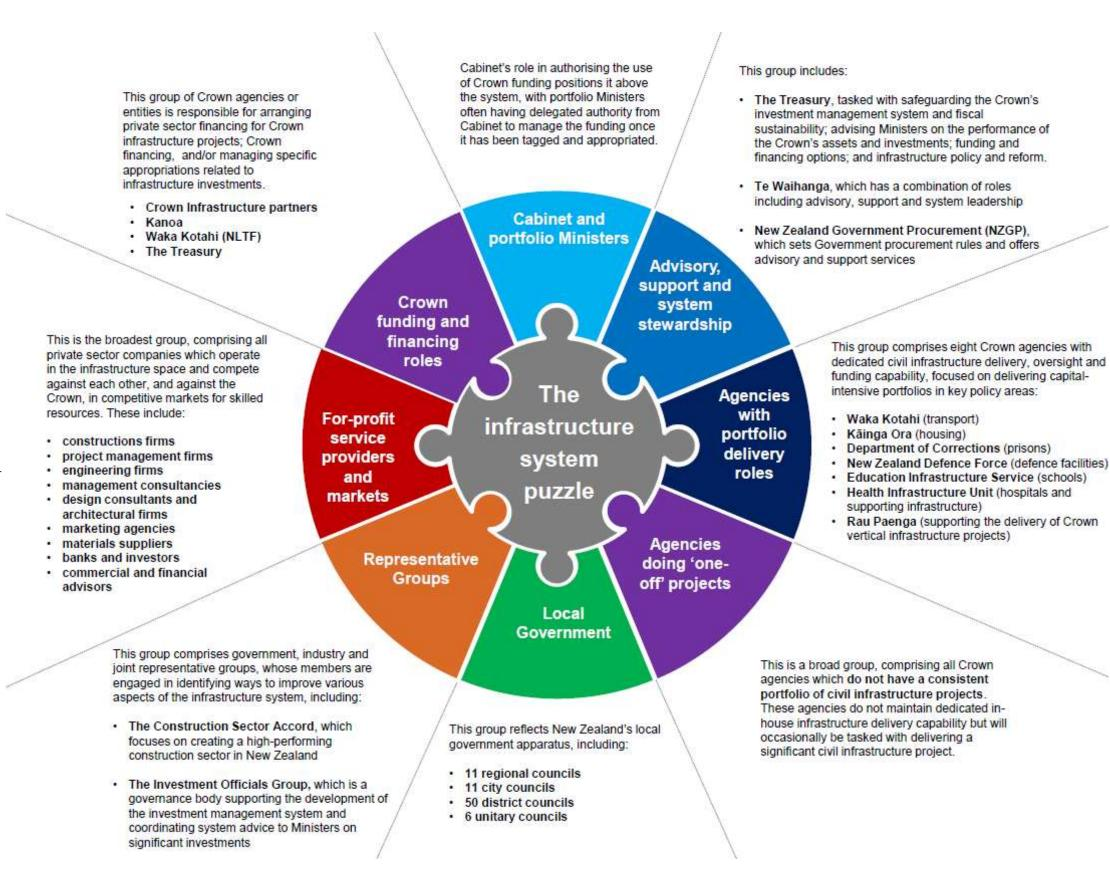


New Zealand Infrastructure Context

Infrastructure is an important sector in New Zealand's economy: supporting economic growth and living standards of our communities; enabling the efficient movement of goods and people, creating jobs and boosting local economies; powering our industries and businesses; enabling access to essential services for citizens and communities; and facilitating housing development.

It is a complex system with several characteristics:

- A multitude of public (Crown and local government) and private sector participants across the lifecycle of infrastructure assets: planning, design, construction, operations, ownership, funding and financing.
- Multi sector, often categorised as economic (energy, telecommunications, transport, waste and water); social (hospitals, schools, prisons, parks, libraries, cultural and arts centres and community buildings; and/or natural environment (the interconnections and interdependences between economic and social infrastructure and the natural environment).
- Infrastructure assets can be interconnected, interdependent and intergenerational providing shared services to a large number of users and beneficiaries
- Involves significant, lumpy investment for new developments as well as whole of life maintenance and operations although funding sources (paying for the capital investment and ongoing maintenance of infrastructure – user charges or tax revenues) and financing utilisation (upfront payment of capital investment, significant maintenance and/or working capital that is repaid via funding sources) differ across sectors.



New Zealand Infrastructure Context

New Zealand's provision of infrastructure has not kept pace with the growing needs of our population, resulting in a lack of housing affordability, a short fall in housing supply and infrastructure to sustain the current and future stock.

Our existing infrastructure does not meet our economic or social needs and requires investment in asset renewal and maintenance..

In 2021, Te Waihanga – New Zealand Infrastructure Commission (the Commission) published New Zealand's infrastructure strategy with their assessment that the country has a public infrastructure gap of approximately \$104 billion.


Whilst increased investment is needed, the current infrastructure pipeline is significantly larger than there is public and private sector capacity to deliver.

Current market conditions indicate:

- receding construction cost inflation albeit costs are now from a new higher base;
- upward cost pressures still exist because of tight labour markets, competition for specialist skills;
- capacity constraints in the materials sector coupled with lower NZ exchange rates; and
- limited immediate capacity for new work among Tier 1 contractors notwithstanding a slowing down of the wider construction sector.

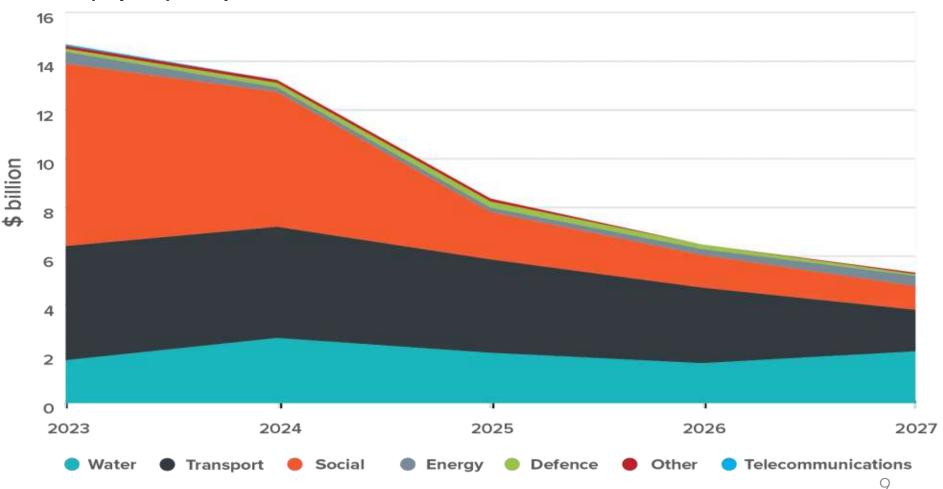
A well-functioning and performing infrastructure system that recognises the need to balance the above complexities and constraints alongside integrated planning and delivery is critical to our ability to address the housing affordability and infrastructure investment needs of New Zealand.

Current activity in the New Zealand Infrastructure System



Spending in transport, water and social sectors dominates infrastructure spending over the next five years.

Forecast project spend by sector 2023-2027

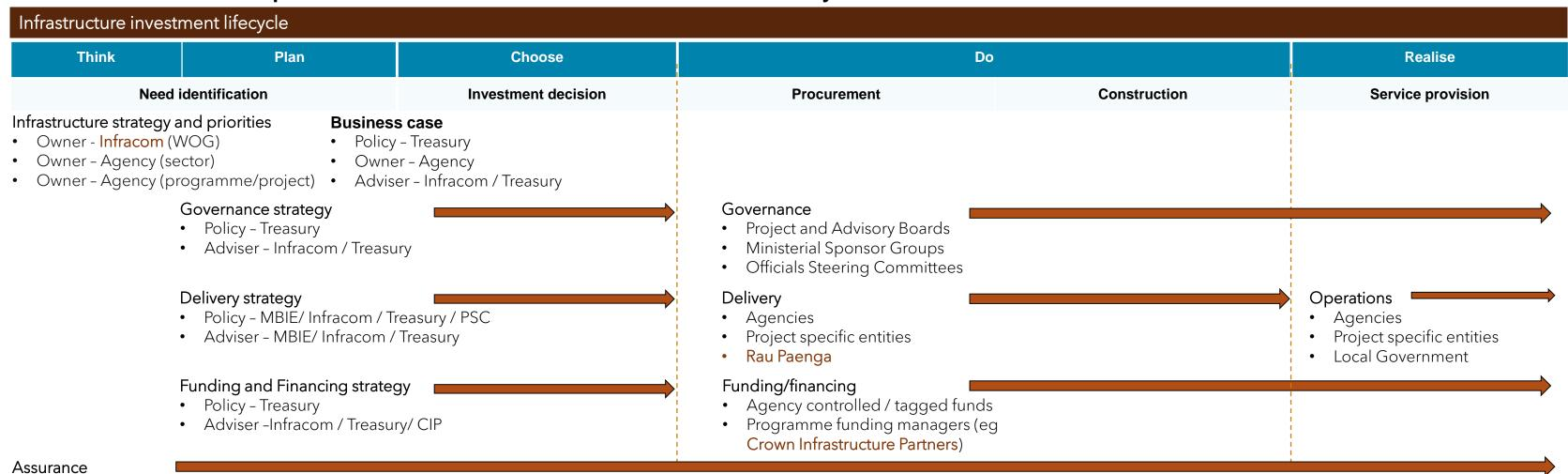


s9(2)(j)

Key Crown Infrastructure Participants

- There are several Crown parties supporting the delivery of the public infrastructure through various roles across the investment lifecycle. In particular, the roles support Government to make policy and investment decisions (Think, Plan and Choose) and then to implement and monitor the implementation of those decisions (Do and Realise).
- Whilst the key delivery agencies have accountability for the delivery of specific projects within their portfolios, there are four key entities that have roles that support the Crown across its entire capital portfolio.
 - New Zealand Infrastructure Commission Te Waihanga: established to provide strategic leadership and coordination in infrastructure planning and development, including the 30 year infrastructure strategy for NZ, coordinating and prioritising infrastructure planning and providing advice on infrastructure policy and investment decisions.
 - Rau Paenga: established to delivery remaining post-earthquake anchor projects in Christchurch and providing vertical and horizontal delivery services, including entering and managing construction contracts, for Crown agencies, particularly where infrastructure delivery is not a core role.
 - Crown Infrastructure Partners: established to manage certain Crown Infrastructure Funds and/or appropriations, raise private capital under the IFF Act to fund public infrastructure and support housing growth and overseeing the delivery of connectivity infrastructure.
 - Treasury: specific to infrastructure, supports Ministers across the infrastructure lifecycle with key roles in assurance reporting (Investment Management System), policy ownership (business case, gateway, funding and financing mechanisms), major project/capital analysis, and issues resolution from a whole of Crown perspective.

Crown Infrastructure Participant Roles Across the Infrastructure Investment Lifecycle



- Treasury (WOG)
- Agency (Programme/project)
- Infracom / OAG (specific projects/programmes)

20230545 TOIA Binder

Page 47 o

Your Responsibilities and Levers



Your Portfolio Responsibilities and Levers

Portfolio responsibilities

- The infrastructure portfolio is a system strategy and leadership role and cross over many Ministerial portfolios, Department and Agency responsibilities.
- As Minister for Infrastructure, you have direct responsibilities and may also have additional indirect or shared responsibility for specific infrastructure governance and outcomes as agreed in your Portfolio Delegation Letter from the Prime Minister, Letter of Priorities from the Prime Minister, and/or agreed by Cabinet, from time to time.
- Your direct portfolio responsibilities are:
 - Setting the Government's infrastructure strategy
 - Administering the Utilities Access Act 2010
 - Establishing the National Infrastructure Agency

Portfolio levers

Key levers to assist you in undertaking your portfolio responsibilities, include:

- Managing the implementation of the Government's response to the long-term infrastructure strategy produced by the Infrastructure Commission in 2022. The Action Plan is not a legislative requirement but rather a tool to bring together the implementation activities occurring across the system and monitor progress. The Infrastructure Commission is required to publish its report on the Government's progress on the Action Plan by June 2024.
- In respect of the Utilities Access Act 2010, which governs the National Code of Practice for Utility Operators' Access to Transport Corridors (the Code). The Code provides a framework for corridor managers and utility operators to manage transport corridors in a manner the enables access, efficiencies and minimal disruptions and costs. A new version of the Code is due to be submitted for your approval in early 2024.
- Maintaining strong and collaborative working relationships with the Minister of Finance on the important links between the Infrastructure and Finance portfolios, including the fiscal significance of many infrastructure decisions and your Ministerial colleagues with sector infrastructure responsibilities to ensure that infrastructure activities across their portfolios are aligned to deliver the long-term infrastructure outcomes the Government is seeking.
- Utilising Treasury's Investment Management System to enhance consistent infrastructure assurance oversight, monitor investment progress and actively manage emerging risks and issues.

Your Ownership Responsibilities and Levers

Ownership responsibilities

You have direct ownership responsibilities for the oversight and performance of:

- New Zealand Infrastructure Commission Te Waihanga as responsible Minister; and
- Rau Paenga Limited as joint shareholding Minister with the Minister of Finance; and
- s9(2)(f)(iv)

Ownership levers

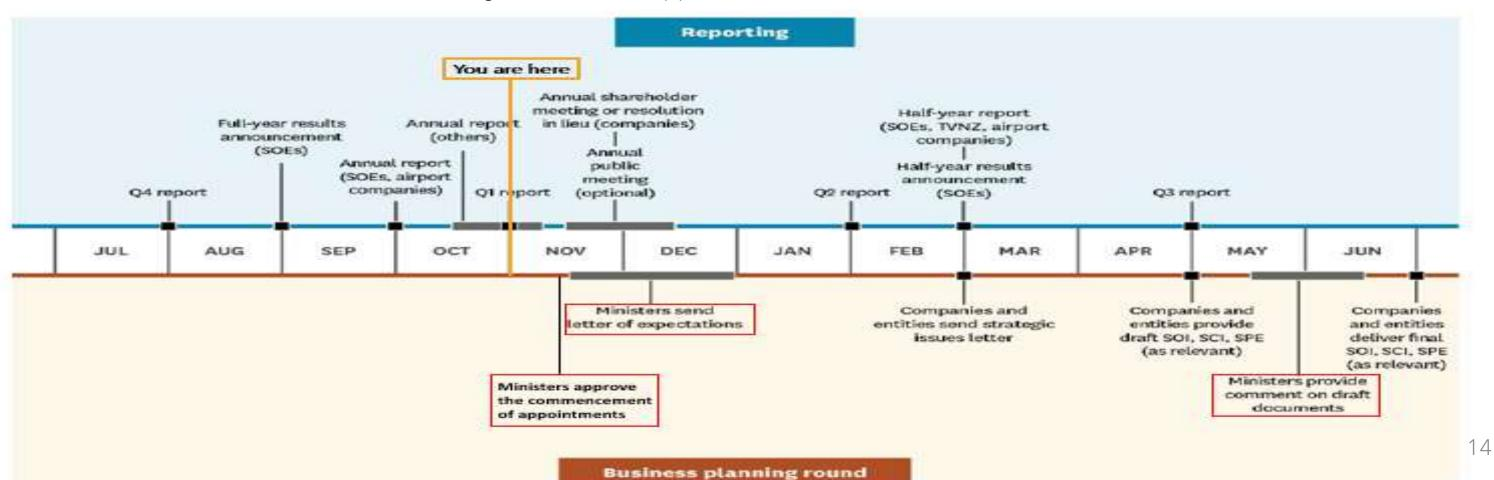
Being clear about the Crown's ownership purpose Appointing high-performing, effective boards

- Provides direction for the application of legislative and other levers.
- Drives the Commission and Rau Paenga's engagement with you on achieving these purposes.
- Guides our advice on the performance of, and our engagement with, the Commission and Rau Paenga's Boards and management.

- High-performing boards need a balance of capabilities, skills and experience, and diverse perspectives to drive performance of the company.
- Governance is the responsibility of the Commission and Rau Paenga's boards, which are appointed by Ministers, subject to Cabinet approval
- The Boards operate at arm's length from Ministers to develop the overall strategy for their organisations and appoint a CEO.

Setting expectations

- The annual business planning process allows you to set financial and other expectations and provide feedback to boards.
- Boards consider your letters of expectations as they develop and confirm their strategies each year.
- Clear expectations enable us to reinforce and assess performance.



How We Support You

Through stewardship of the Investment Management System and fiscal and second opinion advice, Treasury supports you in your <u>Portfolio Responsibilities</u> in the following areas:


- Sector Leadership leadership role in infrastructure project and service delivery initiatives and reform implementation, including financial analysis, commercial negotiations and structuring of financing products
- Advice robust economic, fiscal, commercial and financial advice (frameworks, business cases review, financing, commercial PTEs.)
- Policy & Products ability to share and discuss excellent thought leadership and innovation (PPP Guidelines, BP2, contingency valuation, urban renewal framework, value capture).
- Assurance and Reporting whole of system investment monitoring and reporting, including identification of issues and trends impacting performance and delivery.
- Oversight governance representation on major project and advisory boards to support implementation and delivery
- Relationships good relationships across Government, other jurisdictions, external stakeholders and industry.
- People deployment of highly skilled and specialist capability staff with diverse public & private experience.

Treasury supports you in your capacity as a <u>responsible Minister</u> for the Infrastructure Commission and <u>joint Shareholding</u> <u>Minister</u> of Rau Paenga in the following areas:

- Ownership: What the Crown is seeking to achieve through ownership of its entities and advice on appropriate form and structure of new entities.
- **Performance**: How entities are performing and delivering against their ownership, legislative, Ministerial, and strategic objectives. Includes business planning process, including developing letters of expectations, regular update meetings with you, regular state of play updates and comprehensive performance reporting every 6 months.
- Governance: How the capabilities, skills and experience of boards contribute to the success of entities. Advice on appointments, reappointments, retirements and resignations and director Remuneration;
- Commercial: How the Crown can best deliver commercial outcomes through its ownership, for example, as a potential means of intervention in certain sectors, or what are the ownership implications and options if market disruption significantly affects some business models. Commercial advice is provided on an as-needed basis.

20230545 TOIA Binder

Your Priorities and Commitments



100 Day Plan Commitments

We are keen to understand what your key interests and priorities are for the commitments in the 100 Day Plan, particularly where the commitments may relate to other Ministerial portfolios. The following are our initial comments on what we anticipate could be priority areas. Please let us know if there are any missing and whether you would like to receive further advice on any of the 100 Day Plan commitments.



National Infrastructure Agency

Establish a National Infrastructure Agency - We understand you may wish to repurpose Crown Infrastructure Partners and the New Zealand Infrastructure Commission for the new agency to:

- Prioritise regional and national projects of significance.
- Facilitate or procure funding for regional and national projects of significance.
- Procure from government agencies for appropriate Crown projects.
- Oversee procurement from the private sector

s9(2)(f)(iv)

In establishing the new agency, we recommend the opportunity is also taken to enable greater clarity of roles for all entities in the Crown infrastructure system and minimising duplication. In this regard, we are keen to understand additional scope details and preferences for the agency.

We expect to provide you with early advice on the key considerations in respect of purpose, function and form, key implications for existing agencies and implementation options by the 6th of December and would welcome the opportunity to discuss our advice at your earliest convenience. Following your feedback, we expect to prepare more comprehensive advice that will support you to report back to Cabinet with recommendations for establishing the agency.

Alongside the work to establish the agency, there are a range of existing powers and functions that could also be used in the short term to immediately begin to deliver on some of your priorities, such as the appointment of board members and setting expectations through the statutory annual business planning and reporting process.



Cyclone and Flood Recovery

Regional requirements for recovery from Cyclone Gabrielle and other recent major flooding events - we note that there were a number of initiatives put in place to support communities affected by Cyclone Gabrielle and the Auckland Floods. We are able to brief you on these initiatives and their status if that would be of interest.



Funding and Financing

s9(2)(f)(iv)



Housing and Resource Management

Repealing the Natural and Built Environment Act and the Spatial Planning Act - The RM system should work more efficiently to better enable economic growth and achieve environmental outcomes whilst enabling greater urban intensification and expansion. We can advise you on different approaches to improving the system, the feasibility of which will vary depending on the desired scale of change, timeframes, and resourcing levels. This includes advising on the approach to delivering a fast track consenting pathway.

Begin work on the Going for Housing Growth policy - we agree that land and infrastructure constraints are fundamental drivers of housing affordability. s9(2)(f)(iv)

s9(2)(f)(iv)

2

Water Services reform

Repeal Three Waters Legislation - there may be opportunities for using the legislative vehicle to repeal the existing Water Reform legislation to put in place provisions that could assist in delivering the Government's overall water services reform policies (e.g. economic regulation regime for water services, facilitating voluntary amalgamations).



Transport

s9(2)(f)(iv)

s9(2)(f)(iv)

Withdraw funding from Let's Get Wellington Moving - this will involve unwinding arrangements between Waka Kotahi and local government. The implications for existing projects will need to be considered by the Waka Kotahi Board, taking into account amendments to the GPS. The signalled second Mt Victoria tunnel will have fiscal implications.

Stop the Auckland Light Rail project - the detailed Business Case for ALR was to be completed in early 2024, however the company (ALR limited) have paused some work to await the new Government's direction. In ceasing the project, there may be a case for finalising parts of the business case, as it will provide a key evidence base for future transport investment in the corridor.

Other Priorities and Commitments


In addition to the 100 Day Plan commitments, we note under the Coalition Agreements and the National Party's Policy manifesto documents, that there are a number of infrastructure and infrastructure related commitments...

We have extracted some of the key commitments into the table below and indicated where we expect we will support you with advice directly in your responsible Minister role; jointly with the responsible delivery agency in your Portfolio Minister role; or as part of our Investment Management or second opinion roles.


We would welcome your feedback on whether you would be interested in receiving our advice on these (or any other matter) as it is developed.


	System and institutional settings	Strategy and planning	Funding and financing	Local Government	Transport	Water	Housing
Coalition Policy Programme	Regional Infrastructure Fund	Strategic infrastructure prioritisation. 30 year pipeline.	Road user charging. Innovative funding and financing tools. Investment opportunities for super funds.	City and Regional Deals with PPPS, value capture and tolling. Financial incentives to enable housing.	Marsden Point rail and and dry dock options. Regional transport upgrades. EV charging infrastructure.	Financially sustainable water delivery models.	IFF Act Reform.







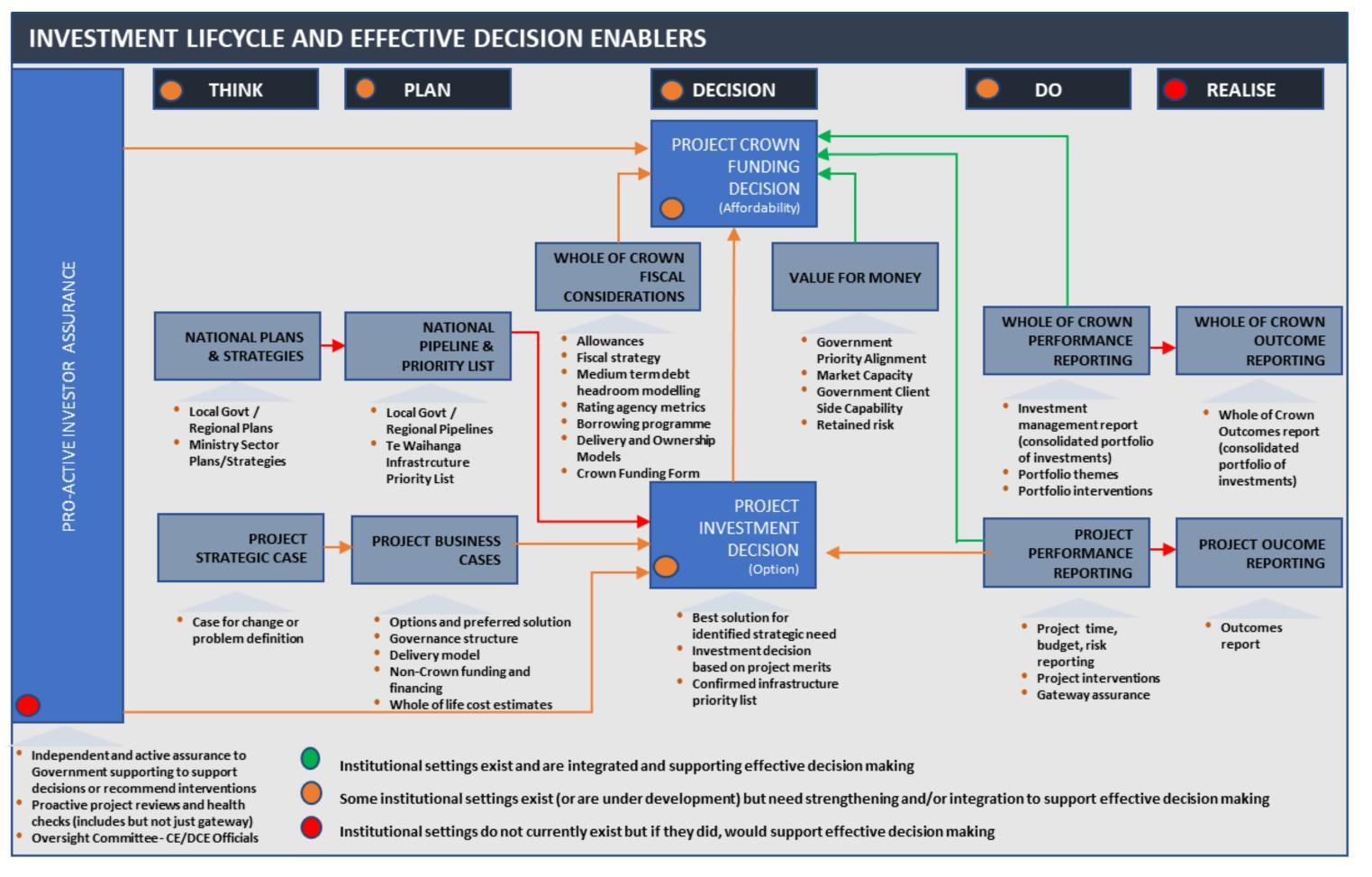






Improving Decision Making and Investment Assurance

An effective investment decision-making and assurance system has the core elements described in the diagram below. The investment system has some areas functioning well, and others that could benefit from improvements. These include: strategic planning, infrastructure needs pipeline, strong whole of life cost estimation, consistent quality business cases, pro-active investor assurance practices or funding disciplines that require (or enable) Crown agencies to prioritise within long term capital funding envelopes before seeking new funding.



Improving Infrastructure Performance and Delivery

Treasury Investment Management System supports Cabinet to govern the performance and delivery of the Crown's infrastructure investment portfolio.

There have been improvements to clarify Cabinet's expectations on agencies including:

- greater focus on Chief Executive accountability and asset management and longer-term planning,
- Quarterly reporting on the Government investment portfolio to Cabinet,
- Cabinet decision point earlier in the planning process to enable greater Cabinet oversight and direction, and
- sharing of Gateway reviews with Ministers as part of business case approvals.

A contract dispute resolution function has been established in Treasury to assist Government and delivery agencies to consider whole of Crown implications and solutions to the rise in contractor claims across our major infrastructure projects.

There are a number of areas where the performance and delivery of the portfolio can be improved, including:


- Reporting on agency adherence to Cabinet's expectations for investment management
- Supporting you to put in place strong governance of the investment portfolio through a potential oversight
 committee comprising infrastructure delivery ministers that can regularly monitor and report on the performance
 and progress of major infrastructure investments at a whole of Crown level, commission centrally supported
 interventions to resolve significant issues, and facilitate policy development or updates to enable more effective
 performance and delivery.
- Reprioritisation of the investment portfolio to better match market and fiscal capacity (including operating funding requirements) and alignment with your priorities, commitments and continued value for money.
- Further improvements to investment system settings, with a focus on updating the planning and assurance frameworks (Better Business Case and Gateway) and providing guidance in areas such as funding and financing, project governance and cost estimation.

Please indicate whether advice on further improvements to investment decision making, investor assurance, and/or improving infrastructure performance or delivery would be of interest to you.

20230545 TOIA Binder

Ite
Page 56 o

Upcoming Engagements and Decisions



Upcoming Engagements and Decisions

Upcoming Engagements with Crown Infrastructure Agencies

We expect the following entities will seek introductory meetings with you, if they have not already. Consistent with the support we provide to other responsible Ministers, Treasury is available to assist with organising, setting agendas, preparing briefings and attending these meetings with you

Entity	Expected Engagement
New Zealand Infrastructure Commission - Te Waihanga	As their new responsible Minister, the Commission is expected to provide you with their Briefing for the Incoming Minister and seek a meeting with you. We expect that one of the key matters they may wish to discuss with you is their proposed approach to the development of the a 30-year infrastructure pipeline priority.
Rau Paenga	As one of their new shareholding Ministers, Rau Paenga is expected to provide you with their Briefing for the Incoming Minister and seek a meeting with you.
Crown Infrastructure Partners	CIP have prepared a Briefing for you as the Minister for Infrastructure outlining their functions, work and proposals to facilitate financing for infrastructure projects.

Upcoming Decisions

As outlined in Treasury's incoming Minister's briefing to you, there are three matters that require your attention and decisions before the end of 2024.

Issue	Summary	Timing of Advice (Decision Required)
Board appointments	In 2024, three Director terms are due to end on the Commission board and four Director term ends are due on the Rau Paenga board. Your decision is required in November/December for the Deputy Chair of the Commission and two positions for Rau Paenga, which includes the Chair. Your decisions for the remaining term ends will be sought in 2024.	On or by 5 December (by19 December)


Upcoming Treasury Advice

We will provide the following advice for your consideration over the next 2-3 weeks. Please let us know if you are interested in receiving our advice on other issues referred to in this pack. We will update your office on expected timing of our advice as soon as possible.

Subject	Summary
National Infrastructure Agency	Treasury's early advice on the key considerations relating to the purpose, functions and form of a National Infrastructure Agency, any implications for existing entities, and implementation options (on or before 6 December 2023)
Parakiore Recreation and Sport Centre project	Report providing you with and overview and update on the delivery of and disputes with the construction contractor of the Christchurch sports centre.
Waikeria Prison project	s9(2)(i) and s9(2)(j)
Infrastructure investment pipeline and market capacity	Briefing on Treasury's recommended approach to re-prioritise and sequence the current investment portfolio to address ongoing and increasing cost escalations and delivery risks.
Other issues	You may wish to receive advice on other matters of interest or have advice referred to you: Iocal government sustainability, Infrastructure financing, water reform, Regional and city deals, Options for implementing your policies around long-term infrastructure planning (including approach to Infrastructure Strategy and Government Response, Infrastructure Reference Group projects, or Projects experiencing significant disputes or signaficant cost overrun.



20230545 TOIA Binder Item 4
Page 60 of 68





Meeting with the Minister for Regulation

NOV 2023

Achieving your objectives for the Regulation Portfolio

The aim of this slide pack is to facilitate an initial discussion on how we can best support you to achieve your objectives for improving the quality of regulation.

It covers:

- The current role of Treasury and other key agencies in the Regulatory Management System (RMS)
- Existing levers for ensuring New Zealand's 180-200 regulatory systems are performing well
- Our view on gaps and opportunities and how these interact with your policy priorities, namely:

Legislate to improve the quality of regulation, ensuring that regulatory decisions are based on principles of good law-making and economic efficiency

Establish a new government department required to assess the quality of new and existing legislation and regulation

In consultation with the relevant Minister, carry out regulation sector reviews

The performance of New Zealand's regulatory systems

As you have noted, poorly-performing regulatory systems impose significant costs. They can limit freedoms, stifle innovation, fail to protect communities from harm, or give rise to other unintended consequences

- Regulatory systems comprise a set of rules, organisations and activities that share a common policy objective. They extend beyond legislation to include activities like service delivery, monitoring and enforcement, and intelligence and risk management. Issues can arise in relation to all these areas.
- International survey data suggests that New Zealand's regulation performs well relative to the rest of the world. However:
 - New Zealand has experienced some high-profile and costly regulatory failures, and there are many examples of less visible failures, resulting in inefficiencies, excessive costs and other unintended consequences
 - costs on businesses are likely to be significant while there are no recent estimations, total compliance costs for businesses were estimated at around \$6.2 billion in 2012, and the business sector has recently expressed concern over new or changing regulatory requirements
 - we have identified multiple barriers to best practice regulatory performance across a range of regulatory systems, including over-use of legislative responses, poor design and implementation and widespread capability and capacity issues.
- Ensuring the RMS works effectively will be central to improving regulatory quality.

The Treasury's current role

The RMS is the set of policies, institutions, tools, and processes employed by central government to help it develop, deliver, and maintain high quality regulation that does not impose unnecessary costs.

• The Treasury's current role focuses on strategic co-ordination and oversight of the RMS, as well as responsibilities for some key parts, including:



Leading advice on how to improve **the Regulatory Impact Analysis (RIA) system**;

administering the RIA requirements for regulatory proposals including provision of guidance and training, and undertaking QA of around 10 significant departmental RISs per year



Setting expectations, and providing guidance and support to agencies to help them meet their **regulatory system stewardship** obligations



Identifying and working to address

systemic regulatory issues that cut
across regulatory systems and agencies.



Supporting the Secretary to the Treasury in her role as **public service functional lead** for regulatory system stewardship



Administering the **disclosure statement** requirements



Advising on New Zealand's **international obligations** in relation to Good Regulatory
Practice (GRP)

• Other agencies with lead responsibilities in relation to elements of the RMS are the Parliamentary Council Office (PCO), the Ministry of Business, Innovation and Employment (MBIE), and the Ministry of Justice (MoJ) - see **Annex 1**.

Current RMS expectations, levers, and roles

International commitments (CPTPP, UK-NZ FTA, EU-NZ FTA) and OECD recommendations on good regulatory practice.

Maintaining/improving existing regulatory systems

Sources of expectation and requirements

- 2017 Government expectations for good regulatory practice
- The Secretary to the Treasury's Regulatory Stewardship functional lead role
- Public Service Act 2020 includes CE responsibility for stewardship of legislation
- Cabinet's regulatory system stewardship reporting requirements

The Treasury's current RMS work

- Advice to Ministers on options to improve regulatory performance
- Guidance on regulatory stewardship ("Starting out with regulatory stewardship: a Resource")
- Support peer learning, including through the Community of Practice, co-convened with MBIE's G-REG initiative)
- Implementation of regulatory system reporting requirements
- Support to Regulatory Stewardship functional lead role and RegCEs
- Regulatory stewardship reflected in value for money advice

Other agencies' roles in the RMS or related roles

- Regulatory CEs a subset of CEs who provide support to the Regulatory Stewardship functional lead role.
- MBIE and G-REG (CoP, regulatory capability building)
- PCO, e.g, improving access to primary and secondary legislation
- PSC, e.g, the inclusion of regulatory stewardship in the Agency Capability Framework.

Proposals for new or amended legislation

- Cabinet Circular CO (20) 2: Impact Analysis Requirements
- Cabinet Circular CO (13) 3: Disclosure Requirements for Government Legislation
- 2017 Government expectations for good regulatory practice
- Advice to Ministers on the RIA system and disclosure statement requirements.
- Advice to agencies on meeting RIA requirements
- Templates and guidance for RIS and Disclosure Statements, and for QA of RISs
- RIA Online, RIA and QA training, compliance monitoring for RIA, RIA Community of Practice, and QA of significant RISs.
- The Policy Project's frameworks and tools (DPMC)
- PCO drafting and publication; LDAC guidelines and advice
- G-REG e.g. building regulatory capability to support implementation
- MBIE impacts of regulation on business; international regulatory coordination
- MoJ promoting the rule of law and providing advice/QA on relevant regulatory proposals

Current gaps and opportunities

We agree that more attention and resource should be devoted to management of regulatory quality – particularly in light of the resource invested in fiscal management and oversight.

- New Zealand's institutional arrangements for regulatory management are relatively under-developed. More specifically:
 - While the RMS sets out expectations (and guidance) for agencies, there is very limited central monitoring and assurance that those expectations are being met. At the same time, the incentives for agencies (and Ministers) to systematically meet expectations are not particularly strong.
 - There are relatively few RMS levers focused on good implementation of regulatory proposals and the ongoing performance of regulatory systems noting that regulatory failures and/or regulatory burden often stem from how legislation is operationalised.
 - There are also very few RMS levers enabling coordination/oversight across regulatory initiatives noting that regulatory burden can also stem from the cumulative impacts of individual initiatives.
 - Relatedly, there is patchy data available on the performance of regulatory systems, or overall impacts on regulated parties over time.

Areas of potential focus

- As you propose, a strengthened regulatory oversight function, based on a well-functioning RMS, will help to improve the quality and reduce the cost of regulation.
- Based on your policy priorities, we see four key areas for focus:



Setting higher standards and requirements for new regulatory proposals – including investigating a more centralised quality assessment function for all new regulation, and more robust CBA practices



Identifying and addressing issues in existing regulatory systems - including advising on a process, priorities and scope for inquiries into regulation of specific sectors




Building a better shared central picture of performance and costs - including options to improve understanding of regulatory impacts on stakeholders (including ensuring alignments between the proposed Rural Regulation Review Panel and the RIA system)



Introducing or augmenting tools and structures to support an increased focus on regulatory quality - including considering the scope, form and structure of an enhanced regulatory oversight agency and advising on a Regulatory Standards Act

- A key consideration in each of these areas is how to balance the benefits of greater centralisation with the need to maintain departmental capability and accountability for good regulatory management and stewardship of individual regulatory systems.
- How you wish to strike this balance will inform decisions on the types of functions a new regulatory agency could undertake.

20230545 TOTA Binder



Next Steps

- We can provide you with more detailed advice on how to progress the Government's priorities for improving the quality of regulation.
- We also propose to provide you with advice on:
 - how New Zealand's international commitments on good regulatory practice and Cabinet's impact analysis requirements might apply to regulatory proposals in the 100-day action plan.
 - bringing into force a new Cabinet Office circular on RIA requirements and implementation of the changes.
 - a required report-back to Cabinet on the proposed details of minimum common requirements for agencies to provide advance public notice of planned regulatory changes and periodic reviews.



Annex 1:Other key agencies

Other agencies with lead responsibilities in relation to the Regulatory Management System are:

The Parliamentary Council Office (PCO)

- Delivers legislation for, and supports informed legislative decision making by, the Government.
- Provides trusted and central access to primary and secondary legislation through the NZ Legislation Website.
- Leads improvements to the quality of and access to legislation, including for legislation not drafted and published by the POC.
- Provides secretariat and advisory support for the Legislation Design and Advisory
 Committee and the Legislation Guidelines.

The Ministry of Justice (MOJ)

- Has general policy responsibility for promoting the rule of law and upholding the legitimacy of New Zealand's constitutional arrangements
- Advises, and may also provide quality assurance, on legislative proposals impacting on human rights, offences and penalties, and courts and tribunals.

The Ministry of Business, Innovation, and Employment (MBIE)

- Has a leadership roles on the business impact of regulation and for promoting international regulatory co-operation.
- Shares with Treasury the responsibility for representing NZ in international policy fora, and for co-ordinating contributions to international benchmarking studies of regulatory quality and good regulatory practices.
- Hosts, and is the key funder of the cross government regulatory practice initiative (G-REG).