

Writing for Immigration Officers - PPI

Released under On.



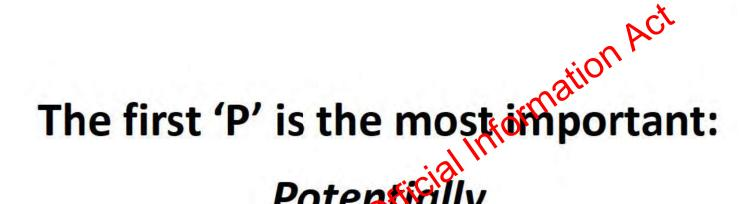
### What is a PPI?

- Potentially Prejudicial Information
- formal statement notifying a client of INT's concerns
- information we have about an applicant that could mean we cannot approve their application.
- information that could be prejudicial to the applicant's success
- factual information or material that will or may adversely affect the outcome of the application





# Why do we send PPI letters?





Potentially

Potentially

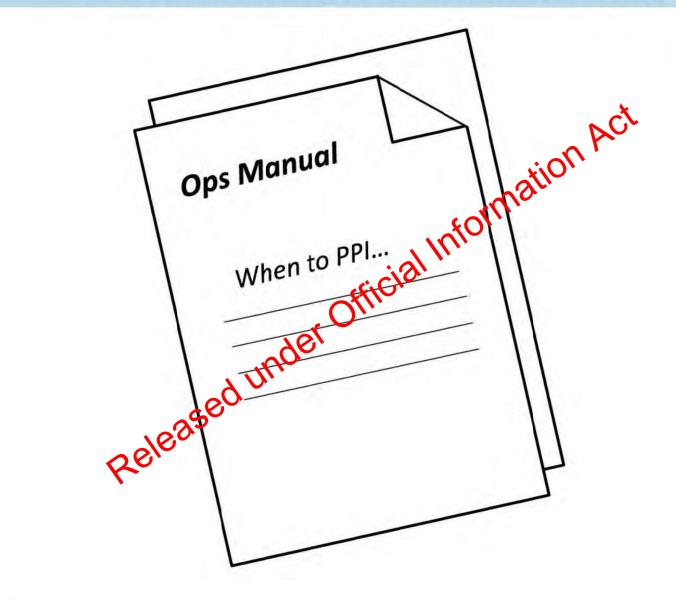
Potentially

Potentially

PPI does not necessorily mean the application will be declined



# Do we always need to PPI?





### Plan it





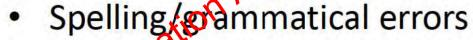
## **Comparing PPIs**



#### **Good PPI**

- Structured headings
- Gives specific reasons for concerns
- Clear and concise language
- Neutral tone
- Relevant instructions highlighted
- Explains what applicant needs to do next

#### **Bad PPI**



- Doesn't clearly explain the reasons for INZ's concerns
- Doesn't sound open to applicant's response
- Gives incorrect timeframe for response
- Unclear what the applicant is being asked to provide





### Write it - SIAC model:

 State the facts/evidence Situation What are the concerns/relevant instructions Instruction • Therefore your xxxxxxxxdoes not appear to meet instruction xxxxxxxx... **Assessment** 

Conclusion

May be declined





## SIAC example

#### Situation (state the facts/evidence)

Clause 4.2 of your employment agreement allows your employer to reduce your hours of work below 30 hours per week.

#### Issue

Immigration instructions at WK3.5(a)(i) state that offers of employment to Essential Skills work visa applicant must be for full-time employment. As defined by immigration instruction W2.2.10, full-time employment is considered to be at least 30 hours work per week.

#### Assessment and Conclusion

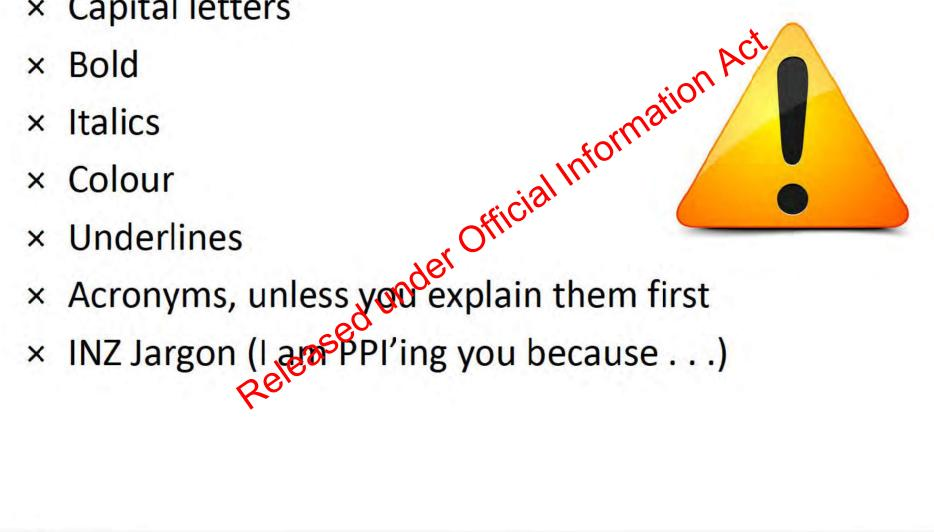
Your employment therefore does not appear to meet instruction WK3.5(a)(i) and may be declined.





## Write it – things to avoid

- × Capital letters





## Check it

WALC



- Tone
  - × does it sound like you are pre-determining a decision?
  - ✓ does it sound like you are neutral and open to their response?
- ✓ Have a second person proof read your PP
- Is the due date in line with SOPs or otherwise reasonable?
- ✓ Have you attached the relevant instructions as an appendix?
  - ✓ Make sure you also included the effective dates of the instructions
- Have you included your signature and contact details?





## **PPI Writing wrap up**

#### How to write a good PPI:

- WALC: Well-written, Accurate, Logical, Complete

- SIAC: Statement, Instruction, Assessment, Conclusion
- Plan It, Write It, Check It

Released under Official Information

Released under Official Information



