'ou are here: 2021 Resident Visa > Decide > Declining secondary applicant (partner) included in a residence application

Declining secondary applicant (partner) included in a residence application

When to use

When a secondary applicant (partner) fails to meet the partnership criteria and is not eligible for a deferred decision, however the principal applicant meets he requirements for the granting of the visa independently.

Note: Do not use this SOP if any of the applicants (including the partner) do not meet other requirements such as health or character. In this scenario the whole application will normally be declined, in accordance with Immigration Instructions.

Role

Immigration Officer

Pre-requisites

• The response to a PPI letter has been assessed, and all requirements are met except for the requirement for the principal applicant and partner to be living together in a partnership that is genuine and stable.

Steps

1. Complete final assessment

Has the application been submitted through ADEPT?

If	Then
Yes	Follow the process described in the ADEPT User Guide at 4.9 18 to record that the requirement for a couple to be living together in a genuine and stable requirement has not been met (R2.1.15.a.i) and remove (deactivate) the secondary applicant partner from the application. The application can then be finalised in ADEPT to approve the principal applicant independently. Edit the approval letter to advise that the partner's residence application has been declined. Go to Step 2 below.
No	Finalise the assessment template and save the updated case summary to AMS. This should include: Summary of partnership concerns put to client for comment Summary of client's response Weighing and balancing of all factors; and an explanation as to why the client's response does not alleviate the initial concerns. Go to Step 2 below.

2. Create application decision letter

- · Select the relevant template via AMS TLS (approval or approval in principal letter).
- Write the decision outcome letter following the template prompts and save as a DRAFT.

Notes:

The outcome letter will include an approval or 'approval in principal' in relation to the decision on principal applicant and any dependent children (if applicable), and will advise of the decline decision in relation to the secondary applicant partner.

If the secondary applicant partner holds a 2021 Interim visa, the letter should advise that the expiry date of the interim visa is 2 months after the 2021 RV decision date.

3. Forward application for quality control check

Change AMS location to "Quality Control" and forward the application and the draft outcome letter for a quality control check.

If	Then
Rework is required	Complete rework as instructed by the quality checker

No rework is	Go to Step 4 below.
required	

4. Finalise the outcome letter

. Make any changes to the outcome letter if required (following the Quality Check) and save the letter as final in the AMS template letter system (TLS).

5. Remove the partner from the application in AMS

- · Remove the partner from the application in AMS.
- · Add a note to the original resident visa application to explain why they have been removed using the following template:

Template: The SA partner included in this application ([AMS client number], [full name of SA], [date of birth of SA]) has been removed from the application record in AMS and a new replacement application will be created as a manual workaround to record the decline decision for this secondary applicant.

6. Finalise the original resident visa application in the usual way

7. Create a new application in AMS for the secondary applicant (partner) only

- Create a new resident visa application for partner in AMS which is the same type as the original application, completing lodgement requirements as appropriate (including waiving the fees, as the fees are already included on the original resident visa application).
- Ensure the lodgement date is the same as the original resident visa application.
- Link this application in AMS with the original resident visa application.
- Add the principal applicant as a supporting partner in the contacts tab. Add an application note to explain why the application has been created using the following template:

Template: This application has been created for the SA partner ([full name of SA], [date of birth of SA]) who is included in application [enter original resident visa application number] ([AMS client number], as a manual workaround to record the decline decision for this secondary applicant.

8. Complete the determination for the new resident visa application

- In AMS complete the Determination tab as appropriate (including partnership requirements not met).
- · Click the 'Decide' button.

If	Then
The secondary applicant (partner) is holding a 2021 Interim visa	Update the 2021 Interim visa expiry date if required in accordance with the SOP: Update 2021 Interim visa expiry (RV2021) .

9. Finalise the original resident visa application in the usual way



'ou are here: 2021 Resident Visa > Interim Visa > Update 2021 Interim visa expiry (RV2021)

Update 2021 Interim visa expiry (RV2021)

When to use

After withdrawing or declining a 2021 Resident Visa application and the client holds a 2021 interim visa.

Role

• Immigration Officer

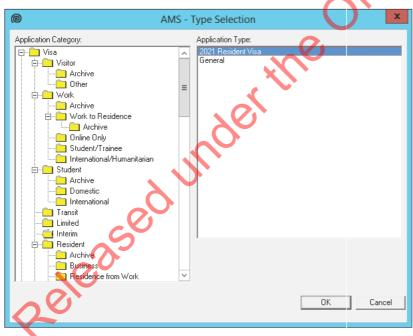
Pre-requisites

- . The client has a 2021 Resident Visa application that has been declined or withdrawn
- Zrim visa • The client holds a 2021 Interim Visa that is still within 12 months from when it started (if 12 months have passed, their interim visa has expired and the client is unlawful if they are still in New Zealand)

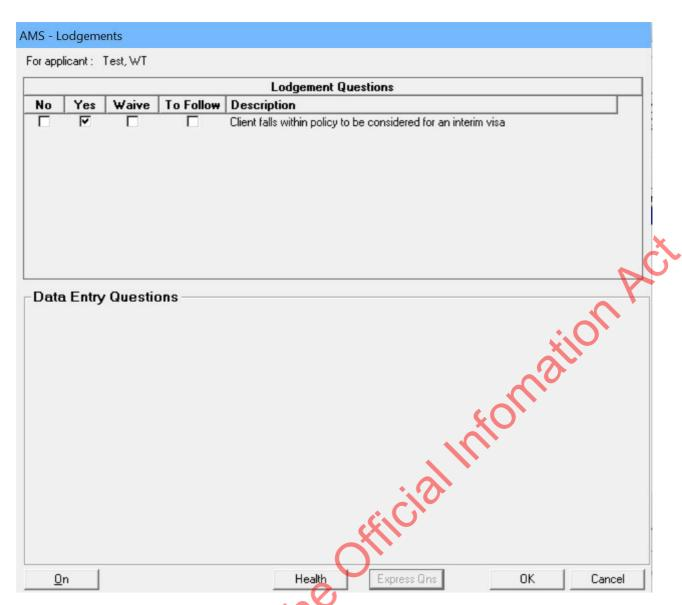
Action	Timeframe
Update the expiry date for the 2021 interim visa	 Same day as the decline or withdraw decision. This is the day that the client is informed of the decision (i.e. emailed the decision letter and not the day the 2021 RV application is finalised in AMS).

Steps

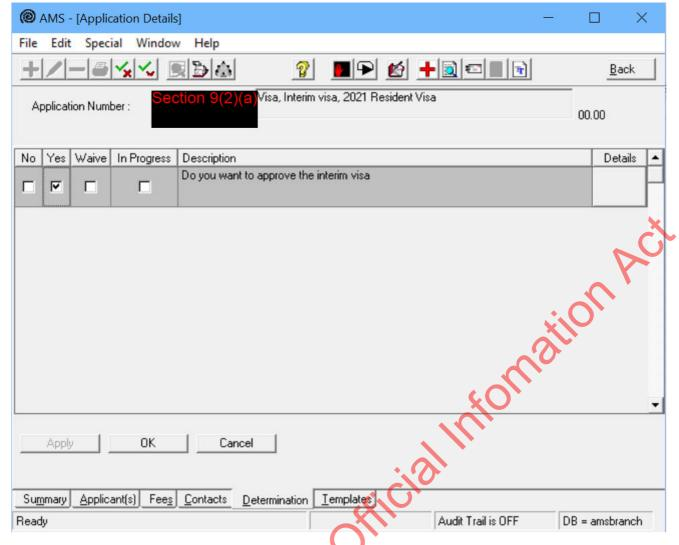
1. Create a new 2021 interim visa



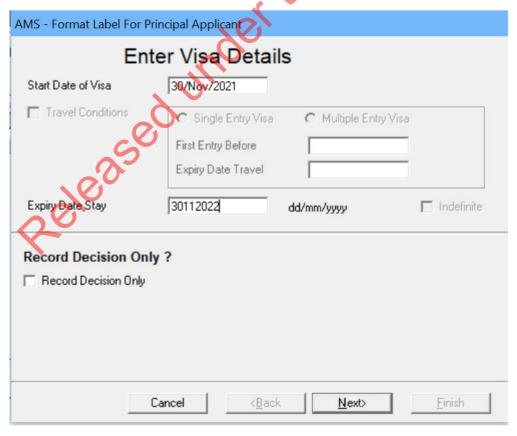
2. Process lodgements

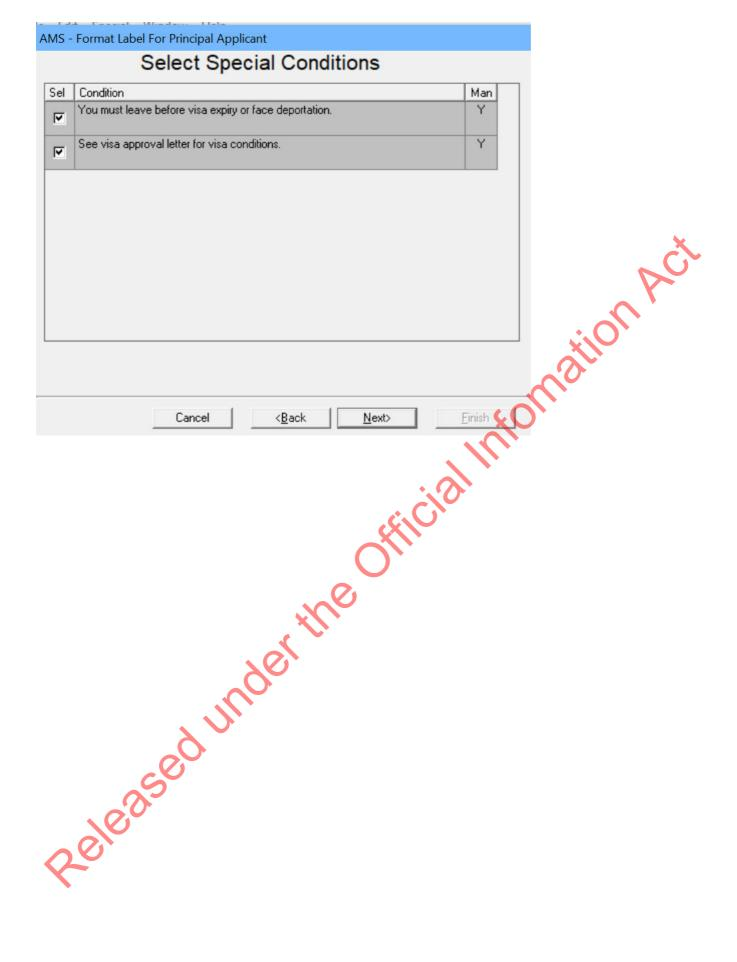


- Released under 3. Add an application note stating that the 2021 interim visa is being raised to update the expiry date following a decline or withdraw decision on the client's 2021
- 4. Complete Determination tab

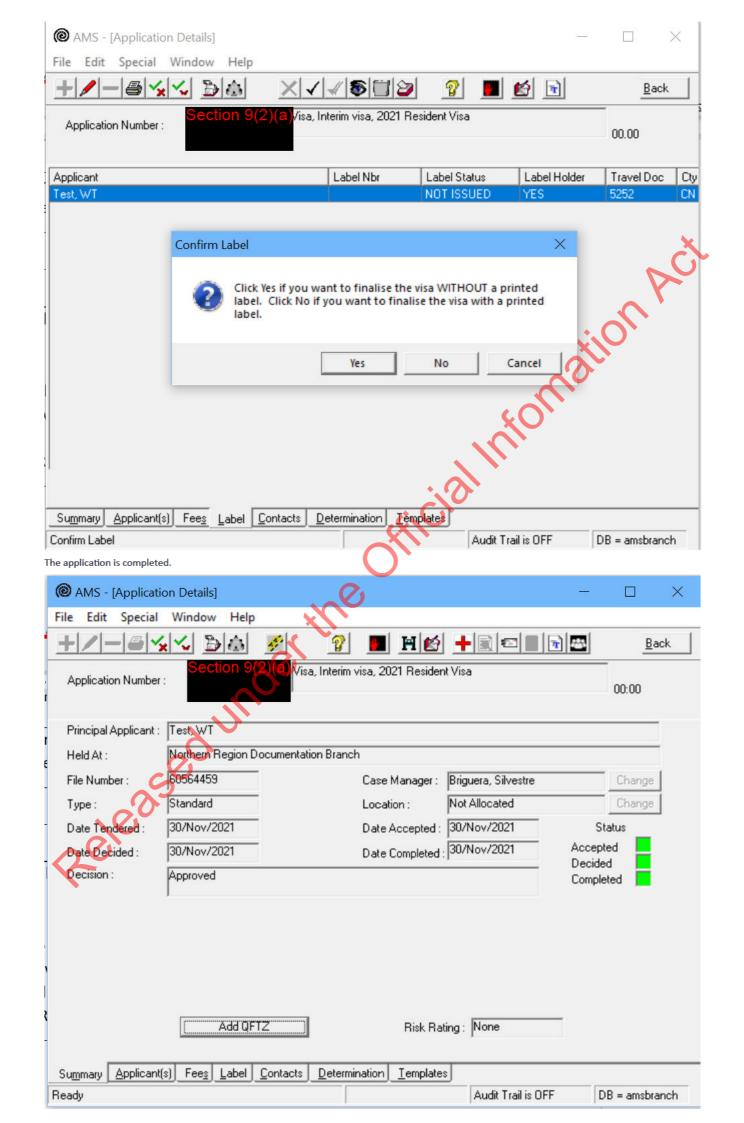


- 5. Check AMS notes for the date the decision of the 2021 Resident Visa application was emailed to the client
- 6. Decide application
 - a. Enter the Start Date of Visa as today
 - b. Enter the Expiry Date Stay to be 2 months after the date the decision of the 2021 Resident Visa application was emailed to the client





AMS - View Label details				
_ Label Details				
Label Number :				
Type of Application:	Interim visa Visa			
Place of Issue :		Client Number :	60564459	
Start Date :	30/Nov/2021			
First Entry Before :	N/A	Expiry Date Travel:	N/A	
Number of Entries :	N/A	Visa Expiry:	30/Nov/2022	
Label Holder Details				
Name :	Test, WT			
Travel Document Nbr :		Date of Birth:	01/Jan/1999	
Sex:	Male	Citizenship :	China	
Label Endorsee Details				
Endorsee Name		Sex	Date Of Birth	
			KON	
You must leave before vis	sa expiry or face deportation. Se		cial	
La la caracteria		ack Next	<u>Finish</u>	
AMS - View Label details				
Label Details		~~		
Label Number:	X			
Type of Application:	Interim visa Visa			
Place of Issue:		Client Number :	60564459	
Start Date :	30/Nov/2021			
First Entry Before :	N/A	Expiry Date Travel:	N/A	
Number of Entries:	NXA	Visa Expiry:	30/Nov/2022	
Label Holder Details	20			
Name :	Test, WT			
Travel Document Nbr :		Date of Birth:	01/Jan/1999	
Sex:	Male	Citizenship:	China	
	J. 1313		Jan	
Label Endorsee Details - Endorsee Name		Sex	Date Of Birth	
Englise Halle		1000	Date of Blittl	
You must leave before vis	sa expiry or face deportation. Se	e visa approval letter	for visa conditions.	
		1,1	NO CONTRACTOR	
1		400		
	Cancel <b< td=""><td>ack Next</td><td>> <u>Finish</u></td><td></td></b<>	ack Next	> <u>Finish</u>	



Released under the Official Information Act